

GSR Market Update - July 27, 2021

	Crypto Leaderboard										
Rank	Name	Ticker	Price	1h	24h	7d	24h Vol \$m	MC \$m	1-Year Chart		
1	Bitcoin	BTC	\$38,124	1%	-1%	23%	43,102	715,942			
2	Ethereum	ETH	\$2,278.84	1%	-3%	25%	31,309	266,681			
3	Tether	USDT	\$1.01	0%	1%	0%	73,559	62,416	Jan		
4	Binance	BNB	\$315.70	2%	-1%	12%	1,270	48,897			
5	Cardano	ADA	\$1.30	1%	-4%	15%	2,237	41,595			
6	XRP	XRP	\$0.64	0%	-3%	15%	2,972	29,717	M		
7	USD	USDC	\$1.01	0%	1%	0%	3,813	27,474	Mar		
8	Dogecoin	DOGE	\$0.21	1%	-9%	19%	3,054	26,827			
9	Polkadot	DOT	\$14.27	2%	-4%	24%	1,095	14,481	- maraha		
10	Binance	BUSD	\$1.01	0%	1%	1%	6,430	12,245	plan		

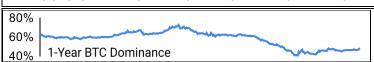
Top & Bottom Performers - Top 100 Tokens

24h	24h			30 Days		90 🛭	ays	365	Days
AXS	24%	AXS	188%	AXS	1,207%	HEX	688%	AAVE	129,373%
OKB	10%	OKB	68%	FLOW	121%	AXS	354%	DREP	81,253%
CHSB	9%	TEL	69%	OKB	72%	SHIB	328%	AXS	38,670%
FLOW	5%	AMP	68%	HEX	69%	TEL	184%	TEL	10,769%
DOGE	-9%	SHIB	3%	TFUEL	-22%	FIL	-67%	MDX	-72%
ICP	-9%	SAFEMOON	2%	MDX	-26%	PRIV	-69%	XYM	-83%
SUSHI	-10%	MDX	-11%	CELO	-28%	RUNE	-71%	CRV	-88%
XSUSHI	-10%	LEO	-10%	RUNE	-33%	ICP	-91%	ICP	-91%

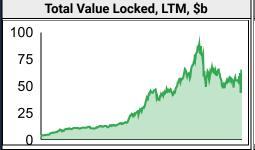
Category Performance

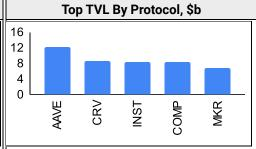
Category	1d	7d	30d	90d	365d	Ecosyste
Gaming	10%	100%	429%	84%	13669%	Polygor
NFTs	5%	60%	202%	8%	6505%	Polkado
IoT	8%	40%	5%	-62%	246%	xDAI
Dist. Computing	3%	32%	1%	-64%	755%	Solana
Smart Contract	3%	28%	5%	-40%	384%	BSC
DEX / B&L	3%	27%	9%	-53%	428%	Cosmos
Defi	3%	27%	17%	-48%	535%	Terra
DAOs	2%	25%	22%	-46%	247%	Avalanch
CEXs	3%	24%	23%	-23%	526%	80%
Privacy	2%	24%	2%	-52%	285%	60%
Meme	1%	15%	-20%	146%	6705%	40% 1-Yea

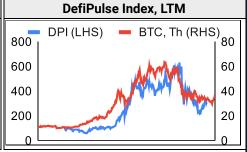
Ecosystem	1d	7d	30d	90d	365d
Polygon	3%	30%	22%	-52%	476%
Polkadot	4%	28%	3%	-43%	4784%
xDAI	2%	27%	21%	-53%	342%
Solana	3%	27%	5%	-48%	656%
BSC	3%	27%	9%	-51%	452%
Cosmos	3%	26%	14%	-36%	312%
Terra	2%	21%	3%	-61%	731%
Avalanche	2%	12%	4%	-29%	7%



Defi



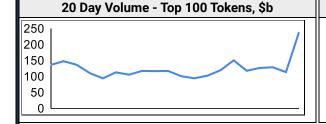






GSR Market Update - July 27, 2021

Trading Volume



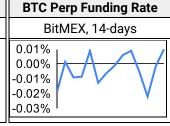
Top Volur	ne, 1d, \$m	Top Volume	, %20d Avg
USDT	92,450	AMP	676%
BTC	51,022	BTT	465%
ETH	29,614	HBTC	408%
BUSD	8,164	ZIL	375%
DOGE	4,863	BTG	282%

Low Volume	, %20d Avg
STX	51%
HEX	56%
DCR	61%
FLOW	73%
XYM	91%

Derivatives

Aggregate Derivatives Volumes, \$b									
	1d 7d 30d O/I								
Spot	73	359	1,470	n/a					
Perpetuals	119	549	2,290	14					
Futures	12	43	216	4					
Options	1	3	13	8					

Top Exchanges, \$b and bps										
Exchange	1d Vol	I/O	Mkr	Tkr						
Binance	90,777	11,402	2.0	4.0						
OKEx	20,849	2,569	2.0	5.0						
Bybit	15,310	2,293	-2.5	7.5						
Huobi Global	14,590	1,335	2.0	4.0						



Crypto News

Bitcoin Takes a Breather as Stocks Drop, Inflation-Adjusted Bond Yields Hit Record Low - CoinDesk - CoinDesk

Bitcoin hits \$40K after a 6-week absence, but on-chain activity is 'somewhat bearish' - Cointelegraph

Amazon denies rumored plans for Bitcoin support

Tesla records \$23 million in bitcoin-related impairments after cryptocurrency's second-quarter plunge - CNBC

Institutions continue offloading BTC exposure despite price rebound - Cointelegraph

Dollar will 'not lose reserve currency status in my lifetime' but Bitcoin, cryptos, are a 'real threat' - Steve Moore - Kitco NEWS

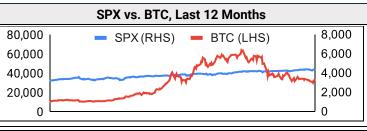
IMF issues veiled warning against El Salvador's Bitcoin law - Cointelegraph

Cryptocurrency exchanges Huobi, OKCoin dissolve Beijing subsidiaries amid crackdown - South China Morning Post

Goldman Sachs files with SEC to create a 'DeFi and Blockchain Equity ETF'

Traditional Finance

	Global Equity Markets									
	SPX	N100	FTSE	DAX	NIKKEI	HSI				
1D	0%	0%	0%	0%	0%	-4%				
7D	2%	3%	2%	3%	2%	-5%				
90D	6%	3%	0%	-2%	-3%	-9%				
365D	37%	29%	15%	18%	23%	6%				



		10-Ye	ar Treas	ury Yields	3		Commodities & FX					
	US	Brazil	UK	Ger	Japan	HK		WTI	Gas	Gold	EUR/USD	USD/JPY
Last	1.26%	9.23%	0.56%	-0.43%	0.01%	0.88%	Last	72	4.1	1,799	1.18	110.1
1d Chg	-0.015	-0.037	-0.013	-0.0175	-0.009	-0.05	1d % Chg	+0.04%	-0.73%	-0.02%	+0.06%	-0.19%

Sources: CoinGecko, CoinMarketCap, Santiment, DefiPulse, TradingView, WorldCoinIndex.com, Investing.com, Yahoo Finance, Google News, Google Finance

Disclaimers: "This material is a product of the GSR Sales and Trading Department. It is not a product of a Research Department, not a research report, and not subject to all of the independence and disclosure standards applicable to research reports prepared pursuant to FINRA or CFTC research rules. This material is not independent of the Firm's proprietary interests, which may conflict with your interests. The Firm trades instruments discussed in this material for its own account. The author may have consulted with the Firm's traders and other personnel, who may have already traded based on the views expressed in this material, may trade contrary to the views expressed in this material, and may have positions in other instruments discussed herein. This material is intended only for institutional investors. Solely for purposes of the CFTC's rules and to the extent this material discusses derivatives, this material is a solicitation for entering into a derivatives transaction and should not be considered to be a derivatives research report.

This material is provided solely for informational purposes, is intended for your use only and does not constitute an offer or commitment, a solicitation of an offer or comment (except as noted for CFTC purposes), or any advice or recommendation, to enter into or conclude any transaction (whether on the indicative terms shown or otherwise), or to provide investment services in any state or country where such an offer or solicitation or provision would be illegal

Information is based on sources considered to be reliable, but not guaranteed to be accurate or complete. Any opinions or estimates expressed herein reflect a judgment made as of the date of publication, and are subject to change without notice. Trading and investing in digital assets involves significant risks including price volatility and illiquidity and may not be suitable for all investors. GSR will not be liable whatsoever for any direct or consequential loss arising from the use of this Information. Copyright of this Information belongs to GSR. Neither this Information nor any copy thereof may be taken or rented or redistributed, directly or indirectly, without prior written permission of GSR. Not a solicitation to U.S. Entities or individuals for securities in any form. If you are such an entity, you must close this page."