SR Market Update − December 29, 2021

				Cryp	to Leade	rboard			
Rank	Name	Ticker	Price	1h	24h	7d	24h Vol \$m	MC \$m	1-Year Chart
1	Bitcoin	BTC	\$47,572	1%	-3%	-3%	27,498	900,901	~~~~~~~~~~~~~~~~~~~~~~~~~~~~~~~~~~~~~~
2	Ethereum	ETH	\$3,775	1%	-4%	-7%	16,978	448,907	
3	Binance	BNB	\$530	0%	-4%	0%	2,159	89,054	
4	Tether	USDT	\$1.01	1%	1%	1%	60,044	79,076	MMM
5	Solana	SOL	\$175	1%	-7%	-3%	2,320	54,036	
6	Cardano	ADA	\$1.37	0%	-9%	7%	1,577	43,841	
7	USD//Coin	USDC	\$1.01	1%	1%	1%	3,102	42,603	J
8	Ripple	XRP	\$0.84	0%	-6%	-12%	2,782	39,736	
9	Terra	LUNA	\$84.96	0%	-5%	-3%	2,850	30,744	
10	Polkadot	DOT	\$27.93	0%	-5%	11%	1,603	29,857	~~~~

Top & Bottom Performers - Top 100 Tokens

24h		7 Days		30 Days		90 Days		365 Days	
ROSE	7%	SUSHI	60%	NEAR	68%	SHIB	373%	KICK	194,864%
LEO	6%	NEAR	53%	LUNA	61%	MANA	372%	DREP	50,607%
CVX	4%	FTM	48%	HEX	58%	CRO	251%	SHIB	37,880%
HNT	3%	ROSE	46%	MATIC	34%	HNT	124%	AXS	17,107%
STX	-10%	XRP	-12%	ZEC	-41%	FLOW	-46%	CCXX	-53%
XRD	-11%	AVAX	-15%	ICP	-42%	ICP	-47%	KLAY	-56%
AAVE	-12%	LRC	-15%	QTUM	-43%	BCHA	-49%	CTC	-67%
SPELL	-15%	ОНМ	-23%	SAFEMOON	-58%	CCXX	-59%	ICP	-95%

					Jalegory P	errormance					
Category	1d	7d	30d	90d	365d	Ecosystem	1d	7d	30d	90d	365d
DAOs	-2%	6%	-17%	-6%	222%	xDAI	-1%	2%	-15%	-18%	305%
DEX / B&L	-1%	5%	-15%	-2%	545%	Polygon	-2%	1%	-22%	39%	1,397%
IoT	-1%	3%	-19%	-3%	240%	Cosmos	-2%	0%	-13%	-13%	304%
NFTs	-3%	2%	-24%	70%	3,462%	Polkadot	-2%	-1%	-30%	-28%	1,006%
Defi	-2%	2%	-13%	3%	1,139%	BSC	-2%	-1%	-30%	19%	1,332%
Gaming	-3%	-1%	-29%	169%	7,679%	Terra	-2%	-4%	15%	22%	382%
Smart Contract	-2%	-1%	-17%	2%	2,287%	Avalanche	-1%	-5%	-6%	38%	4,318%
CEXs	-2%	-2%	-8%	70%	922%	Solana	-3%	-7%	-31%	28%	1,749%
Meme	-2%	-2%	-23%	178%	20,797%	80%		1	Va a a DTC) Di	
Dist. Computing	0%	-3%	-29%	4%	889%	60%		1	-Year BTC	Dominar	ice
Privacy	-2%	-3%	-32%	-12%	120%	40%		m-			

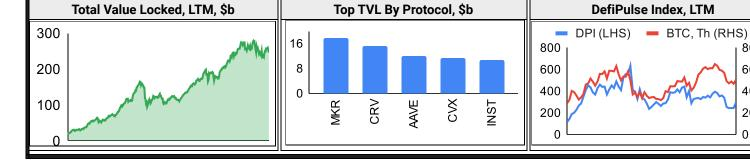
Defi

80

60

40

20





Trading Volume

Aggregate Volumes by Product, \$b				Top Derivatives Exchanges, \$m and bps				Top Spot Exchanges, \$m				
	1d	7d	30d	O/I	Exchange	1d Vol	O/I	Mkr	Tkr	Exchange	Score	1d Vol
Spot	65	363	2,000	n/a	Binance	60,888	17,843	2.0	4.0	Binance	9.9	19,634
Perpetuals	117	708	3,220	31	OKEx	18,674	3,417	2.0	5.0	Coinbase	8.6	4,732
Futures	5	29	195	5	CoinTiger	12,796	7,789	0.0	0.0	FTX	8.3	2,316
Options	2	7	34	18	FTX	7,502	5,731	2.0	7.0	Kraken	8.0	1,174

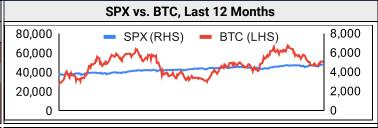
	20 Day Volume - Top 100 Tokens, \$b							
500	1							
400	\land							
300	/\							
200								
100								
0								

Top Volume	, 1d, \$m	Top Volume,	%20d Avg
USDT	68,571	MIOTA	343%
BTC	30,936	CTC	286%
ETH	16,314	ZIL	271%
BCH	5,357	SUSHI	243%
BUSD	4,875	UNI	212%

Low Volume,	%20d Avg
DREP	
PRIV	18%
XEM	21%
SAFEMOON	38%
DCR	43%

Traditional Finance

	Global Equity Markets								
	SPX	N100	FTSE	DAX	NIKKEI	HSI			
1D	0%	0%	1%	-1%	-1%	-1%			
7D	2%	1%	1%	2%	0%	1%			
90D	11%	7%	5%	2%	0%	-5%			
365D	28%	22%	13%	3%	5%	-12%			



	10-Year Treasury Yields							
	US	Brazil	UK	Ger	Japan	HK		
Last	1.52%	10.26%	0.98%	-0.21%	0.06%	1.37%		
1d Chg	+0.036	0	+0.0605	+0.0305	-0.001	-0.024		

Commodities & FX							
	WTI	Gas	Gold	EUR/USD	USD/JPY		
Last	76	4.0	1,791	1.13	115.0		
1d % Chg	-0.36%	+3.42%	-1.09%	+0.09%	+0.14%		

Crypto News

First Mover Asia: Bitcoin Slumps to Below \$48K Ahead of \$6B Options Expiry - CoinDesk

DeFi sector tokens offer shelter as Bitcoin falls below \$48.5K - Cointelegraph

Analysts warn that possible downside wick could push BTC price as low as \$44K - Cointelegraph

A new intro to Bitcoin: The 9-minute read that could change your life - Cointelegraph

Marathon Digital to buy additional 78K bitcoin miners - Seeking Alpha

Crypto mining reportedly rises in Thailand due to Chinese crypto ban - Cointelegraph

Bitcoin wallet addresses created in November inched toward 1 million - Cointelegraph

'Net neutral' — Rising Bitcoin exchange balances could be due to Huobi Chinese user block - Cointelegraph

New ProShares Metaverse ETF to track Apple, Meta, Nvidia - Cointelegraph

Bitcoin dominance falls under 40% - Cointelegraph

ASIC reveals how it infiltrated crypto 'pump and dump' Telegram groups - Cointelegraph

Korean government tells Apple and Google stores to take down P2E games - Cointelegraph

FTX exchange floats \$1M prize for banks to accept stablecoins - Cointelegraph

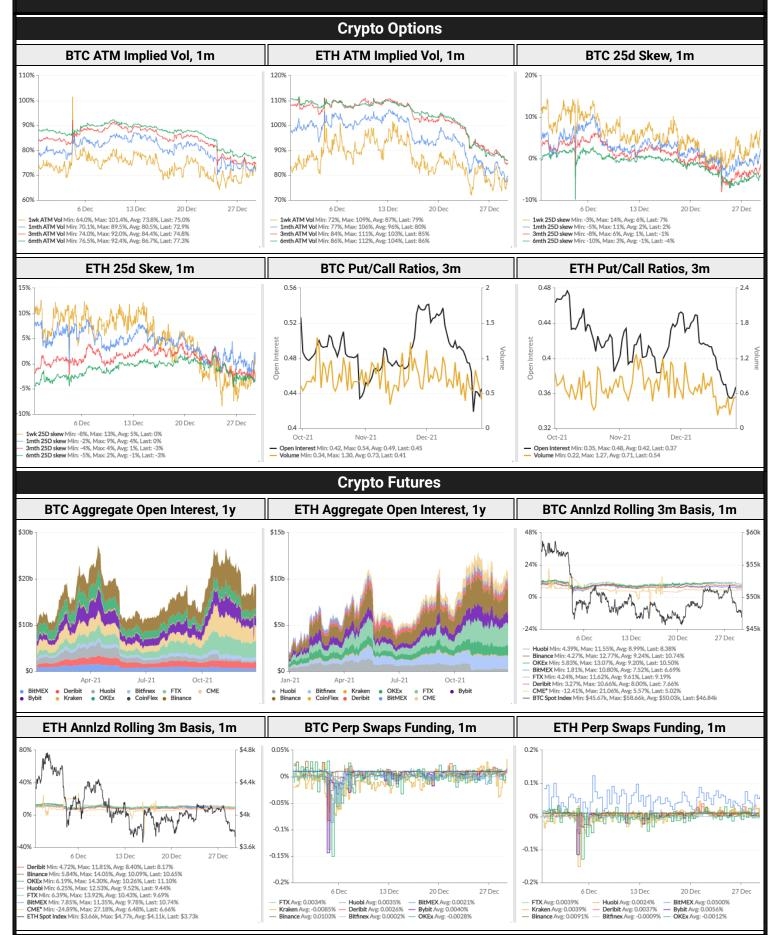
Breaking: Indian security regulator warns mutual funds against investing in crypto - Coingape

Bitcoin wallet addresses created in November inched toward 1 million - Cointelegraph

Fantom Surges as Investors Seach for Next Layer 1 Bet - CoinDesk

India's Central Bank Recommends Basic Version of CBDC - CoinDesk

黨GSR Market Update - December 29, 2021





About GSR

GSR is a global leader in digital asset trading, market making, OTC derivatives, and investments. We operate in a culture of excellence and leverage our first-rate reputation, deep relationships and proprietary trading technology to move swiftly and capitalize on market opportunities.

GSR's experienced team brings together decades of institutional trading expertise, while our industry-leading proprietary technology stack anchors everything we do.

Our main service areas are: market making; proprietary and algorithmic trading; client execution; structured products; risk management solutions; and portfolio investments.

For more information or if we can help with anything, please see gsr.io or contact us at gsr@gsr.io.

Required Disclosures

This material is a product of the GSR Sales and Trading Department. It is not a product of a Research Department, not a research report, and not subject to all of the independence and disclosure standards applicable to research reports prepared pursuant to FINRA or CFTC research rules. This material is not independent of the Firm's proprietary interests, which may conflict with your interests. The Firm trades instruments discussed in this material for its own account. The author may have consulted with the Firm's traders and other personnel, who may have already traded based on the views expressed in this material, may trade contrary to the views expressed in this material, and may have positions in other instruments discussed herein. This material is intended only for institutional investors. Solely for purposes of the CFTC's rules and to the extent this material discusses derivatives, this material is a solicitation for entering into a derivatives transaction and should not be considered to be a derivatives research report.

This material is provided solely for informational purposes, is intended for your use only and does not constitute an offer or commitment, a solicitation of an offer or comment (except as noted for CFTC purposes), or any advice or recommendation, to enter into or conclude any transaction (whether on the indicative terms shown or otherwise), or to provide investment services in any state or country where such an offer or solicitation or provision would be illegal.

Information is based on sources considered to be reliable, but not guaranteed to be accurate or complete. Any opinions or estimates expressed herein reflect a judgment made as of the date of publication, and are subject to change without notice. Trading and investing in digital assets involves significant risks including price volatility and illiquidity and may not be suitable for all investors. GSR will not be liable whatsoever for any direct or consequential loss arising from the use of this Information. Copyright of this Information belongs to GSR. Neither this Information nor any copy thereof may be taken or rented or redistributed, directly or indirectly, without prior written permission of GSR. Not a solicitation to U.S. Entities or individuals for securities in any form. If you are such an entity, you must close this page.

		Sources		
CoinGecko CoinMarketCap	Santiment Skew	DefiPulse TradingView DefiLlama	WoldCoinIndex.com Investing.com	Yahoo Google