# 端GSR Market Update - January 12, 2022

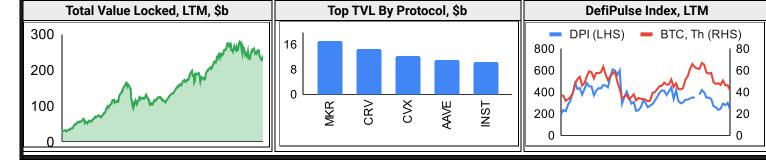
				Cryp	oto Leade	rboard			
Rank	Name	Ticker	Price	1h	24h	7d	24h Vol \$m	MC \$m	1-Year Chart
1	Bitcoin	BTC	\$43,880	0%	5%	-5%	23,993	832,142	~~~~~~~~~~~~~~~~~~~~~~~~~~~~~~~~~~~~~~
2	Ethereum	ETH	\$3,380	0%	8%	-11%	21,220	402,675	
3	Binance	BNB	\$483	0%	7%	-5%	2,406	81,431	
4	Tether	USDT	\$1.00	0%	0%	0%	55,219	78,615	MM
5	Solana	SOL	\$147	0%	8%	-12%	1,838	46,040	
6	USD//Coin	USDC	\$1.00	0%	0%	0%	3,271	44,377	~~~~~~~~~~~~~~~~~~~~~~~~~~~~~~~~~~~~~~
7	Cardano	ADA	\$1.27	0%	10%	-3%	1,203	41,015	
8	Ripple	XRP	\$0.80	0%	8%	-3%	2,587	38,033	
9	Polkadot	DOT	\$27.24	0%	11%	-6%	1,409	29,370	~~~~~
10	Terra	LUNA	\$79.05	-1%	12%	-7%	2,407	28,320	

### **Top & Bottom Performers - Top 100 Tokens**

24h	•		· · · · · · · · · · · · · · · · · · ·		90 D	ays	365 Days		
FXS	25%	OSMO	15%	PRIV	103%	MANA	296%	KICK	174,435%
FTM	25%	ROSE	14%	ONE	97%	CRO	162%	DREP	51,901%
OMI	19%	FXS	13%	NEAR	97%	NEAR	124%	SHIB	35,316%
KDA	18%	LINK	13%	ATOM	93%	LUNA	113%	AXS	17,219%
USDC	0%	CEL	-20%	CEL	-16%	TEL	-54%	KLAY	-51%
CDAI	-1%	LRC	-22%	AXS	-16%	WAVES	-55%	SNX	-64%
CUSDC	-1%	SPELL	-26%	HOT	-17%	FIL	-57%	CTC	-70%
DASH	-2%	ОНМ	-36%	TRX	-20%	FLOW	-58%	ICP	-93%

					Jalegoly P	errormance					
Category	1d	7d	30d	90d	365d	Ecosystem	1d	7d	30d	90d	365d
Meme	10%	3%	0%	-7%	18,606%	BSC	5%	0%	-1%	-41%	266%
CEXs	4%	2%	3%	50%	727%	Avalanche	4%	-1%	11%	13%	1,114%
Gaming	6%	1%	-4%	102%	7,105%	Polygon	4%	-2%	10%	-31%	254%
NFTs	5%	1%	3%	28%	3,279%	Solana	4%	-3%	3%	-32%	456%
Privacy	4%	1%	1%	-24%	41%	Cosmos	6%	-4%	24%	8%	1,109%
Smart Contract	5%	-1%	18%	-12%	1,742%	Polkadot	5%	-4%	4%	0%	310%
IoT	5%	-2%	4%	-28%	169%	xDAI	3%	-6%	17%	23%	3,498%
Dist. Computing	4%	-3%	5%	-15%	666%	Terra	5%	-9%	7%	35%	572%
Defi	4%	-5%	19%	-10%	913%	80%			V DT/	2 D	
DEX / B&L	5%	-6%	15%	-18%	448%	60%		1	-year BTC	C Dominar	ice
DAOs	4%	-6%	14%	-22%	106%	40%	~~	~~~			

### Defi

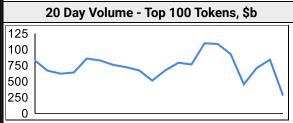




## 鶯GSR Market Update - January 12, 2022

#### **Trading Volume**

Aggregate Volumes by Product, \$b				Top Deriva	atives Excha	anges, \$r	n and b	ps	Top Spot I	Exchan	ges, \$m
1d	7d	30d	O/I	Exchange	1d Vol	O/I	Mkr	Tkr	Exchange	Score	1d Vol
59	442	1,610	n/a	Binance	59,357	15,351	2.0	4.0	Binance	9.9	18,434
495	2,910	5,160	0	OKEx	17,988	2,948	2.0	5.0	Coinbase	8.5	3,854
3	26	126	4	CoinTiger	10,551	7,389	0.0	0.0	FTX	8.4	2,312
2	8	31	12	FTX	7,223	5,075	2.0	7.0	Kraken	8.1	1,284
	59	59 442 495 2,910	59 442 1,610 495 2,910 5,160 3 26 126	59 442 1,610 n/a 495 2,910 5,160 0 3 26 126 4	59 442 1,610 n/a Binance 495 2,910 5,160 0 OKEx 3 26 126 4 CoinTiger	59   442   1,610   n/a   Binance   59,357     495   2,910   5,160   0   OKEx   17,988     3   26   126   4   CoinTiger   10,551	59 442 1,610 n/a Binance 59,357 15,351   495 2,910 5,160 0 OKEx 17,988 2,948   3 26 126 4 CoinTiger 10,551 7,389	59   442   1,610   n/a   Binance   59,357   15,351   2.0     495   2,910   5,160   0   OKEx   17,988   2,948   2.0     3   26   126   4   CoinTiger   10,551   7,389   0.0	59 442 1,610 n/a Binance 59,357 15,351 2.0 4.0   495 2,910 5,160 0 OKEx 17,988 2,948 2.0 5.0   3 26 126 4 CoinTiger 10,551 7,389 0.0 0.0	59     442     1,610     n/a     Binance     59,357     15,351     2.0     4.0     Binance       495     2,910     5,160     0     OKEx     17,988     2,948     2.0     5.0     Coinbase       3     26     126     4     CoinTiger     10,551     7,389     0.0     0.0     FTX	59 442 1,610 n/a Binance 59,357 15,351 2.0 4.0 Binance 9.9   495 2,910 5,160 0 OKEx 17,988 2,948 2.0 5.0 Coinbase 8.5   3 26 126 4 CoinTiger 10,551 7,389 0.0 0.0 FTX 8.4

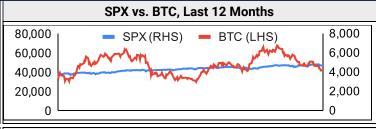


T \/ !	416	T \/ 1	0:00   4
IOP VOIL	ıme, 1d, \$m	Top Volume	, %20d Avg
BTC	8,048,926	DOGE	121%
ETH	4,800,027	BNB	109%
BCH	1,513,885	KLAY	98%
BUSD	1,408,696	RUNE	95%
BNB	1,397,032	NEAR	90%

J	Low Volume,	%20d Avg
	USDT	0.00%
	MKR	2%
	HBTC	7%
	SAFEMOON	10%
	CCXX	19%

#### **Traditional Finance**

		Glob	al Equity	Markets		
	SPX	N100	FTSE	DAX	NIKKEI	HSI
1D	0%	1%	1%	1%	2%	3%
7D	1%	-1%	1%	1%	1%	0%
90D	7%	5%	5%	1%	-1%	0%
1D 7D 90D 365D	25%	22%	12%	4%	1%	67%



		10-Ye	ar Treas	ury Yields	3	
	US	Brazil	UK	Ger	Japan	HK
Last	1.73%	11.20%	1.14%	-0.06%	0.13%	1.65%
1d Chg	-0.016	+0.000	-0.027	-0.0265	+0.004	-0.024

		Commod	dities & F	X	
	WTI	Gas	Gold	EUR/USD	USD/JPY
Last	83	4.6	1,822	1.14	115.0
1d % Chg	+1.	+8.47%	+0.20%	+0.44%	-0.25%

#### **Crypto News**

Bitcoin shoots to \$44,000 as US inflation hits 7.8% in December - Cointelegraph

Bitcoin funding rates stay negative as BTC price spikes to \$43.5K - Cointelegraph

Powell Says Fed Will Release Crypto Report 'Within Weeks' - CoinDesk

Powell Says Private Coins Could Compete With Fed Digital Dollar - Bloomberg

Hong Kong Monetary Authority aims to oversee stablecoin reserves - Cointelegraph

Cash App integrates Bitcoin Lightning Network for faster BTC transfers - Cointelegraph

Owner of Russian bank Tinkoff acquires Swiss digital asset firm - Cointelegraph

Wiki contributors want to drop crypto donations over environmental concerns - Cointelegraph

Seba Bank raises \$119M in Series C funding - Cointelegraph

Mercado Bitcoin operator acquires Portuguese crypto exchange - Cointelegraph

Republic of Palau and Cryptic Labs launch digital residency program - Cointelegraph

Meta poaches staff from Microsoft and Apple for metaverse plans - Cointelegraph

One Day After Launch, OpenSea Competitor LooksRare Sells Over \$100M in NFTs - CoinDesk

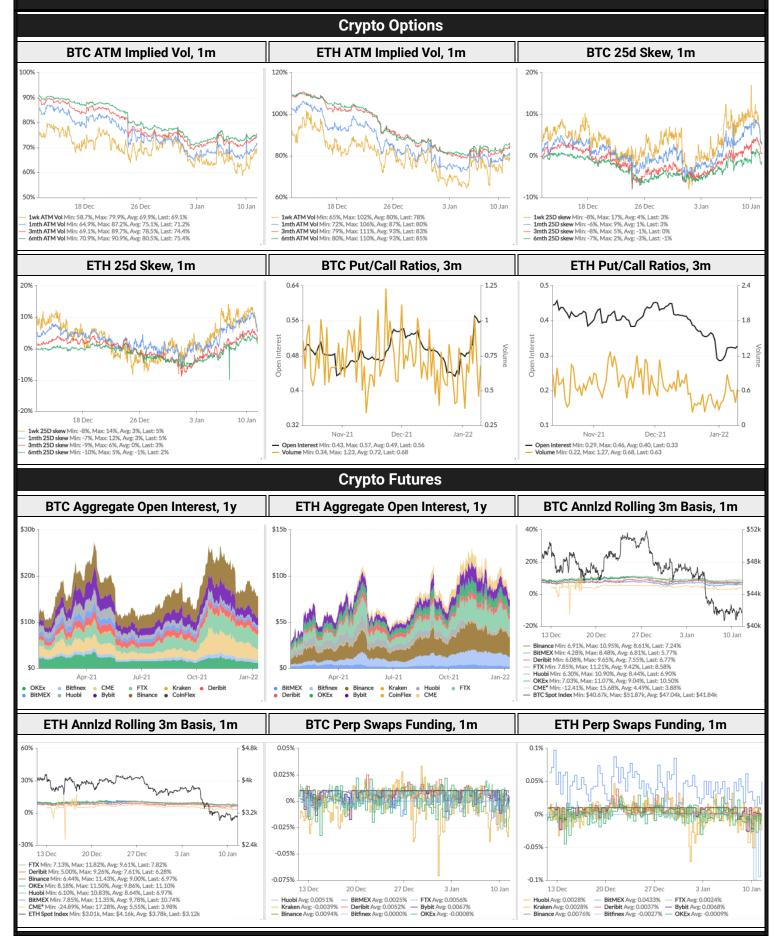
KlimaDAO increases carbon offset stash by 50% in two months - Cointelegraph

Animal Concerts partners with Korea's Klaytn: K-pop in the Metaverse? - Cointelegraph

Chia Network Launches Native Peer-to-Peer Trading Services for Wallet Holders - CoinDesk

Jack Dorsey announces Bitcoin Legal Defense Fund - Cointelegraph

# ₩GSR Market Update - January 12, 2022





## Market Update - January 12, 2022

#### **About GSR**

GSR is a global leader in digital asset trading, market making, OTC derivatives, and investments. We operate in a culture of excellence and leverage our first-rate reputation, deep relationships and proprietary trading technology to move swiftly and capitalize on market opportunities.

GSR's experienced team brings together decades of institutional trading expertise, while our industry-leading proprietary technology stack anchors everything we do.

Our main service areas are: market making; proprietary and algorithmic trading; client execution; structured products; risk management solutions; and portfolio investments.

For more information or if we can help with anything, please see gsr.io or contact us at gsr@gsr.io.

#### **Required Disclosures**

This material is a product of the GSR Sales and Trading Department. It is not a product of a Research Department, not a research report, and not subject to all of the independence and disclosure standards applicable to research reports prepared pursuant to FINRA or CFTC research rules. This material is not independent of the Firm's proprietary interests, which may conflict with your interests. The Firm trades instruments discussed in this material for its own account. The author may have consulted with the Firm's traders and other personnel, who may have already traded based on the views expressed in this material, may trade contrary to the views expressed in this material, and may have positions in other instruments discussed herein. This material is intended only for institutional investors. Solely for purposes of the CFTC's rules and to the extent this material discusses derivatives, this material is a solicitation for entering into a derivatives transaction and should not be considered to be a derivatives research report.

This material is provided solely for informational purposes, is intended for your use only and does not constitute an offer or commitment, a solicitation of an offer or comment (except as noted for CFTC purposes), or any advice or recommendation, to enter into or conclude any transaction (whether on the indicative terms shown or otherwise), or to provide investment services in any state or country where such an offer or solicitation or provision would be illegal.

Information is based on sources considered to be reliable, but not guaranteed to be accurate or complete. Any opinions or estimates expressed herein reflect a judgment made as of the date of publication, and are subject to change without notice. Trading and investing in digital assets involves significant risks including price volatility and illiquidity and may not be suitable for all investors. GSR will not be liable whatsoever for any direct or consequential loss arising from the use of this Information. Copyright of this Information belongs to GSR. Neither this Information nor any copy thereof may be taken or rented or redistributed, directly or indirectly, without prior written permission of GSR. Not a solicitation to U.S. Entities or individuals for securities in any form. If you are such an entity, you must close this page.

		Sources		
CoinGecko	Santiment	DefiPulse	WoldCoinIndex.com	Yahoo
CoinMarketCap	Skew	TradingView	Investing.com	Google
		DefiLlama		