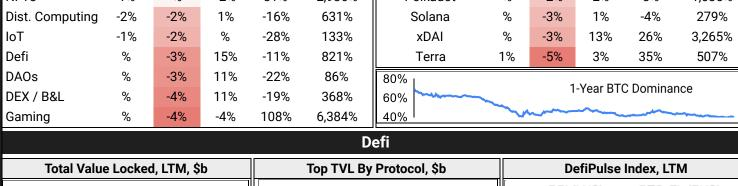
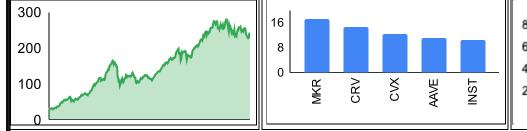
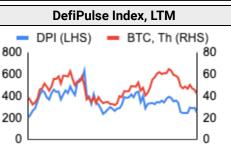
∭GSR Market Update - January 13, 2022

)					
					Crypto Le	eaderboard					
Rank Na	me	Ticker	Price	•	1h 24	lh 7d	24h Vol \$	m M	IC \$m	1-Yea	r Chart
1 Bit	coin	BTC	\$43,78	33	0% 0	% 0%	74,628	82	8,747	~~~~	~~~~
2 Etł	nereum	ETH	\$3,36	3	0% 1	% -6%	13,509	40	0,735	~~~~~~~~~~~~~~~~~~~~~~~~~~~~~~~~~~~~~~	\sim
3 Bir	nance	BNB	\$482	<u>)</u>	0% 1	% 1%	1,784	8	1,023	سر	\sim
4 Te ⁻	ther	USDT	\$1.00	כ	0% 0	% 0%	48,481	78	8,488	$\sim M \sim$	$\sim\sim\sim\sim\sim$
5 So	lana	SOL	\$154	Ļ	2% 7	% -1%	1,988	4	8,145		\sim
6 US	D//Coin	USDC	\$1.00	כ	0% -1	% 0%	3,016	44	4,876	~~~~~~~~~~~~~~~~~~~~~~~~~~~~~~~~~~~~~~	
7 Ca	rdano	ADA	\$1.29	Ð	0% 2	% 4%	1,450	4	1,322		\sim
8 Rip	ople	XRP	\$0.79	Э	0% 1	% 2%	2,317	3	37,632		~~~~~
9 Te	rra	LUNA	\$81.9	7	0% 5	% 4%	2,225	29	9,177		
10 Po	lkadot	DOT	\$26.9	7	0% 0	% 0%	1,077	28	8,936	\sim	<u></u>
			Тор	& Bott	om Perfor	mers - Top	100 Tokens	;			
2	4h		7 Days		30	Days	90 [Days		365	Days
ОНМ	12%	, R(OSE	33%	ONE	107%	MANA	304%	6	KICK	168,790%
ONE	11%	, C	DNE	26%	NEAR	96%	CRO	155%	6	DREP	48,789%
CVX	11%	N	EAR	18%	ATOM	86%	NEAR	133%	6	SHIB	35,152%
ROSE	9%		ASH	16%	YFI	69%	LUNA	121%		AXS	15,247%
WAVES			INT	-12%	CTC	-19%	TEL	-50%		KLAY	-50%
ALGO	-3%		RC	-13%	НОТ	-19%	WAVES	-52%		SNX	-65%
EGLD	-4%		IME	-14%	AXS	-20%	FLOW	-55%		CTC	-71%
FXS	-7%	0	НМ	-29%	TRX	-22%	FIL	-55%		ICP	-93%
				(Category F	Performanc	е				
Categor	y 1d	7d	30d	90d	365d	Ecosyste	em 1d	7d	30d	90d	365d
Meme	3%	5%	-8%	-1%	18,510%	BSC	2%	5%	1%	-40%	232%
Privacy	1%	3%	%	-25%	32%	Polygo	n 2%	1%	11%	13%	1,017%
CEXs	%	3%	%	47%	695%	Avalanc	he -1%	%	4%	-32%	219%
Smart Cont	ract %	1%	15%	-10%	1,652%	Cosmo	s 1%	-2%	21%	-33%	466%
NFTs	1%	%	-2%	31%	2,936%	Polkado	ot %	-2%	2%	8%	1,035%
Dist. Comp	uting -2%	-2%	1%	-16%	631%	Solana	a %	-3%	1%	-4%	279%







SR Market Update – January 13, 2022

						Trading	Volume						
							y Volume			has	Ten Oral	Eval-	
	Aggregat	e volum 1d	es by Pro	30d	0/I	Exchange	ivatives Excha 1d Vol	anges, \$ O/I	m and Mkr	ops Tkr	Top Spot Exchange	Score	
Spot		53	443	1,620	n/a	Binance	47,863	15,211	2.0		Binance	9.9	16,182
Perpetua	als	388	3,080	5,490	0	OKEx	13,961	2,965	2.0	5.0	Coinbase	8.6	3,258
Futures		2	26	124	4	CoinTiger	8,430	7,343	0.0		FTX	8.4	1,933
Options		1	9	32	12	Bybit	5,284	3,247	-2.5		Kraken	8.1	1,151
2	0 Day Vo	lume - T	op 100 T	okens, \$b)	Top Volu	me, 1d, \$m	Top Vo	lume, S	%20d Avg	Low Vo	lume, '	%20d Avg
1			•			USDT	17,319,636	ON		117%	CCX>	<	0.71%
			\square			BTC	15,083,273	DOG	θE	97%	MKR	l	2%
		\sim		\sim		ETH	4,527,310	BT	С	96%	НВТО	2	7%
						BCH	1,331,145	SHI	В	90%	SAFEMO	OON	7%
						BUSD	1,193,862	XLN	N	86%	XEM		22%
Traditional Finance													
		Globa	al Equity	Markets				SP>	(vs. B	FC, Last 1	12 Months		
	SPX	N100	FTSE	DAX	NIKKE	I HSI	80,000	_ (SPX (RI	HS) 🗕	BTC (LHS)		8,000
1D	0%	0%	0%	0%	-1%	0%	60,000	J.M	Un	,	- Andrew Contract	m	6,000
7D	1%	0%	2%	1%	0%	0%	40,000 😽		h	man M			4 ,000
90D	6%	4%	5%	0%	-2%	0%	20,000						2,000
365D	24%	22%	12%	5%	-1%	43%	0						
			-	ury Yields				14/771	1	modities			
Last	US	Brazil	UK	Ger	Japan		Last	WTI 82	Ga 4.7				USD/JPY 114.3
1d Chg	1.74% +0.016	10.91% 0	1.13% -0.0085	-0.07%	0.13% +0.004		1d % Chg	-0.47%	4.7 -3.97				-0.33%
Tu ong	.0.010	U	0.0003	0.0103	10.004		o News	0.17.0	0.97	,0 0.2	2,0 .0.12		0.00%
							JINEWS						
				ps Expla									
							<u>nber as invest</u>		<u>a risk -</u>	CNBC			
				•			elman - Cointe Cointelegraph	aegraph					
							n' - Cointelegr	aph					
							orkers - Cointe						
			-				n double-digit r			egraph			
							repeat of Dec				egraph		
dYdX ou	utline plai	ns for ful	l decentra	alization i	n late 20)22 - Cointel	egraph						
Komodo	to introc	luce 12 t	olockchai	n protocc	ls in the	next versior	of AtomicDE	X - Coint	telegra	<u>ph</u>			
US lawn	naker pro	oposes b	ill aimed	at limiting	Fed's a	bility to issu	e CBDC - Coir	ntelegrap	<u>oh</u>				
Owner o	of Russia	n bank T	inkoff ac	quires Sw	<u>iss digit</u>	al asset firm	- Cointelegrap	<u>oh</u>					
Interest	wanes in	Bitcoin	<u>futures E</u>	<u>TF's as c</u>	ontracts	fall below 5	K - Cointelegra	<u>aph</u>					
Derivativ	<u>/es are c</u>	oming to	Coinbas	e, followi	ng purch	hase of Fair	<u> - Cointelegra</u>	ph					
<u>OpenSe</u>	a compe	titor Loo	ksRare e	xceeds \$	<u>394M in</u>	sales - Coir	<u>itelegraph</u>						
DeFi Pro	otocol Tra	anchess	Meets Ta	rget to B	ecome E	Binance Sma	art Chain Valida	ator Nod	le, Lau	nches BN	<u>NB Fund - C</u>	<u>CoinDe</u>	<u>sk</u>
Funds L	<u>ost to De</u>	Fi Hacks	s More T	nan Doub	led to \$	1.3B in 2021	<u>: Certik - Coin</u>	<u>Desk</u>					

SR Market Update - January 13, 2022

About GSR

GSR is a global leader in digital asset trading, market making, OTC derivatives, and investments. We operate in a culture of excellence and leverage our first-rate reputation, deep relationships and proprietary trading technology to move swiftly and capitalize on market opportunities.

GSR's experienced team brings together decades of institutional trading expertise, while our industry-leading proprietary technology stack anchors everything we do.

Our main service areas are: market making; proprietary and algorithmic trading; client execution; structured products; risk management solutions; and portfolio investments.

For more information or if we can help with anything, please see <u>gsr.io</u> or contact us at <u>gsr@gsr.io</u>.

Required Disclosures

This material is a product of the GSR Sales and Trading Department. It is not a product of a Research Department, not a research report, and not subject to all of the independence and disclosure standards applicable to research reports prepared pursuant to FINRA or CFTC research rules. This material is not independent of the Firm's proprietary interests, which may conflict with your interests. The Firm trades instruments discussed in this material for its own account. The author may have consulted with the Firm's traders and other personnel, who may have already traded based on the views expressed in this material, may trade contrary to the views expressed in this material, and may have positions in other instruments discussed herein. This material is intended only for institutional investors. Solely for purposes of the CFTC's rules and to the extent this material discusses derivatives, this material is a solicitation for entering into a derivatives transaction and should not be considered to be a derivatives research report.

This material is provided solely for informational purposes, is intended for your use only and does not constitute an offer or commitment, a solicitation of an offer or comment (except as noted for CFTC purposes), or any advice or recommendation, to enter into or conclude any transaction (whether on the indicative terms shown or otherwise), or to provide investment services in any state or country where such an offer or solicitation or provision would be illegal.

Information is based on sources considered to be reliable, but not guaranteed to be accurate or complete. Any opinions or estimates expressed herein reflect a judgment made as of the date of publication, and are subject to change without notice. Trading and investing in digital assets involves significant risks including price volatility and illiquidity and may not be suitable for all investors. GSR will not be liable whatsoever for any direct or consequential loss arising from the use of this Information. Copyright of this Information belongs to GSR. Neither this Information nor any copy thereof may be taken or rented or redistributed, directly or indirectly, without prior written permission of GSR. Not a solicitation to U.S. Entities or individuals for securities in any form. If you are such an entity, you must close this page.

		Sources		
CoinGecko	Santiment	DefiPulse	WoldCoinIndex.com	Yahoo
CoinMarketCap	Skew	TradingView	Investing.com	Google
		DefiLlama		