端GSR Market Update - January 25, 2022

	Crypto Leaderboard								
Rank	Name	Ticker	Price	1h	24h	7d	24h Vol \$m	MC \$m	1-Year Chart
1	Bitcoin	BTC	\$36,752	1%	8%	-13%	33,448	698,603	~~~~~~~~~~~~~~~~~~~~~~~~~~~~~~~~~~~~~~
2	Ethereum	ETH	\$2,443	1%	10%	-24%	20,729	293,901	
3	Tether	USDT	\$1.00	0%	0%	0%	64,131	78,322	~~~~~~~~~~~~~~~~~~~~~~~~~~~~~~~~~~~~~~
4	Binance	BNB	\$373	0%	7%	-22%	2,205	63,118	
5	USD//Coin	USDC	\$1.00	-1%	-1%	0%	4,564	48,564	~~~~~~~~~~~~~~~~~~~~~~~~~~~~~~~~~~~~~~
6	Cardano	ADA	\$1.04	1%	4%	-34%	2,141	33,758	
7	Solana	SOL	\$93	2%	9%	-33%	3,174	29,662	
8	Ripple	XRP	\$0.61	1%	6%	-21%	2,697	29,182	
9	Terra	LUNA	\$65	1%	3%	-17%	3,313	26,190	
10	Polkadot	DOT	\$19	4%	13%	-27%	1,523	20,235	~~~~~~

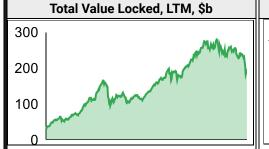
Top & Bottom Performers - Top 100 Tokens

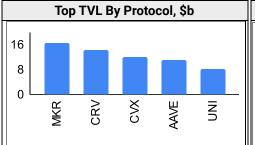
24h		7 Days		30 Days		90 Days		365 Days	
POKT	36%	SAFEMOON	153%	PRIV	73%	MANA	178%	KICK	139,650%
FTM	23%	USDT	0%	SAFEMOON	22%	CRO	104%	DREP	50,521%
CRV	22%	DAI	0%	ATOM	12%	PRIV	89%	SHIB	23,556%
LRC	21%	TUSD	0%	CCXX	3%	LUNA	61%	LUNA	7,379%
KUB	-1%	ONE	-38%	ENJ	-53%	FIL	-67%	KLAY	-58%
CDAI	-1%	SCRT	-38%	TEL	-53%	RUNE	-68%	SNX	-73%
CUSDC	-2%	NEAR	-38%	SOL	-53%	WAVES	-71%	CTC	-84%
LEO	-2%	GALA	-40%	CTC	-55%	SHIB	-72%	ICP	-96%

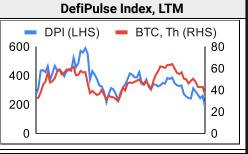
Category Performance

	Category i enormance										
Category	1d	7d	30d	90d	365d	Ecosystem	1d	7d	30d	90d	365d
CEXs	1%	-15%	-21%	10%	546%	Avalanche	3%	-11%	-21%	-57%	71%
Meme	2%	-19%	-35%	-56%	12,575%	Terra	0%	-23%	-50%	-24%	389%
DAOs	1%	-26%	-40%	-47%	-14%	Cosmos	1%	-24%	-34%	-51%	70%
Defi	1%	-26%	-39%	-41%	495%	Polygon	2%	-26%	-37%	-55%	222%
IoT	3%	-26%	-44%	-48%	51%	Polkadot	1%	-27%	-43%	-23%	700%
Privacy	1%	-27%	-41%	-47%	-4%	BSC	1%	-28%	-39%	-44%	69%
Smart Contract	1%	-27%	-37%	-40%	852%	Solana	4%	-28%	-43%	-14%	2,422%
Dist. Computing	1%	-28%	-36%	-42%	362%	xDAI	2%	-28%	-42%	4%	224%
DEX / B&L	2%	-28%	-42%	-51%	75%	80%		-	\/ DT/	\ D !	
Gaming	1%	-30%	-50%	30%	2,465%	60%		1	-year Bit	C Dominar	ice
NFTs	1%	-30%	-42%	-10%	1,178%	40%					

Defi





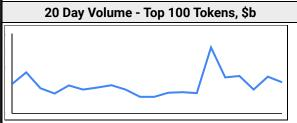




鶯GSR Market Update - January 25, 2022

Trading Volume

Aggregate Volumes by Product, \$b					Top Derivatives Exchanges, \$m and bps				Top Spot Exchanges, \$m			
	1d	7d	30d	O/I	Exchange	1d Vol	O/I	Mkr	Tkr	Exchange	Score	1d Vol
Spot	67	404	1,410	n/a	Binance	73,638	10,245	2.0	4.0	Binance	9.9	20,129
Perpetuals	364	3,330	8,570	0	OKX	24,790	2,405	2.0	5.0	Coinbase	8.6	5,267
Futures	4	23	86	3	BitCoke	10,069	677	2.0	4.0	FTX	8.4	3,001
Options	2	9	29	11	FTX	10,034	3,878	2.0	7.0	Kraken	8.1	1,418



Top Volu	me, 1d, \$m	Top Volume	e, %20d Avg
USDT	74,488	CEL	413%
BTC	40,123	OKB	357%
ETH	21,486	DCR	334%
USDC	5,563	NEXO	296%
BUSD	5,299	MKR	256%

Low Volume	, %20d Avg
PRIV	0.00%
CCXX	0%
BTT	3%
SAFEMOON	9%
BUSD	26%

Traditional Finance

	Global Equity Markets							
	SPX	N100	FTSE	DAX	NIKKEI	HSI		
1D	0%	1%	1%	1%	-2%	-2%		
7D	-5%	-4%	-3%	-3%	-1%	-1%		
90D	-5%	-3%	1%	-6%	-6%	-7%		
365D	13%	16%	11%	0%	-5%	-9%		



	10-Year Treasury Yields								
	US	Brazil	UK	Ger	Japan	HK			
Last	1.75%	11.11%	1.17%	-0.09%	0.13%	1.59%			
1d Chg	1d Chg +0.016 0 +0.0350 +0.0070 0.000 -0.02								

	Commodities & FX									
	WTI Gas Gold EUR/USD USD/JPY									
Last	83	3.8	1,840	1.13	113.9					
1d % Chg	ld % Chg -0.07% -0.88% -0.07% -0.47% -0.04%									

Crypto News

Bitcoin holds onto 10% gains ahead of crucial Fed rate hike comments - Cointelegraph

Bitcoin-Ether Ratio Hits 3-Month High, Friday's Close Pivotal - CoinDesk

After Bloody Weekend, Crypto Market Sentiment Goes Full Bear - CoinDesk

MicroStrategy shares drop on bitcoin's slide, SEC rejection of company's crypto accounting - CNBC

Coinbase shares plunge as crypto crash wipes out \$1.4 trillion in value since peak - Fortune

Russian finance ministry official calls for crypto regulation, not restriction - Cointelegraph

Indonesian regulator takes cue from Islamic NGOs, bars crypto sales for institutions - Cointelegraph

Thai Authorities Plan to Regulate Crypto as Means of Payment - CoinDesk

Bithumb to block crypto withdrawals to unverified private wallets - Cointelegraph

Meta unveils metaverse AI supercomputer, claims it will be world's fastest - Cointelegraph

Cardano projects SundaeSwap and CardStarter squabble over failed promises to investors - Cointelegraph

Fitch Ratings warns of risks crypto miners pose to US power supply - Cointelegraph

NFT Marketplace OpenSea Launches New Listing Manager After Discount Bug - CoinDesk

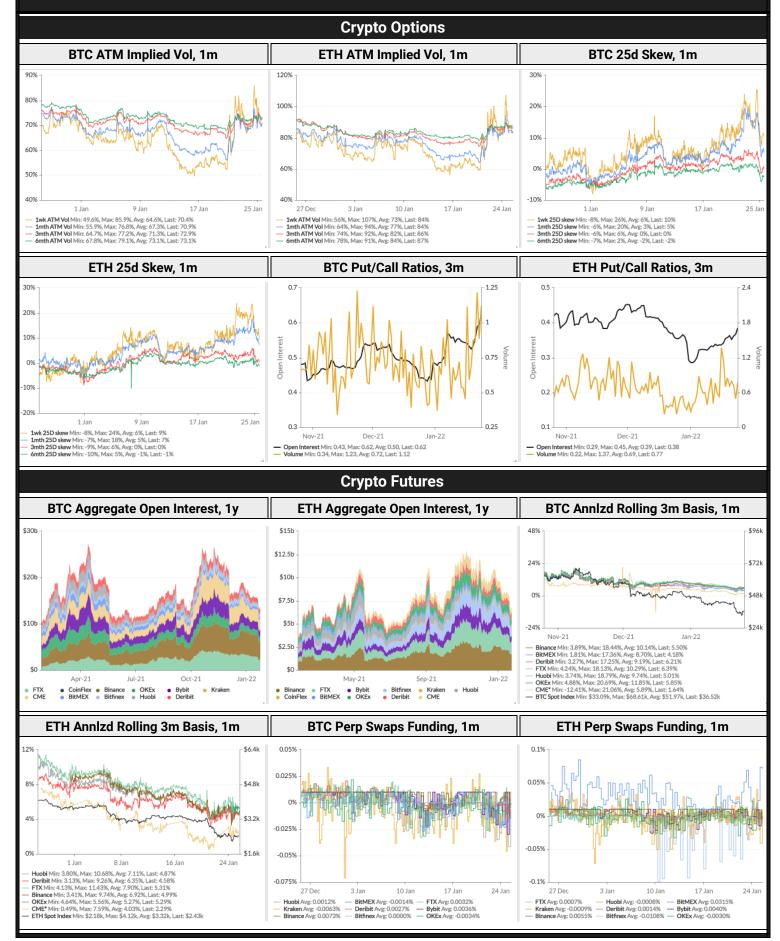
Fantom Transactions Surpass Ethereum as Users Look to Farm Yields - CoinDesk

Grayscale Adds 25 Digital Assets to Its 'Under Consideration' List, Including DeFi, Metaverse Projects - CoinDesk

BSN Introduces NFT Infrastructure Platform in China - CoinDesk

Binance to Sponsor Argentina's National Soccer Team, Professional League - CoinDesk

黨GSR Market Update - January 25, 2022





Market Update - January 25, 2022

About GSR

GSR is a global leader in digital asset trading, market making, OTC derivatives, and investments. We operate in a culture of excellence and leverage our first-rate reputation, deep relationships and proprietary trading technology to move swiftly and capitalize on market opportunities.

GSR's experienced team brings together decades of institutional trading expertise, while our industry-leading proprietary technology stack anchors everything we do.

Our main service areas are: market making; proprietary and algorithmic trading; client execution; structured products; risk management solutions; and portfolio investments.

For more information or if we can help with anything, please see gsr.io or contact us at gsr@gsr.io.

Required Disclosures

This material is a product of the GSR Sales and Trading Department. It is not a product of a Research Department, not a research report, and not subject to all of the independence and disclosure standards applicable to research reports prepared pursuant to FINRA or CFTC research rules. This material is not independent of the Firm's proprietary interests, which may conflict with your interests. The Firm trades instruments discussed in this material for its own account. The author may have consulted with the Firm's traders and other personnel, who may have already traded based on the views expressed in this material, may trade contrary to the views expressed in this material, and may have positions in other instruments discussed herein. This material is intended only for institutional investors. Solely for purposes of the CFTC's rules and to the extent this material discusses derivatives, this material is a solicitation for entering into a derivatives transaction and should not be considered to be a derivatives research report.

This material is provided solely for informational purposes, is intended for your use only and does not constitute an offer or commitment, a solicitation of an offer or comment (except as noted for CFTC purposes), or any advice or recommendation, to enter into or conclude any transaction (whether on the indicative terms shown or otherwise), or to provide investment services in any state or country where such an offer or solicitation or provision would be illegal.

Information is based on sources considered to be reliable, but not guaranteed to be accurate or complete. Any opinions or estimates expressed herein reflect a judgment made as of the date of publication, and are subject to change without notice. Trading and investing in digital assets involves significant risks including price volatility and illiquidity and may not be suitable for all investors. GSR will not be liable whatsoever for any direct or consequential loss arising from the use of this Information. Copyright of this Information belongs to GSR. Neither this Information nor any copy thereof may be taken or rented or redistributed, directly or indirectly, without prior written permission of GSR. Not a solicitation to U.S. Entities or individuals for securities in any form. If you are such an entity, you must close this page.

		Sources		
CoinGecko	Santiment	DefiPulse	WoldCoinIndex.com	Yahoo
CoinMarketCap	Skew	TradingView	Investing.com	Google
		DefiLlama		