端GSR Market Update - February 1, 2022

				Cryp	oto Leade	rboard			
Rank	Name	Ticker	Price	1h	24h	7d	24h Vol \$m	MC \$m	1-Year Chart
1	Bitcoin	втс	\$38,962	1%	4%	6%	18,374	738,437	~~~~~~~~~~~~~~~~~~~~~~~~~~~~~~~~~~~~~~
2	Ethereum	ETH	\$2,800	1%	9%	14%	14,515	334,867	
3	Tether	USDT	\$1.00	0%	0%	0%	39,109	78,060	~~~~~~~~~~~~~~~~~~~~~~~~~~~~~~~~~~~~~~
4	Binance	BNB	\$386	0%	3%	4%	1,206	64,910	
5	USD//Coin	USDC	\$1.00	0%	0%	0%	2,887	50,014	~~~~~~~~~~~~~~~~~~~~~~~~~~~~~~~~~~~~~~
6	Solana	SOL	\$109.46	3%	19%	19%	2,747	34,709	
7	Cardano	ADA	\$1	1%	5%	0%	966	34,404	
8	Ripple	XRP	\$0.62	1%	6%	2%	2,537	29,834	
9	Polkadot	DOT	\$20	1%	11%	9%	1,012	21,386	~~~~~
10	Terra	LUNA	\$52	1%	8%	-21%	2,489	21,061	

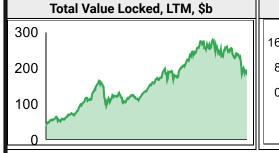
Top & Bottom Performers - Top 100 Tokens

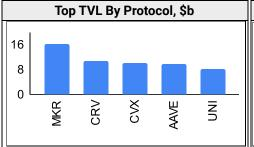
24h		7 Days	s	30 Da	ays	90 Days 365		Days	
LOOKS	22%	LOOKS	45%	PRIV	35%	CRO	61%	KICK	90,375%
SOL	19%	FLOW	40%	CCXX	35%	PRIV	58%	DREP	47,073%
MINA	14%	TFUEL	34%	FTT	10%	LEO	10%	SHIB	24,119%
OSMO	12%	SAND	33%	USDC	0%	LUNA	10%	AXS	5,647%
CUSDC	0%	FTM	-6%	KSM	-44%	HOT	-70%	SUSHI	-67%
CDAI	0%	OSMO	-10%	QNT	-46%	SAFEMOON	-72%	SNX	-68%
USDP	0%	ATOM	-19%	SAFEMOON	-50%	RUNE	-73%	CTC	-81%
FRAX	-1%	LUNA	-21%	SUSHI	-51%	TEL	-74%	ICP	-96%

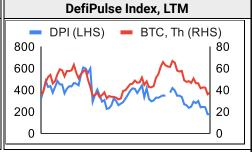
Category Performance

					sategory i	errormance					
Category	1d	7d	30d	90d	365d	Ecosystem	1d	7d	30d	90d	365d
Gaming	0%	19%	-32%	-33%	2,576%	Solana	5%	16%	-32%	-60%	17%
NFTs	0%	16%	-28%	-39%	1,215%	xDAI	2%	10%	-36%	-46%	423%
DAOs	3%	11%	-31%	-49%	-23%	Polygon	1%	5%	-32%	-57%	69%
DEX / B&L	2%	9%	-35%	-53%	7%	Polkadot	2%	5%	-36%	-55%	220%
Privacy	1%	9%	-32%	-49%	-3%	Avalanche	1%	2%	-19%	-35%	327%
CEXs	1%	8%	-11%	-1%	559%	BSC	2%	0%	-36%	-48%	74%
Dist. Computing	0%	7%	-33%	-49%	331%	Cosmos	2%	0%	-36%	-39%	819%
Defi	2%	7%	-33%	-46%	161%	Terra	1%	-8%	-49%	-3%	223%
Smart Contract	3%	6%	-32%	-45%	476%	70%			\/ DT/	\ D '	
IoT	3%	5%	-36%	-52%	59%	50%	~~		-year BTC	Dominan	ce
Meme	1%	2%	-27%	-54%	12,233%	30%					

Defi





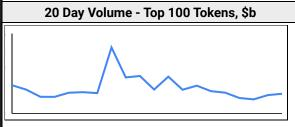




鶯GSR Market Update - February 1, 2022

Trading Volume

Aggregate Volumes by Product, \$b				Top Deriva	tives Exch	anges, \$r	n and b	ps	Top Spot	Exchan	ges, \$m	
	1d	7d	30d	0/I	Exchange	1d Vol	O/I	Mkr	Tkr	Exchange	Score	1d Vol
Spot	41	383	1,570	n/a	Binance	49,501	11,437	2.0	4.0	Binance	9.9	13,094
Perpetuals	307	2,490	10,940	0	OKX	14,881	2,632	2.0	5.0	Coinbase	8.7	3,808
Futures	2	23	88	4	CoinTiger	7,666	6,523	0.0	0.0	FTX	8.4	1,800
Options	1	10	33	11	Bitget	7,122	1,546	2.0	6.0	Kraken	8.1	919

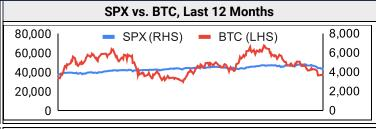


_				
	Top Volu	me, 1d, \$m	Top Volume	, %20d Avg
	USDT	48,001	MKR	265%
	BTC	22,772	MANA	199%
	ETH	14,636	FLOW	144%
	BCH	4,292	SOL	140%
	BUSD	3,633	XEM	124%

Low Volume,	%20d Avg
PRIV	0.00%
BTT	1%
НВТС	15%
BUSD	18%
SAFEMOON	23%

Traditional Finance

		Glob	al Equity	Markets		
	SPX	N100	FTSE	DAX	NIKKEI	HSI
1D	2%	1%	1%	1%	0%	1%
7D	4%	4%	2%	2%	0%	-1%
90D	-3%	-2%	4%	-7%	-9%	-7%
1D 7D 90D 365D	20%	21%	16%	3%	-5%	-9%



		10-Ye	ar Treas	ury Yields	3	
	US	Brazil	UK	Ger	Japan	HK
Last	1.77%	11.03%	1.28%	0.00%	0.17%	1.62%
1d Chg	-0.016	0	-0.0275	-0.0095	-0.006	-0.025

		Commodities & FX						
	WTI	Gas	Gold	EUR/USD	USD/JPY			
Last	87	4.6	1,804	1.13	114.7			
1d % Chg	-1.06%	-4.68%	+0.48%	+0.28%	-0.37%			

Crypto News

Bitcoin Network Transaction Volume Surpasses AmEx, Research Shows - Blockworks

Budget 2022: India to Tax Crypto at 30%, RBI to Launch Digital Currency - Bloomberg

Hackers Move \$3.55B Worth of Bitcoin From 2016 Bitfinex Hack - CoinDesk

Meta-backed cryptocurrency Diem to shut down after regulators blocked - The Verge

Here's what the bank that bought assets from Zuckerberg's crypto project plans to do with them - CNBC

Jamaica digital currency due for national roll-out in coming months - central bank - Reuters

Another solo Bitcoin miner solves valid block, making it fourth in 2022 - Cointelegraph

Thailand scraps 15% crypto capital gains tax following public backlash - Cointelegraph

Mark Zuckerberg's stablecoin project Diem officially shuts down - Cointelegraph

Tusk Ventures CEO: Don't repeat social media mistakes with Metaverse regulations - Cointelegraph

2 key Bitcoin price metrics suggest BTC is primed to reclaim \$40,000 - Cointelegraph

MicroStrategy Buys Additional \$25M Worth of Bitcoin During Market Dip - CoinDesk

Terra Founder Floats \$38M Proposal for American Sports League Deal - CoinDesk

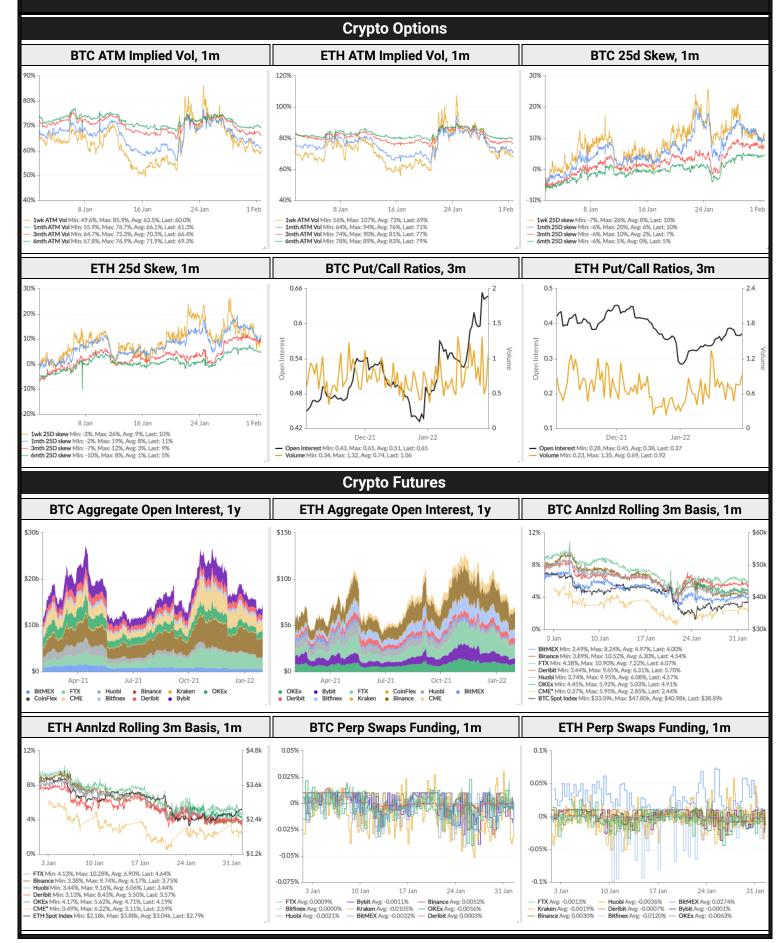
Address Linked to Wonderland's Sifu Cashes Out \$2.8M Worth of Ether - CoinDesk

Crypto Unicorn Amber Group Acquires Japanese Exchange DeCurret Inc. - CoinDesk

Institutional Crypto Services Firm BCB Group Acquires Digital Asset Shop LAB577 - CoinDesk

SOL Surges 17% After Coinbase Lists Two Solana Ecosystem Tokens - CoinDesk

鶯GSR Market Update - February 1, 2022





Market Update - February 1, 2022

About GSR

GSR is a global leader in digital asset trading, market making, OTC derivatives, and investments. We operate in a culture of excellence and leverage our first-rate reputation, deep relationships and proprietary trading technology to move swiftly and capitalize on market opportunities.

GSR's experienced team brings together decades of institutional trading expertise, while our industry-leading proprietary technology stack anchors everything we do.

Our main service areas are: market making; proprietary and algorithmic trading; client execution; structured products; risk management solutions; and portfolio investments.

For more information or if we can help with anything, please see gsr.io or contact us at gsr@gsr.io.

Required Disclosures

This material is a product of the GSR Sales and Trading Department. It is not a product of a Research Department, not a research report, and not subject to all of the independence and disclosure standards applicable to research reports prepared pursuant to FINRA or CFTC research rules. This material is not independent of the Firm's proprietary interests, which may conflict with your interests. The Firm trades instruments discussed in this material for its own account. The author may have consulted with the Firm's traders and other personnel, who may have already traded based on the views expressed in this material, may trade contrary to the views expressed in this material, and may have positions in other instruments discussed herein. This material is intended only for institutional investors. Solely for purposes of the CFTC's rules and to the extent this material discusses derivatives, this material is a solicitation for entering into a derivatives transaction and should not be considered to be a derivatives research report.

This material is provided solely for informational purposes, is intended for your use only and does not constitute an offer or commitment, a solicitation of an offer or comment (except as noted for CFTC purposes), or any advice or recommendation, to enter into or conclude any transaction (whether on the indicative terms shown or otherwise), or to provide investment services in any state or country where such an offer or solicitation or provision would be illegal.

Information is based on sources considered to be reliable, but not guaranteed to be accurate or complete. Any opinions or estimates expressed herein reflect a judgment made as of the date of publication, and are subject to change without notice. Trading and investing in digital assets involves significant risks including price volatility and illiquidity and may not be suitable for all investors. GSR will not be liable whatsoever for any direct or consequential loss arising from the use of this Information. Copyright of this Information belongs to GSR. Neither this Information nor any copy thereof may be taken or rented or redistributed, directly or indirectly, without prior written permission of GSR. Not a solicitation to U.S. Entities or individuals for securities in any form. If you are such an entity, you must close this page.

		Sources		
CoinGecko	Santiment	DefiPulse	WoldCoinIndex.com	Yahoo
CoinMarketCap	Skew	TradingView	Investing.com	Google
		DefiLlama		