

端GSR Market Update - March 9, 2022

				Cryp	oto Leade	rboard			
Rank	Name	Ticker	Price	1h	24h	7d	24h Vol \$m	MC \$m	1-Year Chart
1	Bitcoin	BTC	\$42,268	1%	9%	-5%	30,700	797,223	~~~~
2	Ethereum	ETH	\$2,747	0%	6%	-8%	17,275	327,745	~~~~~
3	Tether	USDT	\$1.00	0%	0%	0%	57,058	80,123	MM
4	Binance	BNB	\$398	1%	4%	-3%	2,053	66,528	M~~~~
5	USD//Coin	USDC	\$1.00	0%	0%	0%	3,942	52,444	M
6	Ripple	XRP	\$0.76	1%	5%	-4%	3,805	36,066	M
7	Terra	LUNA	\$99	2%	23%	10%	4,410	35,796	
8	Solana	SOL	\$88.06	0%	5%	-11%	2,122	28,157	
9	Cardano	ADA	\$0.85	1%	5%	-12%	917	27,051	
10	Avalanche	AVAX	\$79	1%	9%	-9%	1,565	20,810	

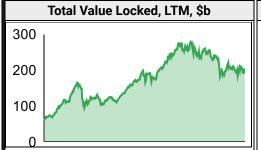
Top & Bottom Performers - Top 100 Tokens

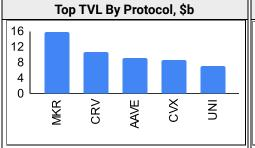
24h		7 Days	7 Days		30 Days		90 Days		365 Days	
LUNA	23%	WAVES	55%	WAVES	142%	WAVES	57%	KICK	49,259%	
SNX	19%	ZEC	22%	LUNA	64%	LEO	54%	SHIB	26,480%	
XMR	17%	JUNO	11%	LEO	18%	LUNA	46%	DREP	15,063%	
AR	15%	SNX	11%	ZEC	10%	ATOM	32%	AXS	1,309%	
GT	0%	RUNE	-15%	CCXX	-41%	KSM	-54%	GRT	-84%	
CDAI	0%	FXS	-22%	HEX	-49%	TEL	-57%	SUSHI	-84%	
FXS	-2%	FTM	-24%	SAFEMOON	-57%	PERP	-59%	XEM	-86%	
CELO	-2%	HEART	-25%	PRIV	-62%	SAFEMOON	-69%	ICP	-96%	

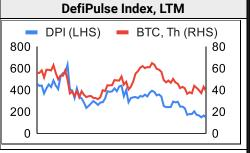
Category Performance

					Jategory I	CITOIIIIaiice					
Category	1d	7d	30d	90d	365d	Ecosystem	1d	7d	30d	90d	365d
Privacy	2%	1%	-10%	-26%	-37%	Terra	11%	9%	81%	-38%	-61%
CEXs	2%	-5%	-8%	-4%	110%	Cosmos	7%	-3%	-8%	-27%	8%
Smart Contract	6%	-5%	-11%	-25%	69%	Avalanche	3%	-3%	-3%	-44%	-48%
NFTs	3%	-6%	-26%	-36%	209%	Solana	7%	-4%	-14%	-38%	4%
DAOs	5%	-7%	-22%	-33%	-61%	Polkadot	5%	-6%	-24%	-21%	36%
Defi	6%	-7%	-17%	-29%	-4%	Polygon	4%	-6%	-13%	-41%	-17%
IoT	5%	-7%	-26%	-41%	-46%	BSC	3%	-7%	-16%	8%	220%
DEX / B&L	7%	-8%	-26%	-38%	-59%	xDAI	4%	-9%	-26%	-5%	62%
Meme	4%	-8%	-27%	-30%	13,295%	70%		-1	V DT() Di	
Dist. Computing	3%	-8%	-25%	-42%	42%	50%		المسير	-Year BTC	C Dominan	ce
Gaming	4%	-11%	-29%	-43%	548%	30%					

Defi





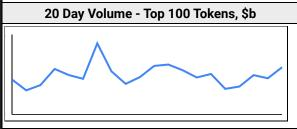




鶯GSR Market Update - March 9, 2022

	Trad	ing '	Vol	ume
--	------	-------	-----	-----

Aggregate Volumes by Product, \$b				Top Derivatives Exchanges, \$m and bps				Top Spot Exchanges, \$m				
	1d	7d	30d	O/I	Exchange	1d Vol	O/I	Mkr	Tkr	Exchange	Score	1d Vol
Spot	54	322	1,400	n/a	Binance	65,999	12,212	2.0	4.0	Binance	9.9	19,137
Perpetuals	346	2,330	13,630	26	OKX	17,135		2.0	5.0	Coinbase	8.5	3,342
Futures	1	5	59	2	BitCoke	10,833	692	2.0	4.0	FTX	8.3	2,132
Options	0	7	30	0	Bybit	10,489	3,021	-2.5	7.5	Kraken	8.0	1,197

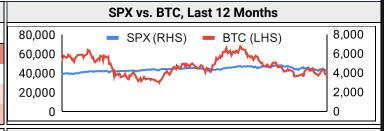


Top Volur	ne, 1d, \$m	Top Volume,	%20d Avg
USDT	72,827	XMR	399%
BTC	36,767	CCXX	329%
ETH	16,551	ZEC	280%
BUSD	6,263	SNX	264%
LUNA	5,398	WAVES	258%

	Low Volume	e, %20d Avg
1	PRIV	34.55%
	BTT	54%
	CTC	58%
	FLOW	61%
	MANA	62%

Traditional Finance

Global Equity Markets SPX N100 FTSE DAX NIKKEI HSI 1D -1% 4% 2% 5% 0% -1% 7D -5% -4% -4% -9% -7% -1% 90D -11% -11% -3% -20% -13% -7% 365D 8% 2% 5% -20% -15% -9%					
		Global Equity	Markets		
1D -1% 4% 2% 5% 0% -1% 7D -5% -4% -4% -9% -7% -1%		100 FTSE	DAX	NIKKEI	HSI
7D -5% -4% -4% -9% -7% -1%	-1%	4% 2%	5%	0%	-1%
	-5% -	4% -4%	-9%	-7%	-1%
90D -11% -11% -3% -20% -13% -7%	-11% -1	-3%	-20%	-13%	-7%
365D 8% 2% 5% -20% -15% -9%	8%	2% 5%	-20%	-15%	-9%



		10-Ye	ear Treas	ury Yields	3	
	US	Brazil	UK	Ger	Japan	HK
Last	1.91%	12.11%	1.50%	0.18%	0.17%	1.70%
1d Chg	+0.037	-0.047	+0.0545	+0.0680	+0.008	-0.049

		Commodities & FX						
	WTI	Gas	Gold	EUR/USD	USD/JPY			
Last	117	4.5	1,992	1.10	115.8			
1d % Chg	-5.13%	-1.04%	-2.49%	+1.02%	+0.09%			

Crypto News

Bitcoin up 8% as Biden announces executive order on cryptocurrencies - CNBC

Bitcoin returns to \$42K as markets await potential 7.9% CPI inflation data - Cointelegraph

Bitcoin jumps after apparent Yellen statement quells U.S. clampdown fears - Reuters

Biden to sign executive order on regulating, issuing cryptocurrency | TheHill - The Hill

Paltrow-Backed Bitcoin Miner TeraWulf (WULF) Drops Most Since Debut - Bloomberg

Cake DeFi launches \$100M venture arm for Web3, gaming and fintech initiatives - Cointelegraph

Federal Reserve works with China's blockchain ally for instant payments - Cointelegraph

Bitcoin transaction fees briefly doubled yet remain exceptionally low - Cointelegraph

Avalanche aims to accelerate subnet adoption with multiverse incentive program - Cointelegraph

Crypto.com gives users in excluded countries one week to repay loans - Cointelegraph

Goldman Sachs is hooking clients up with Galaxy Digital's ETH fund - Cointelegraph

Senator Warren seizes on fears over crypto and sanctions with new bill - Cointelegraph

Treasury to launch financial education initiative around crypto investments - Cointelegraph

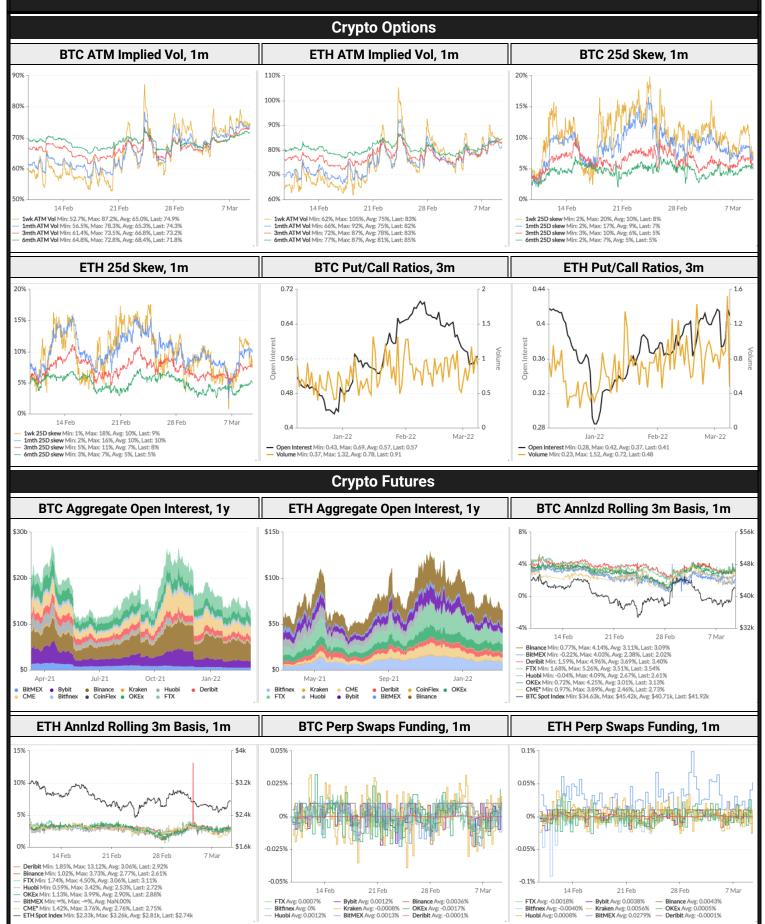
Fintech Platform Cake DeFi Creates \$100M Venture Capital Arm - CoinDesk

Monero's XMR, Zcash's ZEC Jump as Privacy Coins Gain Favor - CoinDesk

Kava Deploys Ethereum Developer Support on Testnet - CoinDesk

VanEck Launches Crypto Mining ETF - CoinDesk

鶯GSR Market Update - March 9, 2022





Market Update - March 9, 2022

About GSR

GSR is a global leader in digital asset trading, market making, OTC derivatives, and investments. We operate in a culture of excellence and leverage our first-rate reputation, deep relationships and proprietary trading technology to move swiftly and capitalize on market opportunities.

GSR's experienced team brings together decades of institutional trading expertise, while our industry-leading proprietary technology stack anchors everything we do.

Our main service areas are: market making; proprietary and algorithmic trading; client execution; structured products; risk management solutions; and portfolio investments.

For more information or if we can help with anything, please see gsr.io or contact us at gsr@gsr.io.

Required Disclosures

This material is a product of the GSR Sales and Trading Department. It is not a product of a Research Department, not a research report, and not subject to all of the independence and disclosure standards applicable to research reports prepared pursuant to FINRA or CFTC research rules. This material is not independent of the Firm's proprietary interests, which may conflict with your interests. The Firm trades instruments discussed in this material for its own account. The author may have consulted with the Firm's traders and other personnel, who may have already traded based on the views expressed in this material, may trade contrary to the views expressed in this material, and may have positions in other instruments discussed herein. This material is intended only for institutional investors. Solely for purposes of the CFTC's rules and to the extent this material discusses derivatives, this material is a solicitation for entering into a derivatives transaction and should not be considered to be a derivatives research report.

This material is provided solely for informational purposes, is intended for your use only and does not constitute an offer or commitment, a solicitation of an offer or comment (except as noted for CFTC purposes), or any advice or recommendation, to enter into or conclude any transaction (whether on the indicative terms shown or otherwise), or to provide investment services in any state or country where such an offer or solicitation or provision would be illegal.

Information is based on sources considered to be reliable, but not guaranteed to be accurate or complete. Any opinions or estimates expressed herein reflect a judgment made as of the date of publication, and are subject to change without notice. Trading and investing in digital assets involves significant risks including price volatility and illiquidity and may not be suitable for all investors. GSR will not be liable whatsoever for any direct or consequential loss arising from the use of this Information. Copyright of this Information belongs to GSR. Neither this Information nor any copy thereof may be taken or rented or redistributed, directly or indirectly, without prior written permission of GSR. Not a solicitation to U.S. Entities or individuals for securities in any form. If you are such an entity, you must close this page.

		Sources		
CoinGecko	Santiment	DefiPulse	WoldCoinIndex.com	Yahoo
CoinMarketCap	Skew	TradingView	Investing.com	Google
		DefiLlama		