

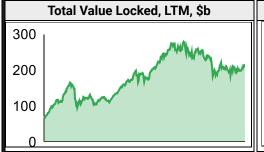
				Cryp	to Leade	rboard			
Rank	Name	Ticker	Price	1h	24h	7d	24h Vol \$m	MC \$m	1-Year Chart
1	Bitcoin	BTC	\$42,866	0%	4%	8%	30,231	814,812	~~~~
2	Ethereum	ETH	\$3,006	0%	3%	16%	17,675	361,274	~~~~~~~~~~~~~~~~~~~~~~~~~~~~~~~~~~~~~~
3	Tether	USDT	\$1.00	0%	0%	0%	58,072	80,721	M
4	Binance	BNB	\$406	0%	3%	9%	1,547	68,298	M-~~~
5	USD//Coin	USDC	\$1.00	0%	-1%	0%	3,487	52,954	N
6	Ripple	XRP	\$0.84	0%	4%	9%	3,931	40,637	M
7	Terra	LUNA	\$93	-1%	-2%	-1%	2,176	33,912	
8	Cardano	ADA	\$0.96	1%	6%	19%	1,211	30,721	
9	Solana	SOL	\$91.26	0%	1%	12%	1,377	29,278	
10	Avalanche	AVAX	\$87	-1%	-5%	26%	1,590	23,209	

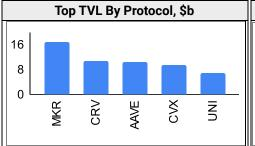
Top & Bottom Performers - Top 100 Tokens

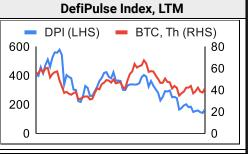
24h	,		5	30 Days		90 Days		365 Days	
ВСН	11%	ETC	67%	WAVES	252%	WAVES	105%	SHIB	59,107%
EOS	11%	AAVE	34%	RUNE	128%	LEO	71%	KICK	26,785%
HNT	10%	KSM	31%	LUNA	89%	ETC	21%	DREP	8,105%
ETC	10%	DASH	30%	ZEC	65%	RUNE	20%	AXS	1,186%
OSMO	-3%	OSMO	-3%	PERP	-29%	PERP	-56%	FIL	-76%
RUNE	-3%	JUNO	-4%	CCXX	-37%	CCXX	-56%	FLOW	-77%
JUNO	-3%	HEART	-8%	PRIV	-44%	HEX	-58%	SUSHI	-80%
AVAX	-5%	OMI	-8%	SAFEMOON	-62%	SAFEMOON	-64%	ICP	-96%

					salegory P	errormance					
Category	1d	7d	30d	90d	365d	Ecosystem	1d	7d	30d	90d	365d
Privacy	2%	21%	27%	-14%	-28%	Polkadot	3%	22%	16%	-24%	-50%
DAOs	3%	19%	12%	-28%	-52%	BSC	3%	18%	18%	-20%	%
Smart Contract	4%	19%	23%	-19%	68%	Solana	2%	17%	27%	-34%	-55%
DEX / B&L	4%	19%	18%	-29%	-40%	Polygon	3%	16%	15%	-27%	17%
Defi	3%	15%	20%	-26%	-11%	Cosmos	2%	14%	29%	-19%	5%
IoT	4%	14%	5%	-39%	-51%	Avalanche	0%	12%	6%	-38%	-21%
Dist. Computing	4%	13%	0%	-38%	-23%	xDAI	3%	11%	-1%	-18%	83%
Gaming	3%	10%	-4%	-39%	441%	Terra	1%	-4%	50%	-13%	99%
Meme	3%	9%	-8%	-31%	29,616%	70%		1	\/ " DT/) D	
NFTs	5%	9%	-3%	-36%	153%	50%	مسينير	I	-year BTC	C Dominan	ce
CEXs	2%	6%	4%	-2%	114%	30%	_				

Defi





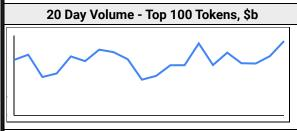




鶯GSR Market Update - March 22, 2022

Trading	ı Vo	lume
Haumy	VU	lullie

Aggregate Volumes by Product, \$b				Top Derivatives Exchanges, \$m and bps				Top Spot Exchanges, \$m				
	1d	7d	30d	0/I	Exchange	1d Vol	O/I	Mkr	Tkr	Exchange	Score	1d Vol
Spot	58	323	1,420	n/a	Binance	55,029	13,513	2.0	4.0	Binance	9.9	20,426
Perpetuals	126	931	11,200	30	OKX	18,479	1,627	2.0	5.0	Coinbase	8.4	3,479
Futures	2	8	41	2	Bybit	10,367	3,530	-2.5	7.5	FTX	8.3	2,260
Options	0	0	19	0	Bitget	9,780	3,633	2.0	6.0	Kraken	7.9	1,015

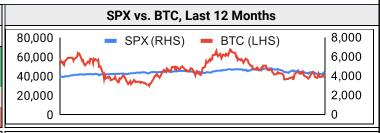


-				
	Top Volu	me, 1d, \$m	Top Volume	, %20d Avg
	USDT	79,596	BTG	524%
	BTC	36,536	XEM	321%
	ETH	19,640	ETC	314%
	BUSD	6,489	AMP	312%
	ВСН	4,301	EOS	295%

Low Volume,	%20d Avg
STX	34%
CELO	58%
HEX	68%
BAT	71%
PRIV	72%

Traditional Finance

		Glob	al Equity	Markets		
	SPX	N100	FTSE	DAX	NIKKEI	HSI
1D	0%	1%	0%	1%	1%	3%
7D	5%	6%	4%	3%	6%	16%
90D	-5%	-5%	2%	-12%	-5%	-2%
365D	13%	8%	11%	-13%	-6%	-18%



		10-Ye	ar Treas	ury Yields	3	
	US	Brazil	UK	Ger	Japan	HK
Last	2.34%	11.85%	1.68%	0.51%	0.22%	2.09%
1d Chg	+0.018	-0.051	+0.0410	+0.0590	-0.005	+-0.051

	Commodities & FX				
	WTI	Gas	Gold	EUR/USD	USD/JPY
Last	110	5.1	1,928	1.10	120.5
1d % Chg	+0.	+3.51%	-0.06%	+0.09%	+0.86%

Crypto News

Bitcoin hits 3-week high as fresh impulse move sends BTC price to \$43.3K - Cointelegraph

3 Reasons Bitcoin Is Staying Resilient to Powell's Hawkish Remarks - CoinDesk

Bitcoin climbs to highest in almost three weeks - Reuters.com

Ether Outperforms Bitcoin as Excitement Builds for Software Upgrade - Bloomberg

Cryptocurrency trading higher; Goldman Sachs makes OTC crypto trade -- first of its kind - Fox Business

Texas Congressman Endorses Bitcoin Mining for US 'Energy Independence' - Decrypt

Fight for Bitcoin: Brazilian UFC star to receive fight earnings in BTC - Cointelegraph

Ray Dalio said he held some bitcoin. Now Bridgewater is reportedly preparing to back a crypto fund for the first time - MarketWatc

Lemonade partners with blockchain bigwigs to combat climate change - Cointelegraph

BIS joint pilot: Institutions can use CBDCs for international settlements - Cointelegraph

Japanese crypto exchanges aim to catch up with coin listings: Report - Cointelegraph

Indian Crypto Industry Mulls Supreme Court Move as Tax Break Expectations Disappear - CoinDesk

Cross-Border CBDC Payments Are 'Viable,' Says Report From Central Banks of Australia, Malaysia, Singapore and South Africa -

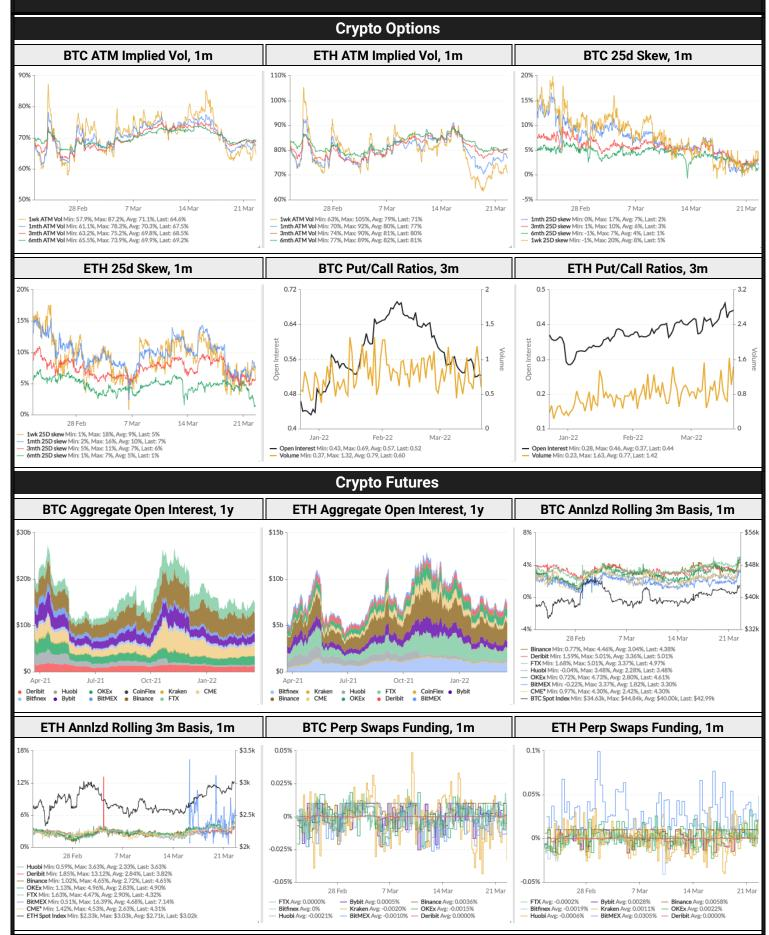
Mawson's Q4 Revenue Rises 79% From Q3 - CoinDesk

Crypto Funds Suffer Second Straight Week of Outflows - CoinDesk

Abu Dhabi Free Zone Seeks Comments on NFT Rules - CoinDesk

Naomi Osaka Becomes Latest FTX 'Ambassador,' Joining Tom Brady and More - CoinDesk

端GSR Market Update - March 22, 2022





Market Update - March 22, 2022

About GSR

GSR is a global leader in digital asset trading, market making, OTC derivatives, and investments. We operate in a culture of excellence and leverage our first-rate reputation, deep relationships and proprietary trading technology to move swiftly and capitalize on market opportunities.

GSR's experienced team brings together decades of institutional trading expertise, while our industry-leading proprietary technology stack anchors everything we do.

Our main service areas are: market making; proprietary and algorithmic trading; client execution; structured products; risk management solutions; and portfolio investments.

For more information or if we can help with anything, please see gsr.io or contact us at gsr@gsr.io.

Required Disclosures

This material is a product of the GSR Sales and Trading Department. It is not a product of a Research Department, not a research report, and not subject to all of the independence and disclosure standards applicable to research reports prepared pursuant to FINRA or CFTC research rules. This material is not independent of the Firm's proprietary interests, which may conflict with your interests. The Firm trades instruments discussed in this material for its own account. The author may have consulted with the Firm's traders and other personnel, who may have already traded based on the views expressed in this material, may trade contrary to the views expressed in this material, and may have positions in other instruments discussed herein. This material is intended only for institutional investors. Solely for purposes of the CFTC's rules and to the extent this material discusses derivatives, this material is a solicitation for entering into a derivatives transaction and should not be considered to be a derivatives research report.

This material is provided solely for informational purposes, is intended for your use only and does not constitute an offer or commitment, a solicitation of an offer or comment (except as noted for CFTC purposes), or any advice or recommendation, to enter into or conclude any transaction (whether on the indicative terms shown or otherwise), or to provide investment services in any state or country where such an offer or solicitation or provision would be illegal.

Information is based on sources considered to be reliable, but not guaranteed to be accurate or complete. Any opinions or estimates expressed herein reflect a judgment made as of the date of publication, and are subject to change without notice. Trading and investing in digital assets involves significant risks including price volatility and illiquidity and may not be suitable for all investors. GSR will not be liable whatsoever for any direct or consequential loss arising from the use of this Information. Copyright of this Information belongs to GSR. Neither this Information nor any copy thereof may be taken or rented or redistributed, directly or indirectly, without prior written permission of GSR. Not a solicitation to U.S. Entities or individuals for securities in any form. If you are such an entity, you must close this page.

		Sources		
CoinGecko	Santiment	DefiPulse	WoldCoinIndex.com	Yahoo
CoinMarketCap	Skew	TradingView	Investing.com	Google
		DefiLlama		