

# 

				Cryp	oto Leade	rboard			
Rank	Name	Ticker	Price	1h	24h	7d	24h Vol \$m	MC \$m	1-Year Chart
1	Bitcoin	втс	\$47,580	1%	7%	15%	30,397	904,236	~~~~
2	Ethereum	ETH	\$3,371	1%	7%	18%	16,981	405,336	~~~~~~~~~~~~~~~~~~~~~~~~~~~~~~~~~~~~~~
3	Tether	USDT	\$1.00	0%	0%	0%	64,121	81,267	Mm
4	Binance	BNB	\$439	1%	6%	12%	1,754	73,932	M-~~~
5	USD//Coin	USDC	\$1.00	0%	0%	0%	3,782	52,014	A
6	Ripple	XRP	\$0.89	2%	7%	10%	2,689	43,019	M
7	Cardano	ADA	\$1	1%	10%	41%	1,850	39,684	
8	Solana	SOL	\$111.35	1%	11%	26%	2,012	36,269	
9	Terra	LUNA	\$95.24	1%	6%	5%	1,605	33,970	
10	Polkadot	DOT	\$23	0%	10%	24%	978	25,436	~~~~

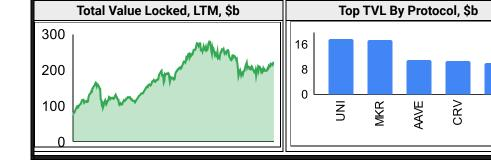
### **Top & Bottom Performers - Top 100 Tokens**

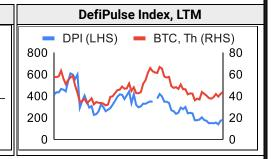
24h		7 Days		30 Days		90 Days		365 Days	
FIL	30%	ZIL	149%	RUNE	176%	WAVES	125%	SHIB	37,904%
EOS	18%	CVX	66%	WAVES	173%	LEO	70%	KICK	15,929%
XRD	16%	HOT	56%	ZIL	171%	ZIL	46%	DREP	7,451%
SHIB	14%	APE	56%	ZEC	90%	RUNE	46%	AXS	1,294%
BUSD	0%	UST	0%	PERP	-2%	HEX	-45%	FLOW	-76%
TUSD	0%	MIM	-1%	KCS	-2%	PERP	-45%	CTC	-79%
UST	0%	OSMO	-6%	CCXX	-39%	SUSHI	-57%	FIL	-80%
ZIL	-8%	JUNO	-17%	SAFEMOON	-48%	SAFEMOON	-58%	ICP	-95%

### **Category Performance**

					, , ,	<u> </u>					
Category	1d	7d	30d	90d	365d	Ecosystem	1d	7d	30d	90d	365d
IoT	1%	48%	52%	-15%	-33%	xDAI	4%	21%	23%	-14%	-44%
Dist. Computing	1%	34%	26%	-21%	-26%	BSC	2%	19%	36%	-12%	-2%
Gaming	1%	27%	22%	-27%	468%	Polkadot	2%	17%	34%	-25%	-56%
Smart Contract	3%	26%	39%	-5%	77%	Polygon	2%	16%	29%	-16%	13%
NFTs	3%	24%	21%	-27%	166%	Solana	4%	15%	36%	-10%	13%
Privacy	0%	24%	53%	3%	-18%	Cosmos	2%	14%	37%	-28%	-9%
DEX / B&L	2%	22%	45%	-19%	-38%	Avalanche	1%	3%	6%	-15%	95%
Meme	3%	21%	13%	-19%	19041%	Terra	2%	2%	0%	-7%	108%
DAOs	2%	16%	28%	-24%	-48%	70% <sub>I</sub>			) ( D.T.(	2 D	
Defi	2%	16%	34%	-19%	-5%	50%		I	-Year Bit	C Dominan	ce
CEXs	1%	10%	11%	4%	128%	30%					

#### Defi



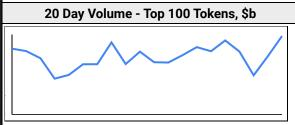




### 鶯GSR Market Update - March 28, 2022

#### **Trading Volume**

Aggregate Volumes by Product, \$b				Top Deriva	tives Excha	anges, \$r	n and b	ps	Top Spot	Exchan	ges, \$m	
	1d	7d	30d	0/I	Exchange	1d Vol	O/I	Mkr	Tkr	Exchange	Score	1d Vol
Spot	68	384	1,540	n/a	Binance	66,852	17,128	2.0	4.0	Binance	9.9	23,797
Perpetuals	112	767	8,810	37	OKX	17,024	1,587	2.0	5.0	Coinbase	8.4	3,678
Futures	1	14	36	1	Bybit	11,365	4,108	-2.5	7.5	FTX	8.2	2,196
Options	0	0	13	0	CoinTiger	10,166	8,484	0.0	0.0	Kraken	7.8	1,073



Top Volur	me, 1d, \$m	Top Volume	e, %20d Avg
USDT	81,429	DGB	867%
BTC	37,780	ZIL	616%
ETH	18,163	VET	532%
BUSD	5,373	HOT	487%
BCH	4,809	FIL	468%

Low Volume	e, %20d Avg
PAX	26%
WAVES	44%
RUNE	53%
BNT	60%
LUNA	61%

#### **Traditional Finance**

		Glob	al Equity	Markets		
	SPX	N100	FTSE	DAX	NIKKEI	HSI
1D	0%	1%	0%	1%	-1%	1%
7D	2%	1%	1%	1%	3%	3%
90D	-5%	-7%	1%	-12%	-3%	-3%
365D	14%	7%	11%	-12%	-5%	-18%



		10-Ye	ar Treas	ury Yields	<b>3</b>	
	US	Brazil	UK	Ger	Japan	HK
Last	2.45%	11.74%	1.65%	0.58%	0.24%	2.28%
1d Chg	-0.042	+0.339	-0.05	+0.0075	-0.009	+-0.051

	Commodities & FX							
	WTI	Gas	Gold	EUR/USD	USD/JPY			
Last	106	5.5	1,935	1.10	123.7			
1d % Chg	-7.18%	-1.39%	-0.96%	-0.05%	+1.36%			

#### **Crypto News**

\$140 Million in Bitcoin Shorts Liquidated As Crypto Market Cap Hits \$2.1 Trillion - Decrypt

S. Korea's SK Square Will Spend \$1.6B on Semiconductors, Blockchain - CoinDesk

Mt. Gox may return Bitcoin worth over \$6 billion, Karpeles says - Forkast News

Bitcoin to \$58K next? A 2019-like 'reversal ascending triangle' hints at more upside for BTC - Cointelegraph

Russian government official calls to legalize mining 'as soon as possible' - Cointelegraph

Coinbase to reportedly buy the \$2.2B Brazilian unicorn behind Mercado Bitcoin - Cointelegraph

Japan plans to tighten crypto exchange regulation to enforce sanctions - Cointelegraph

Ethereum risks 'double-bust' drop despite ETH price rebounding 30% in two weeks - Cointelegraph

First Mover Asia: Crypto Concerns Weigh on Taiwan PC Component Makers' Stocks; Bitcoin Springs to 3-Month High - CoinDesk

What is a cryptocurrency mixer and how does it work? - Cointelegraph

Top 5 cryptocurrencies to watch this week: BTC, ADA, AXS, LINK, FTT - Cointelegraph

NFTs are changing the way photographers create and market content - Cointelegraph

Bitcoin Miner Iris Energy Gets \$71M Equipment Financing From NYDIG - CoinDesk

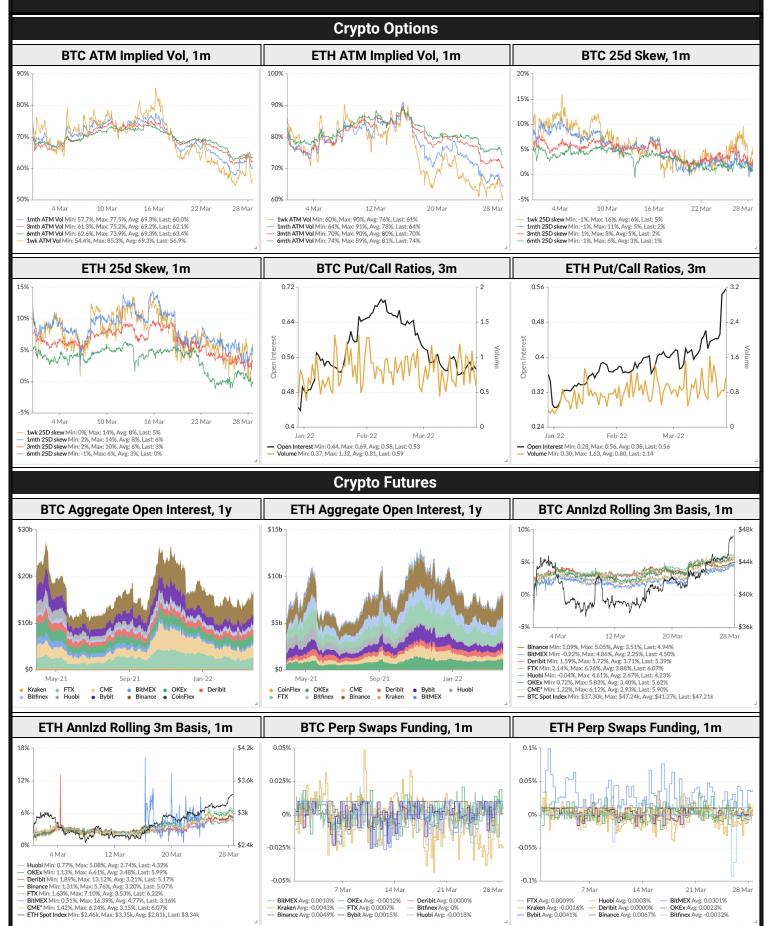
First Mover Americas: Ether Hits 2.5-Month High as Google Search Shows Peak Interest in 'Ethereum Merge' - CoinDesk

Bitcoin Hits Breakeven for First Time in Year as It Blows Past \$47,201 Before Settling Back Down - CoinDesk

Coinbase Said Near Deal to Buy Owner of Brazil's Largest Crypto Exchange: Report - CoinDesk

Crypto Carbon: Can Blockchain Networks Fix Carbon Offsets? - CoinDesk

## ₩GSR Market Update - March 28, 2022





### Market Update - March 28, 2022

#### **About GSR**

GSR is a global leader in digital asset trading, market making, OTC derivatives, and investments. We operate in a culture of excellence and leverage our first-rate reputation, deep relationships and proprietary trading technology to move swiftly and capitalize on market opportunities.

GSR's experienced team brings together decades of institutional trading expertise, while our industry-leading proprietary technology stack anchors everything we do.

Our main service areas are: market making; proprietary and algorithmic trading; client execution; structured products; risk management solutions; and portfolio investments.

For more information or if we can help with anything, please see gsr.io or contact us at gsr@gsr.io.

#### **Required Disclosures**

This material is a product of the GSR Sales and Trading Department. It is not a product of a Research Department, not a research report, and not subject to all of the independence and disclosure standards applicable to research reports prepared pursuant to FINRA or CFTC research rules. This material is not independent of the Firm's proprietary interests, which may conflict with your interests. The Firm trades instruments discussed in this material for its own account. The author may have consulted with the Firm's traders and other personnel, who may have already traded based on the views expressed in this material, may trade contrary to the views expressed in this material, and may have positions in other instruments discussed herein. This material is intended only for institutional investors. Solely for purposes of the CFTC's rules and to the extent this material discusses derivatives, this material is a solicitation for entering into a derivatives transaction and should not be considered to be a derivatives research report.

This material is provided solely for informational purposes, is intended for your use only and does not constitute an offer or commitment, a solicitation of an offer or comment (except as noted for CFTC purposes), or any advice or recommendation, to enter into or conclude any transaction (whether on the indicative terms shown or otherwise), or to provide investment services in any state or country where such an offer or solicitation or provision would be illegal.

Information is based on sources considered to be reliable, but not guaranteed to be accurate or complete. Any opinions or estimates expressed herein reflect a judgment made as of the date of publication, and are subject to change without notice. Trading and investing in digital assets involves significant risks including price volatility and illiquidity and may not be suitable for all investors. GSR will not be liable whatsoever for any direct or consequential loss arising from the use of this Information. Copyright of this Information belongs to GSR. Neither this Information nor any copy thereof may be taken or rented or redistributed, directly or indirectly, without prior written permission of GSR. Not a solicitation to U.S. Entities or individuals for securities in any form. If you are such an entity, you must close this page.

		Sources		
CoinGecko	Santiment	DefiPulse	WoldCoinIndex.com	Yahoo
CoinMarketCap	Skew	TradingView	Investing.com	Google
		DefiLlama		