

| Market Update - March 30, 2022

	Crypto Leaderboard								
Rank	Name	Ticker	Price	1h	24h	7d	24h Vol \$m	MC \$m	1-Year Chart
1	Bitcoin	BTC	\$47,262	0%	-1%	12%	26,053	898,417	~~~~
2	Ethereum	ETH	\$3,402	0%	-2%	15%	16,897	408,967	~~~~~~~~~~~~~~~~~~~~~~~~~~~~~~~~~~~~~~
3	Tether	USDT	\$1.00	0%	0%	0%	67,047	81,607	Mm
4	Binance	BNB	\$438	0%	0%	9%	1,785	73,698	M-~~~
5	USD//Coin	USDC	\$1.00	0%	0%	0%	4,067	52,009	A
6	Ripple	XRP	\$0.87	1%	-2%	3%	2,501	41,650	M
7	Cardano	ADA	\$1.19	0%	-3%	22%	1,466	38,157	~~~~
8	Terra	LUNA	\$106.74	0%	3%	15%	3,178	37,956	
9	Solana	SOL	\$112.06	0%	-1%	24%	2,425	36,429	
10	Avalanche	AVAX	\$93	0%	-2%	10%	1,185	24,786	~~~~

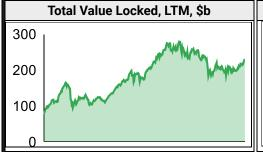
Top & Bottom Performers - Top 100 Tokens

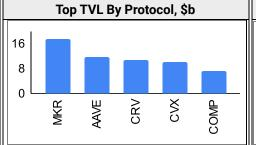
24h		7 Days		30 Days		90 Days		365 Days	
GMT	79%	ZIL	250%	ZIL	262%	WAVES	254%	SHIB	45,650%
ZIL	52%	GMT	155%	WAVES	219%	ZIL	101%	KICK	15,950%
AAVE	29%	VET	62%	RUNE	204%	RUNE	80%	AXS	937%
VET	16%	WAVES	60%	CHZ	65%	LEO	56%	HEX	763%
CVX	-5%	HNT	-3%	MANA	-5%	ALGO	-45%	FLOW	-78%
HEART	-6%	OSMO	-4%	HNT	-6%	HEX	-52%	CTC	-80%
AXS	-6%	LEO	-4%	CCXX	-41%	SUSHI	-58%	FIL	-83%
JUNO	-7%	JUNO	-16%	SAFEMOON	-54%	SAFEMOON	-62%	ICP	-95%

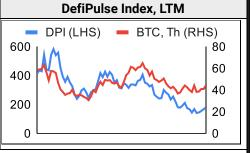
Category Performance

					Jategory I	Citorinance					
Category	1d	7d	30d	90d	365d	Ecosystem	1d	7d	30d	90d	365d
IoT	9%	41%	60%	-11%	-33%	Solana	3%	18%	38%	-13%	-51%
Smart Contract	6%	28%	45%	10%	82%	xDAI	1%	17%	20%	-9%	-5%
Dist. Computing	2%	23%	16%	-21%	-25%	BSC	3%	16%	28%	-22%	-58%
DEX / B&L	3%	23%	47%	-12%	-40%	Polkadot	3%	15%	28%	-1%	24%
Defi	3%	22%	35%	-11%	-3%	Polygon	3%	14%	22%	-6%	13%
DAOs	5%	20%	26%	-17%	-47%	Cosmos	1%	14%	36%	-32%	-16%
NFTs	4%	20%	13%	-22%	117%	Terra	-1%	11%	9%	-5%	119%
Privacy	2%	17%	37%	0%	-24%	Avalanche	1%	4%	4%	-5%	214%
Meme	1%	12%	7%	-17%	22,909%	70%		1	V DT/) Di	
Gaming	2%	12%	9%	-24%	351%	50%		I	-year BTC	C Dominan	ce
CEXs	0%	7%	6%	4%	114%	30%					

Defi





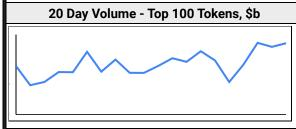




鶯GSR Market Update - March 30, 2022

Trading	ı Vo	lume
ITauling	VU	ullic

Aggrega	ate Volume	es by Pro	oduct, \$b	Top Derivatives Exchanges, \$m and bps				Top Spot Exchanges, \$m				
	1d	7d	30d	0/I	Exchange	1d Vol	O/I	Mkr	Tkr	Exchange	Score	1d Vol
Spot	78	390	1,540	n/a	Binance	72,401	16,314	2.0	4.0	Binance	9.9	27,723
Perpetuals	129	759	8,240	29	OKX	16,328	1,599	2.0	5.0	Coinbase	8.4	3,849
Futures	1	13	36	1	CoinTiger	13,192	8,194	0.0	0.0	FTX	8.2	2,255
Options	0	0	12	0	Bybit	10,477	4,017	-2.5	7.5	Kraken	7.9	1,269

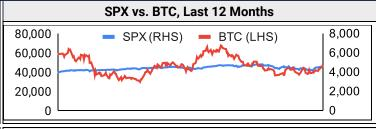


Top Volu	me, 1d, \$m	Top Volume	, %20d Avg
втс	33,248	ZIL	681%
ETH	18,958	AAVE	555%
BUSD	6,265	CHZ	446%
USDC	4,570	COMP	376%
ZIL	4,245	KCS	349%

Low Volume,	%20d Avg
PAX	19%
BTT	48%
CTC	63%
DCR	64%
SAFEMOON	74%

Traditional Finance

	Global Equity Markets								
	SPX	N100	FTSE	DAX	NIKKEI	HSI			
1D	1%	0%	0%	-1%	-1%	1%			
7D	4%	2%	1%	5%	0%	-1%			
90D	-3%	-6%	2%	-8%	-4%	-4%			
365D	17%	7%	11%	-9%	-4%	-18%			



	10-Year Treasury Yields								
	US	Brazil	UK	Ger	Japan	HK			
Last	2.41%	11.14%	1.67%	0.69%	0.21%	2.11%			
1d Chg	+0.011	-0.049	+0.0250	+0.0480	-0.001	-0.188			

	Commodities & FX								
	WTI Gas Gold EUR/USD USD/JPY								
Last	107	5.4	1,923	1.11	121.7				
1d % Chg	+2.	+0.58%	+0.55%	+0.52%	-0.90%				

Crypto News

Bitcoin hits 3-day low as Terra BTC buy-ins dry up below \$48K - Cointelegraph

LUNA hits all-time high as Terra steps up bitcoin backing with \$135 million purchase - CNBC

Hackers take more than \$600 million in cryptocurrency from Ronin blockchain, which powers Axie infinity - The Washington Post

\$540 Million Worth of 'Sleeping Bitcoins' From 2014 Move — BTC Possibly Linked to Cryptsy Theft – Bitcoin News - Bitcoin News

Stronghold Digital's Stock Tanks as Q4 Results Miss Estimates - CoinDesk

Core Scientific strikes digital gold: Revenue up 800%, gross profit up 2500% - Cointelegraph

11 companies form Canadian Web3 Council to advocate for comprehensive crypto strategy - Cointelegraph

Nothing is growing as fast as cryptocurrency': Kyrgyz MP wants national crypto - Cointelegraph

DeFi, Web3, CBDC still unknown for most: Survey - Cointelegraph

MetaMask rolls out Apple Pay integration and other iOS updates - Cointelegraph

Binance launches Binance Bridge 2.0 to integrate CeFi and DeFi - Cointelegraph

MicroStrategy subsidiary will purchase Bitcoin after closing \$205M crypto-collateralized loan - Cointelegraph

Opera's Crypto Browser to Support Solana, Polygon, StarkEx in Web 3 Push - CoinDesk

Visa Program to Help Creatives Build Their Businesses With NFTs - CoinDesk

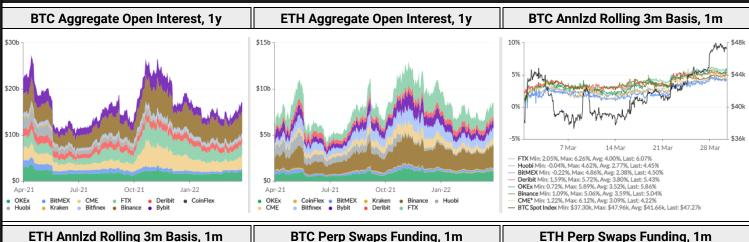
State Regulators Crack Down on Voyager Digital's Crypto Interest Offering - CoinDesk

Jeff Koons' First NFT Project Is a Riff on Crypto's 'Moon' Meme - CoinDesk

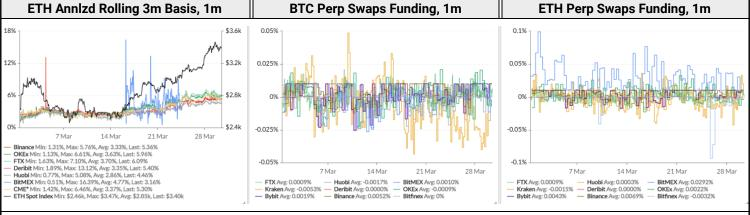
FTX Europe in Talks With British Regulators to Expand Into the UK - CoinDesk

鶯GSR Market Update - March 30, 2022

Crypto Options BTC ATM Implied Vol, 1m ETH ATM Implied Vol, 1m BTC 25d Skew, 1m 15% 10% 70% 60% 22 Mar 14 Mar 14 Mar 6 Mar 14 Mar 30 Ma 1wk ATM Vol Min: 52.4%, Max: 85.3%, Avg: 68.4%, Last: 52.6% 1wk ATM Vol Min: 59%, Max: 90%, Avg: 75%, Last: 59% 1wk 25D skew Min: -1%, Max: 16%, Avg: 6%, Last: 7% 1mth ATM Vol Min: 57.7%, Max: 77.5%, Avg: 68.7%, Last: 58.6% 3mth ATM Vol Min: 60.4%, Max: 75.2%, Avg: 68.7%, Last: 61.1% 6mth ATM Vol Min: 62.6%, Max: 73.9%, Avg: 69.0%, Last: 63.7% 1mth ATM Vol Min: 64%, Max: 91%, Avg: 77%, Last: 65% 3mth ATM Vol Min: 70%, Max: 90%, Avg: 79%, Last: 70% 6mth ATM Vol Min: 74%, Max: 89%, Avg: 81%, Last: 75% 1mth 25D skew Min: -1%, Max: 11%, Avg: 5%, Last: 6% 6mth 25D skew Min: -1%, Max: 6%, Avg: 3%, Last: 1% ETH 25d Skew, 1m BTC Put/Call Ratios, 3m ETH Put/Call Ratios, 3m 0.48 0.32 1wk 25D skew Min: 0%, Max: 14%, Avg: 7%, Last: 7% 1mth 25D skew Min: 2%, Max: 14%, Avg: 8%, Last: 109 3mth 25D skew Min: 2%, Max: 10%, Avg: 6%, Last: 6% 6mth 25D skew Min: -1%, Max: 6%, Avg: 3%, Last: 2% Open Interest Min: 0.48, Max: 0.69, Avg: 0.58, Last: 0.54 Volume Min: 0.37, Max: 1.32, Avg: 0.81, Last: 0.66 Open Interest Min: 0.28, Max: 0.57, Avg: 0.39, Last: 0.57 Volume Min: 0.30, Max: 1.63, Avg: 0.81, Last: 0.95



Crypto Futures





Market Update - March 30, 2022

About GSR

GSR is a global leader in digital asset trading, market making, OTC derivatives, and investments. We operate in a culture of excellence and leverage our first-rate reputation, deep relationships and proprietary trading technology to move swiftly and capitalize on market opportunities.

GSR's experienced team brings together decades of institutional trading expertise, while our industry-leading proprietary technology stack anchors everything we do.

Our main service areas are: market making; proprietary and algorithmic trading; client execution; structured products; risk management solutions; and portfolio investments.

For more information or if we can help with anything, please see gsr.io or contact us at gsr@gsr.io.

Required Disclosures

This material is a product of the GSR Sales and Trading Department. It is not a product of a Research Department, not a research report, and not subject to all of the independence and disclosure standards applicable to research reports prepared pursuant to FINRA or CFTC research rules. This material is not independent of the Firm's proprietary interests, which may conflict with your interests. The Firm trades instruments discussed in this material for its own account. The author may have consulted with the Firm's traders and other personnel, who may have already traded based on the views expressed in this material, may trade contrary to the views expressed in this material, and may have positions in other instruments discussed herein. This material is intended only for institutional investors. Solely for purposes of the CFTC's rules and to the extent this material discusses derivatives, this material is a solicitation for entering into a derivatives transaction and should not be considered to be a derivatives research report.

This material is provided solely for informational purposes, is intended for your use only and does not constitute an offer or commitment, a solicitation of an offer or comment (except as noted for CFTC purposes), or any advice or recommendation, to enter into or conclude any transaction (whether on the indicative terms shown or otherwise), or to provide investment services in any state or country where such an offer or solicitation or provision would be illegal.

Information is based on sources considered to be reliable, but not guaranteed to be accurate or complete. Any opinions or estimates expressed herein reflect a judgment made as of the date of publication, and are subject to change without notice. Trading and investing in digital assets involves significant risks including price volatility and illiquidity and may not be suitable for all investors. GSR will not be liable whatsoever for any direct or consequential loss arising from the use of this Information. Copyright of this Information belongs to GSR. Neither this Information nor any copy thereof may be taken or rented or redistributed, directly or indirectly, without prior written permission of GSR. Not a solicitation to U.S. Entities or individuals for securities in any form. If you are such an entity, you must close this page.

		Sources		
CoinGecko	Santiment	DefiPulse	WoldCoinIndex.com	Yahoo
CoinMarketCap	Skew	TradingView	Investing.com	Google
		DefiLlama		