

Market Update - April 1, 2022

	Crypto Leaderboard								
Rank	Name	Ticker	Price	1h	24h	7d	24h Vol \$m	MC \$m	1-Year Chart
1	Bitcoin	BTC	\$45,480	1%	-4%	4%	34,797	863,787	~~~~
2	Ethereum	ETH	\$3,342	2%	-2%	8%	19,478	401,164	~~~~~~~~~~~~~~~~~~~~~~~~~~~~~~~~~~~~~~
3	Tether	USDT	\$1.00	0%	0%	0%	81,427	82,020	V~~~~
4	Binance	BNB	\$435	1%	-2%	5%	2,565	73,214	M
5	USD//Coin	USDC	\$1.00	0%	0%	1%	4,995	51,792	L
6	Solana	SOL	\$128.88	5%	3%	26%	4,204	41,921	M
7	Ripple	XRP	\$0.82	0%	-4%	-3%	3,329	39,414	
8	Terra	LUNA	\$103.44	2%	-4%	10%	2,450	36,678	~~~~
9	Cardano	ADA	\$1.14	1%	-6%	1%	1,833	36,455	
10	Avalanche	AVAX	\$94	2%	-5%	8%	1,828	25,282	~~~~

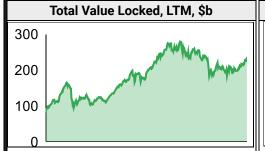
Top & Bottom Performers - Top 100 Tokens

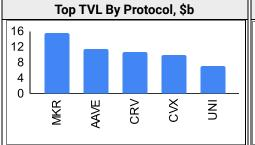
24h		7 Days		30 Days		90 Days		365 Days	
GMT	19%	GMT	305%	ZIL	365%	WAVES	267%	KICK	6,622%
AAVE	9%	ZIL	298%	WAVES	209%	ZIL	162%	AXS	1,023%
FTM	6%	WAVES	71%	RUNE	110%	PRIV	68%	HEX	763%
SOL	3%	AAVE	42%	SNX	76%	RUNE	54%	SOL	553%
FIL	-8%	HNT	-8%	MANA	-7%	AMP	-46%	FLOW	-79%
LRC	-8%	AXS	-8%	CCXX	-9%	XDC	-46%	CTC	-81%
ONE	-8%	HEART	-12%	ATOM	-12%	SUSHI	-52%	FIL	-87%
GRT	-10%	JUNO	-13%	SAFEMOON	-55%	SAFEMOON	-75%	ICP	-96%

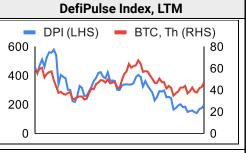
Category Performance

					outegory i	criormanoc					
Category	1d	7d	30d	90d	365d	Ecosystem	1d	7d	30d	90d	365d
IoT	1%	31%	37%	-18%	-39%	BSC	2%	22%	36%	-12%	-51%
Smart Contract	0%	28%	42%	5%	80%	Solana	0%	20%	35%	-18%	-7%
DEX / B&L	1%	21%	39%	-16%	-44%	Polkadot	-1%	16%	29%	-24%	-60%
DAOs	2%	19%	22%	-21%	-53%	xDAI	-1%	13%	16%	-3%	45%
Dist. Computing	-1%	18%	19%	-25%	-39%	Polygon	1%	12%	19%	-16%	4%
Defi	1%	16%	27%	-17%	-10%	Cosmos	0%	10%	26%	-33%	-19%
Privacy	1%	9%	22%	-8%	-32%	Terra	-1%	6%	-2%	-17%	109%
Meme	-1%	5%	0%	-23%	25,461%	Avalanche	-2%	0%	6%	-9%	114%
NFTs	-2%	3%	9%	-29%	130%	70% _I		-	\/ DT/	2 D i	
CEXs	0%	2%	3%	-1%	94%	50%		1	-year BTC	C Dominan	ce
Gaming	-1%	0%	8%	-30%	382%	30%			•		

Defi





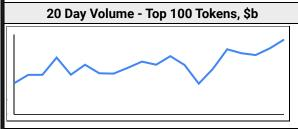




鶯GSR Market Update - April 1, 2022

Trading Volume

Aggrega	ate Volume	Top Derivatives Exchanges, \$m and bps				Top Spot Exchanges, \$m						
	1d	7d	30d	0/I	Exchange	1d Vol	O/I	Mkr	Tkr	Exchange	Score	1d Vol
Spot	90	419	1,550	n/a	Binance	88,041	16,212	2.0	4.0	Binance	9.9	33,013
Perpetuals	150	738	6,890	35	OKX	17,468	1,621	2.0	5.0	Coinbase	8.4	4,557
Futures	1	10	34	1	Bybit	15,088	3,907	-2.5	7.5	FTX	8.3	2,954
Options	0	0	8	0	CoinTiger	12,743	7,559	0.0	0.0	Kraken	8.0	1,491



-				
	Top Volu	me, 1d, \$m	Top Volume,	, %20d Avg
	USDT	103,346	ZIL	443%
	BTC	41,823	THETA	274%
	ETH	20,532	SNX	244%
	BUSD	7,690	WAVES	241%
	ZIL	5,801	SUSHI	199%

	Low Volume,	%20d Avg
	PRIV	0%
	СТС	40%
	OKB	61%
	PAX	67%
l	DCR	68%

Traditional Finance

	Global Equity Markets									
	SPX N100 FTSE DAX NIKKEI HSI									
1D	-2%	1%	0%	0%	-1%	0%				
7D	0%	1%	1%	-1%	-1%	3%				
90D	-6%	-7%	0%	-13%	-6%	-2%				
1D 7D 90D 365D	13%	6%	12%	-15%	-7%	-18%				



	10-Year Treasury Yields								
	US	Brazil	UK	Ger	Japan	HK			
Last	2.42%	11.20%	1.67%	0.59%	0.22%	2.21%			
1d Chg	+0.094	-0.434	+0.0530	+0.0315	0.001	+-0.051			

Commodities & FX										
	WTI Gas Gold EUR/USD USD/JPY									
Last	99	5.5	1,931	1.11	122.8					
1d % Chg	1d % Chg -1.00% -2.06% -0.94% -0.13% +0.90%									

Crypto News

Galaxy Digital delays BitGo acquisition to later on in 2022 - Cointelegraph

Binance wins dismissal of class action over 2018 tokens that tanked - Cointelegraph

Crypto industry fires back after EU vote to block 'unhosted' wallets - Cointelegraph

Bank of Japan official calls for G7 nations to adopt common crypto regulations - Cointelegraph

Chiliz launches public testnet for its new layer-1 blockchain - Cointelegraph

Circle selects BNY Mellon as custodian for USDC reserves - Cointelegraph

U.S. Adds 431K Jobs in March, as Unemployment Rate Nears Pre-Pandemic Level - CoinDesk

Indonesia to Charge 0.1% Tax on Crypto Transactions, Investments: Report - CoinDesk

Citi Sees Metaverse Economy as Large as \$13T by 2030 - CoinDesk

Elizabeth Warren Calls for US to Create a CBDC - CoinDesk

Newly Introduced Bill Aims to Bring Transparency to the Stablecoin Marketplace - CoinDesk

OpenSea Exec Who Quit After 'Insider Trading' Scandal Is Back With NFT Platform - CoinDesk

What Netflix's QuadrigaCX Documentary Gets Right - and Wrong - About One of Crypto's Worst Scandals - CoinDesk

Wall Street Watchdog Cautions Banks on Trading Crypto Derivatives - CoinDesk

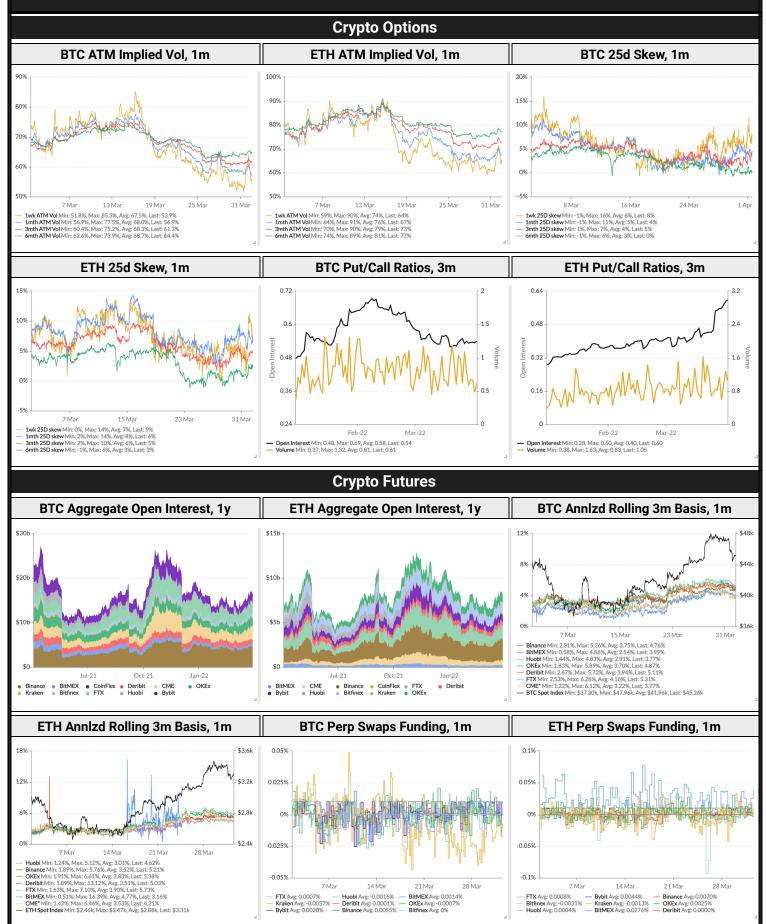
I'm Not Anti-Crypto, Says Architect of Controversial EU Money Laundering Proposal - CoinDesk

Kazakhstan Looks to Bring Crypto Exchanges to AIFC Hub - CoinDesk

BAYC Says Discord Briefly Compromised, Tells Users to Avoid Discord for Minting APE NFTs - CoinDesk



Market Update - April 1, 2022





Market Update - April 1, 2022

About GSR

GSR is a global leader in digital asset trading, market making, OTC derivatives, and investments. We operate in a culture of excellence and leverage our first-rate reputation, deep relationships and proprietary trading technology to move swiftly and capitalize on market opportunities.

GSR's experienced team brings together decades of institutional trading expertise, while our industry-leading proprietary technology stack anchors everything we do.

Our main service areas are: market making; proprietary and algorithmic trading; client execution; structured products; risk management solutions; and portfolio investments.

For more information or if we can help with anything, please see gsr.io or contact us at gsr@gsr.io.

Required Disclosures

This material is a product of the GSR Sales and Trading Department. It is not a product of a Research Department, not a research report, and not subject to all of the independence and disclosure standards applicable to research reports prepared pursuant to FINRA or CFTC research rules. This material is not independent of the Firm's proprietary interests, which may conflict with your interests. The Firm trades instruments discussed in this material for its own account. The author may have consulted with the Firm's traders and other personnel, who may have already traded based on the views expressed in this material, may trade contrary to the views expressed in this material, and may have positions in other instruments discussed herein. This material is intended only for institutional investors. Solely for purposes of the CFTC's rules and to the extent this material discusses derivatives, this material is a solicitation for entering into a derivatives transaction and should not be considered to be a derivatives research report.

This material is provided solely for informational purposes, is intended for your use only and does not constitute an offer or commitment, a solicitation of an offer or comment (except as noted for CFTC purposes), or any advice or recommendation, to enter into or conclude any transaction (whether on the indicative terms shown or otherwise), or to provide investment services in any state or country where such an offer or solicitation or provision would be illegal.

Information is based on sources considered to be reliable, but not guaranteed to be accurate or complete. Any opinions or estimates expressed herein reflect a judgment made as of the date of publication, and are subject to change without notice. Trading and investing in digital assets involves significant risks including price volatility and illiquidity and may not be suitable for all investors. GSR will not be liable whatsoever for any direct or consequential loss arising from the use of this Information. Copyright of this Information belongs to GSR. Neither this Information nor any copy thereof may be taken or rented or redistributed, directly or indirectly, without prior written permission of GSR. Not a solicitation to U.S. Entities or individuals for securities in any form. If you are such an entity, you must close this page.

		Sources		
CoinGecko	Santiment	DefiPulse	WoldCoinIndex.com	Yahoo
CoinMarketCap	Skew	TradingView	Investing.com	Google
		DefiLlama		