

# 

|      | Crypto Leaderboard |        |          |     |     |      |             |         |  |
|------|--------------------|--------|----------|-----|-----|------|-------------|---------|--|
| Rank | Name               | Ticker | Price    | 1h  | 24h | 7d   | 24h Vol \$m | MC \$m  | 1-Year Chart                           |
| 1    | Bitcoin            | BTC    | \$41,001 | -1% | -4% | -12% | 24,159      | 778,808 | ~~~~~                                  |
| 2    | Ethereum           | ETH    | \$3,038  | -1% | -6% | -14% | 16,901      | 365,575 | ~~~~~~~~~~~~~~~~~~~~~~~~~~~~~~~~~~~~~~ |
| 3    | Tether             | USDT   | \$1.00   | 0%  | 0%  | 0%   | 53,978      | 82,427  | Mmmy                                   |
| 4    | Binance            | BNB    | \$402    | -1% | -5% | -10% | 1,892       | 67,586  | 1                                      |
| 5    | USD//Coin          | USDC   | \$1.00   | 0%  | 0%  | -1%  | 4,158       | 50,968  |  |
| 6    | Ripple             | XRP    | \$0.71   | -1% | -6% | -16% | 2,982       | 34,000  |  |
| 7    | Solana             | SOL    | \$102.68 | -1% | -7% | -25% | 1,804       | 33,542  | W                                      |
| 8    | Terra              | LUNA   | \$86.81  | 0%  | -7% | -23% | 2,590       | 30,683  |  |
| 9    | Cardano            | ADA    | \$0.95   | -2% | -8% | -20% | 996         | 30,411  | ~~~~                                   |
| 10   | Avalanche          | AVAX   | \$76     | -1% | -9% | -22% | 906         | 20,159  | ~~~~                                   |

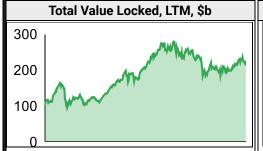
### **Top & Bottom Performers - Top 100 Tokens**

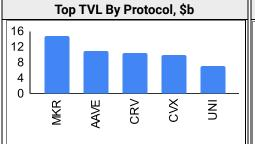
| 24h   |      | 7 Days |      | 30 Days  |      | 90 Days  |      | 365 Days |         |
|-------|------|--------|------|----------|------|----------|------|----------|---------|
| GMT   | 9%   | XCN    | 9%   | PRIV     | 608% | ZIL      | 102% | SHIB     | 22,005% |
| ZIL   | 4%   | USDN   | 5%   | ZIL      | 200% | LEO      | 58%  | KICK     | 3,521%  |
| USDN  | 1%   | XMR    | 2%   | NEAR     | 49%  | WAVES    | 54%  | HEX      | 542%    |
| UST   | 0%   | CDAI   | 0%   | ETC      | 45%  | RUNE     | 31%  | AXS      | 532%    |
| FXS   | -13% | AXS    | -31% | CCXX     | -15% | SUSHI    | -54% | FLOW     | -84%    |
| RUNE  | -13% | AAVE   | -33% | WAVES    | -19% | PERP     | -55% | CTC      | -84%    |
| MINA  | -14% | SNX    | -37% | BTT      | -29% | ONE      | -60% | FIL      | -89%    |
| HEART | -17% | WAVES  | -54% | SAFEMOON | -64% | SAFEMOON | -91% | ICP      | -97%    |

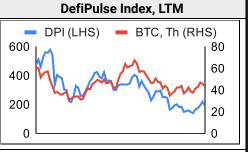
#### **Category Performance**

|                 |     |      |     |      | butcgory i | Cironnanoc |      |          |           |           |      |
|-----------------|-----|------|-----|------|------------|------------|------|----------|-----------|-----------|------|
| Category        | 1d  | 7d   | 30d | 90d  | 365d       | Ecosystem  | 1d   | 7d       | 30d       | 90d       | 365d |
| Meme            | -5% | -8%  | 14% | -12% | 11,048%    | Avalanche  | -3%  | -11%     | 3%        | -16%      | -66% |
| CEXs            | -3% | -9%  | 5%  | 2%   | 28%        | Cosmos     | -6%  | -18%     | 16%       | -16%      | -26% |
| Privacy         | -7% | -16% | 9%  | -13% | -54%       | Polygon    | -6%  | -18%     | 13%       | -27%      | -65% |
| NFTs            | -7% | -20% | 1%  | -31% | 46%        | Polkadot   | -6%  | -19%     | 21%       | -27%      | -29% |
| Gaming          | -7% | -21% | 2%  | -33% | 193%       | Terra      | -10% | -19%     | -13%      | -16%      | -6%  |
| Smart Contract  | -6% | -22% | 18% | -14% | 22%        | BSC        | -5%  | -20%     | 24%       | -37%      | -39% |
| Defi            | -7% | -23% | 15% | -22% | -22%       | xDAI       | -7%  | -21%     | 10%       | 0%        | 109% |
| Dist. Computing | -6% | -23% | 3%  | -33% | -64%       | Solana     | -7%  | -24%     | 11%       | -8%       | 69%  |
| DEX / B&L       | -7% | -23% | 19% | -22% | -60%       | 70%        |      |          | \/ DT/    |           |      |
| DAOs            | -7% | -23% | 13% | -25% | -62%       | 50%        |      | <u> </u> | -year BTC | C Dominan | ce   |
| IoT             | -8% | -25% | 17% | -25% | -66%       | 30%        |      |          |           |           |      |

### Defi





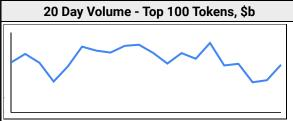




## 鶯GSR Market Update - April 11, 2022

#### **Trading Volume**

| Aggregate Volumes by Product, \$b |     |     |       |     | Top Derivatives Exchanges, \$m and bps |        |        |      | Top Spot Exchanges, \$m |          |       |        |
|-----------------------------------|-----|-----|-------|-----|--|--------|--------|------|-------------------------|----------|-------|--------|
|                                   | 1d  | 7d  | 30d   | 0/I | Exchange                               | 1d Vol | O/I    | Mkr  | Tkr                     | Exchange | Score | 1d Vol |
| Spot                              | 50  | 373 | 1,520 | n/a | Binance                                | 56,851 | 14,628 | 2.0  | 4.0                     | Binance  | 9.9   | 16,055 |
| Perpetuals                        | 129 | 725 | 4,000 | 32  | Bybit                                  | 10,989 | 4,826  | -2.5 | 7.5                     | FTX      | 8.3   | 1,720  |
| Futures                           | 1   | 6   | 31    | 2   | OKX                                    | 8,596  | 3,837  | 2.0  | 5.0                     | Coinbase | 8.3   | 2,213  |
| Options                           | 0   | 0   | 0     | 0   | CoinTiger                              | 8,078  | 7,289  | 0.0  | 0.0                     | Kraken   | 7.9   | 777    |



| Top Volui | me, 1d, \$m | Top Volume | , %20d Avg |
|-----------|-------------|------------|------------|
| USDT      | 63,787      | XMR        | 192%       |
| BTC       | 28,116      | CCXX       | 173%       |
| ETH       | 17,509      | HBTC       | 152%       |
| BUSD      | 4,251       | UST        | 133%       |
| BCH       | 4,188       | NEXO       | 130%       |

| Low Volume | e, %20d Avg |
|------------|-------------|
| PRIV       | 2%          |
| BTG        | 26%         |
| DGB        | 31%         |
| SC         | 32%         |
| BTT        | 37%         |

#### **Traditional Finance**

|      | Global Equity Markets |      |      |      |        |      |  |  |
|------|-----------------------|------|------|------|--------|------|--|--|
|      | SPX                   | N100 | FTSE | DAX  | NIKKEI | HSI  |  |  |
| 1D   | 0%                    | 0%   | -1%  | -1%  | -1%    | -3%  |  |  |
| 7D   | -3%                   | -3%  | 1%   | -3%  | -3%    | -6%  |  |  |
| 90D  | -5%                   | -8%  | 2%   | -15% | -7%    | -8%  |  |  |
| 365D | 8%                    | 4%   | 11%  | -17% | -9%    | -19% |  |  |



|        | 10-Year Treasury Yields |        |         |         |        |         |  |
|--------|-------------------------|--------|---------|---------|--------|---------|--|
|        | US                      | Brazil | UK      | Ger     | Japan  | HK      |  |
| Last   | 2.75%                   | 11.81% | 1.83%   | 0.80%   | 0.24%  | 2.74%   |  |
| 1d Chg | +0.036                  | +0.000 | +0.0740 | +0.0910 | -0.001 | +-0.054 |  |

|          | Commodities & FX                            |     |       |      |       |  |  |  |  |
|----------|---|-----|-------|------|-------|--|--|--|--|
|          | WTI Gas Gold EUR/USD USD/JPY                |     |       |      |       |  |  |  |  |
| Last     | 94  | 6.6 | 1,964 | 1.09 | 125.5 |  |  |  |  |
| 1d % Chg | 1d % Chg -3.94% +4.52% +0.94% +0.22% +0.95% |     |       |      |       |  |  |  |  |

#### **Crypto News**

New York Senate Authorizes NYDFS to 'Assess' Crypto Companies - CoinDesk

Bitcoin Spot ETF Imminent? SEC Rule Change Could Be Key - Bitcoinist

Crypto Industry Helps Write, and Pass, Its Own Agenda in State Capitols - The New York Times

Axie Infinity sees 'no signs of buyers' as AXS price tumbles 30% in two weeks - Cointelegraph

Cathie Wood's Ark Invest dumps PayPal, favoring Bitcoin-friendly Cash App - Cointelegraph

Content creators introducing a new paradigm with NFTs - Cointelegraph

Multiple Indian Official Twitter Accounts Hacked, NFT Content Posted - CoinDesk

Twitter CEO Says Elon Musk Will Not Join Board - CoinDesk

Luna Foundation Treasury Holds Almost 40,000 BTC After Weekend Purchase - CoinDesk

Binance Gets In-Principle Approval to Operate as Crypto Broker-Dealer in Abu Dhabi - CoinDesk

UPI Was Central to Coinbase India Launch, Now the Crypto Exchange Says It's 'Unavailable' - CoinDesk

Former Citi Digital Asset Execs Launch Crypto-Focused Fund - CoinDesk

GOP Policy Arm Releases Paper Exploring Benefits, Risks of Crypto - CoinDesk

Wax Studio's Blockchain Brawlers Game Earns \$357M in First Week - CoinDesk

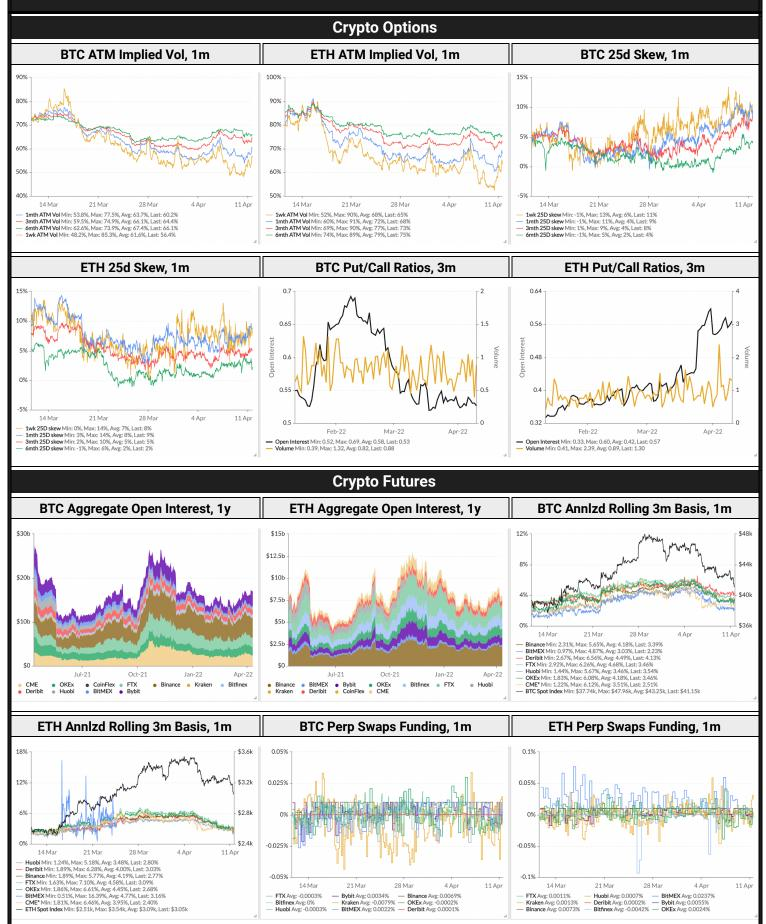
Don't Expect Carefully Researched Crypto Regulations - CoinDesk

The Meaning of Miami's Castrated Bitcoin Bull - CoinDesk

Ukraine Crisis Is Not Propelling Crypto Market Activity, Blockchain Data Shows - CoinDesk



# 鶯GSR Market Update - April 11, 2022





## Market Update - April 11, 2022

#### **About GSR**

GSR is a global leader in digital asset trading, market making, OTC derivatives, and investments. We operate in a culture of excellence and leverage our first-rate reputation, deep relationships and proprietary trading technology to move swiftly and capitalize on market opportunities.

GSR's experienced team brings together decades of institutional trading expertise, while our industry-leading proprietary technology stack anchors everything we do.

Our main service areas are: market making; proprietary and algorithmic trading; client execution; structured products; risk management solutions; and portfolio investments.

For more information or if we can help with anything, please see gsr.io or contact us at gsr@gsr.io.

#### **Required Disclosures**

This material is a product of the GSR Sales and Trading Department. It is not a product of a Research Department, not a research report, and not subject to all of the independence and disclosure standards applicable to research reports prepared pursuant to FINRA or CFTC research rules. This material is not independent of the Firm's proprietary interests, which may conflict with your interests. The Firm trades instruments discussed in this material for its own account. The author may have consulted with the Firm's traders and other personnel, who may have already traded based on the views expressed in this material, may trade contrary to the views expressed in this material, and may have positions in other instruments discussed herein. This material is intended only for institutional investors. Solely for purposes of the CFTC's rules and to the extent this material discusses derivatives, this material is a solicitation for entering into a derivatives transaction and should not be considered to be a derivatives research report.

This material is provided solely for informational purposes, is intended for your use only and does not constitute an offer or commitment, a solicitation of an offer or comment (except as noted for CFTC purposes), or any advice or recommendation, to enter into or conclude any transaction (whether on the indicative terms shown or otherwise), or to provide investment services in any state or country where such an offer or solicitation or provision would be illegal.

Information is based on sources considered to be reliable, but not guaranteed to be accurate or complete. Any opinions or estimates expressed herein reflect a judgment made as of the date of publication, and are subject to change without notice. Trading and investing in digital assets involves significant risks including price volatility and illiquidity and may not be suitable for all investors. GSR will not be liable whatsoever for any direct or consequential loss arising from the use of this Information. Copyright of this Information belongs to GSR. Neither this Information nor any copy thereof may be taken or rented or redistributed, directly or indirectly, without prior written permission of GSR. Not a solicitation to U.S. Entities or individuals for securities in any form. If you are such an entity, you must close this page.

|               |           | Sources     |                   |        |
|---------------|-----------|-------------|-------------------|--------|
| CoinGecko     | Santiment | DefiPulse   | WoldCoinIndex.com | Yahoo  |
| CoinMarketCap | Skew      | TradingView | Investing.com     | Google |
|               |           | DefiLlama   |                   |        |
|               |           |             |                   |        |