

Market Update – June 21, 2022

	Crypto Leaderboard								
Rank	Name	Ticker	Price	1h	24h	7d	24h Vol \$m	MC \$m	1-Year Chart
1	Bitcoin	ВТС	\$21,051	0%	3%	-7%	26,010	400,861	
2	Ethereum	ETH	\$1,146	0%	2%	-5%	16,341	138,793	~~~~~
3	Tether	USDT	\$1.00	0%	0%	0%	44,603	67,408	
4	USD Coin	USDC	\$1.00	0%	0%	0%	4,993	55,834	many man
5	BNB	BNB	\$221	0%	3%	-1%	1,173	36,066	~~~~~~~~~~~~~~~~~~~~~~~~~~~~~~~~~~~~~~
6	Binance	BUSD	\$1.00	0%	0%	-1%	4,748	17,149	~~~~~~~~~~~~~~~~~~~~~~~~~~~~~~~~~~~~~~
7	Cardano	ADA	\$0.50	0%	0%	8%	875	16,809	~~~~~
8	Ripple	XRP	\$0.33	0%	1%	5%	1,131	15,831	~~~~~
9	Solana	SOL	\$37.15	-1%	4%	32%	1,878	12,743	~~~~
10	Polkadot	DOT	\$7.99	0%	1%	14%	377	8,987	

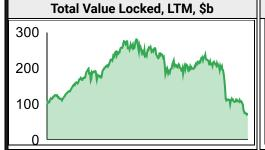
Top & Bottom Performers - Top 100 Tokens

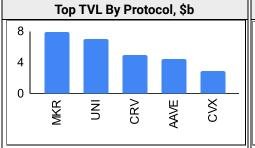
24h		7 Days		30 Days		90 Days		365 Days	
CEL	52%	CEL	325%	TITAN	72%	TITAN	264%	SAND	414%
TITAN	29%	TITAN	88%	CEL	59%	XCN	29%	AXS	366%
WAVES	23%	SNX	68%	HNT	34%	GMT	5%	LEO	117%
ZIL	20%	EGLD	47%	BSV	26%	CDAI	0%	MANA	85%
HNT	-2%	KCS	-8%	BIT	-47%	KLAY	-78%	ICP	-83%
FLEX	-2%	XMR	-9%	NEXO	-48%	FTM	-79%	AMP	-86%
BIT	-3%	DFI	-24%	FLOW	-49%	AVAX	-80%	FIL	-88%
BCH	-4%	XCN	-38%	DFI	-60%	WAVES	-82%	TFUEL	-88%

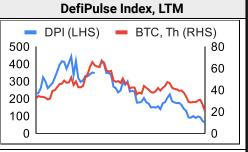
Category Performance

	Category i errormance										
Category	1d	7d	30d	90d	365d	Ecosystem	1d	7d	30d	90d	365d
DAOs	5%	13%	-27%	-59%	-66%	Avalanche	4%	11%	-28%	-62%	-53%
Smart Contract	4%	10%	-25%	-64%	-45%	Solana	5%	10%	-25%	-61%	-58%
DEX / B&L	3%	10%	-30%	-62%	-67%	Polygon	4%	9%	-24%	-62%	-24%
NFTs	4%	9%	-31%	-59%	86%	BSC	2%	7%	-21%	-58%	-52%
Meme	9%	8%	-34%	-64%	111%	Polkadot	3%	6%	-23%	-62%	-62%
Gaming	4%	7%	-32%	-59%	204%	Gnosis Chain	4%	4%	-30%	-67%	-61%
DeFi	4%	7%	-33%	-65%	-69%	Terra	2%	1%	-40%	-95%	-97%
IoT	3%	6%	-13%	-55%	12%	Cosmos	3%	0%	-38%	-73%	-58%
Privacy	3%	2%	-31%	-58%	-60%	70%			\/ DT/	. D	
Dist. Computing	2%	0%	-22%	-64%	-61%	50%		· ·	-year BTC	C Dominan	ce
CEXs	2%	-1%	-21%	-42%	29%	30%					

DeFi





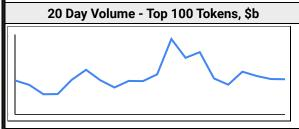




Market Update - June 21, 2022

Trading Volume

Aggrega	ate Volume	Top Derivatives Exchanges, \$m and bps				Top Spot Exchanges, \$m						
	1d	7d	30d	O/I	Exchange	1d Vol	O/I	Mkr	Tkr	Exchange	Score	1d Vol
Spot	35	356	860	n/a	Binance	56,895	17,664	2.0	4.0	Binance	9.9	12,734
Perpetuals	75	777	1,900	16	OKX	18,497	2,845	2.0	5.0	FTX	8.5	2,557
Futures	1	11	28	1	BitCoke	12,580	783	2.0	4.0	Coinbase	8.2	1,599
Options	0	0	0	0	Bybit	10,732	2,471	-2.5	7.5	Kraken	7.8	666

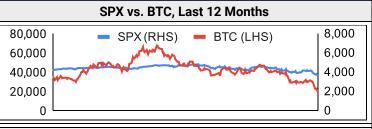


Avg
1%
3%
3%
2%
2%

Low Volum	e, %20d Avg
XAUT	6%
OKB	20%
XCN	21%
FEI	31%
STETH	41%

Traditional Finance

Global Equity Markets* US US Grwth UK Germany Japan HK 1D 0% 1% -2% 1% -1% 0% 7D -2% 0% -1% 0% -2% -1%											
1D 0% 1% -2% 1% -1% 0% 7D -2% 0% -1% 0% -2% -1%		Global Equity Markets*									
7D -2% 0% -1% 0% -2% -1%		US	US Grwth	UK	Germany	Japan	HK				
	1D	0%	1%	-2%	1%	-1%	0%				
	7D	-2%	0%	-1%	0%	-2%	-1%				
90D -17% -22% -13% -16% -16% -8%	90D	-17%	-22%	-13%	-16%	-16%	-8%				
365D -13% -20% -12% -32% -23% -21%	365D	-13%	-20%	-12%	-32%	-23%	-21%				



	10-Year Treasury Yields									
US Brazil UK Germany Japan H										
Last	3.29%	12.72%	2.65%	1.76%	0.33%	3.19%				
1d Chg	+0.047	0	+0.0405	+0.0085	+0.097	-0.058				

	Commodities & FX										
	WTI Gas Gold EUR/USD USD/JPY										
Last	110	6.7	1,840	1.05	136.2						
1d % Chg	+1.96%	+0.31%	-0.05%	+0.37%	+0.83%						

Crypto News

MoonPay officially launches utility NFT minting service HyperMint - The Block

ProShares launches first US ETF to bet on bitcoin's decline - The Block

Bancor DEX pauses impermanent loss protection amid market instability - The Block

Metaverse building company LandVault, gaming advertiser Admix announce merger - The Block

Korea bars Terra developers from leaving the country: JTBC News - The Block

Bybit becomes latest crypto exchange to cut staff amid market slide - The Block

Iran cuts electricity to licensed crypto miners: Bloomberg - The Block

New Solend vote invalidates governance decision to take over whale account - The Block

Bitcoin S2F model gives false sense of certainty, says Vitalik Buterin - Cointelegraph

Bitpanda cryptocurrency exchange scores registration in Spain - Cointelegraph

Huobi crypto exchange wins licenses in Dubai and New Zealand as Thai affiliate closes - Cointelegraph

Cloudflare outage affects multiple crypto exchanges - Cointelegraph

Ukraine sells CryptoPunks NFT donation for 90 ETH, worth over \$100K - Cointelegraph

Crypto lending platform Babel Finance reaches counterparty debt agreement - Cointelegraph

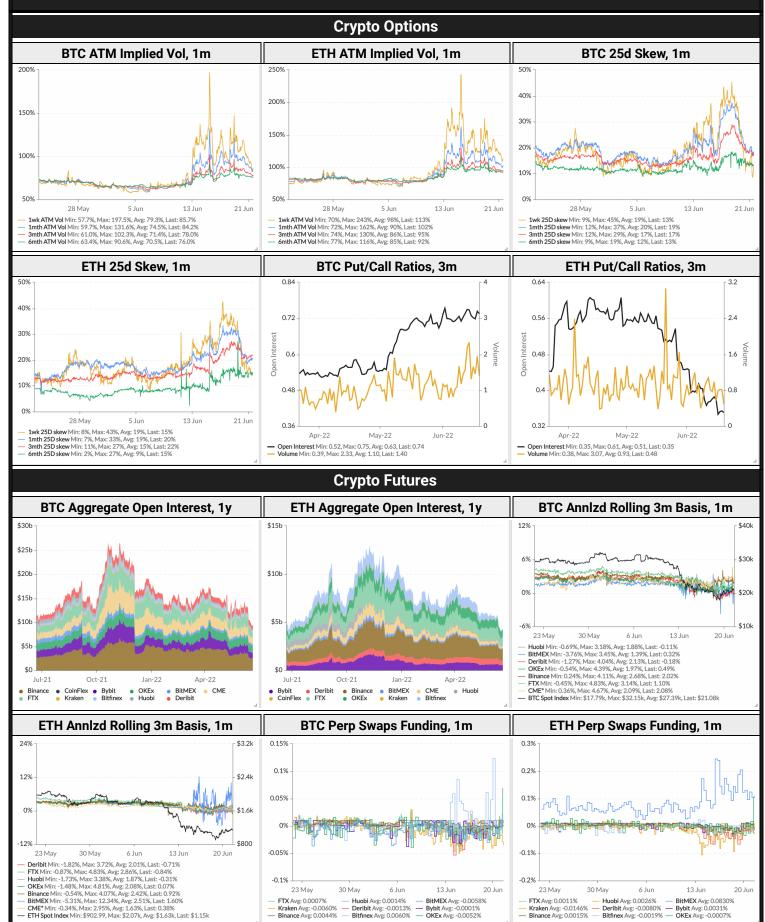
China's WeChat bans crypto and NFT-related accounts - Cointelegraph

Ethereum testnet Beacon Chain launched and ready for trial merge - Cointelegraph

HM Treasury changes course on collecting data around unhosted crypto wallets - Cointelegraph



Market Update - June 21, 2022





Market Update - June 21, 2022

About GSR

GSR is a global leader in digital asset trading, market making, OTC derivatives, and investments. We operate in a culture of excellence and leverage our first-rate reputation, deep relationships and proprietary trading technology to move swiftly and capitalize on market opportunities.

GSR's experienced team brings together decades of institutional trading expertise, while our industry-leading proprietary technology stack anchors everything we do.

Our main service areas are: market making; proprietary and algorithmic trading; client execution; structured products; risk management solutions; and portfolio investments.

For more information or if we can help with anything, please see gsr.io or contact us at gsr@gsr.io.

Required Disclosures

*Based on price returns for the following ETFs: VOO, QQQ, EWU, EWG, EWJ, and EWH.

This material is a product of the GSR Sales and Trading Department. It is not a product of a Research Department, not a research report, and not subject to all of the independence and disclosure standards applicable to research reports prepared pursuant to FINRA or CFTC research rules. This material is not independent of the Firm's proprietary interests, which may conflict with your interests. The Firm trades instruments discussed in this material for its own account. The author may have consulted with the Firm's traders and other personnel, who may have already traded based on the views expressed in this material, may trade contrary to the views expressed in this material, and may have positions in other instruments discussed herein. This material is intended only for institutional investors. Solely for purposes of the CFTC's rules and to the extent this material discusses derivatives, this material is a solicitation for entering into a derivatives transaction and should not be considered to be a derivatives research report.

This material is provided solely for informational purposes, is intended for your use only and does not constitute an offer or commitment, a solicitation of an offer or comment (except as noted for CFTC purposes), or any advice or recommendation, to enter into or conclude any transaction (whether on the indicative terms shown or otherwise), or to provide investment services in any state or country where such an offer or solicitation or provision would be illegal.

Information is based on sources considered to be reliable, but not guaranteed to be accurate or complete. Any opinions or estimates expressed herein reflect a judgment made as of the date of publication, and are subject to change without notice. Trading and investing in digital assets involves significant risks including price volatility and illiquidity and may not be suitable for all investors. GSR will not be liable whatsoever for any direct or consequential loss arising from the use of this Information. Copyright of this Information belongs to GSR. Neither this Information nor any copy thereof may be taken or rented or redistributed, directly or indirectly, without prior written permission of GSR. Not a solicitation to U.S. Entities or individuals for securities in any form. If you are such an entity, you must close this page.

		Sources		
CoinGecko	Santiment	DefiPulse	WoldCoinIndex.com	Yahoo
CoinMarketCap	Skew	TradingView	Investing.com	Google
		DefiLlama		