

	Crypto Leaderboard								
Rank	Name	Ticker	Price	24h	7d	30d	24h Vol \$m	MC \$m	1-Year Chart
1	Bitcoin	ВТС	\$19,530	3%	-7%	-35%	28,153	374,309	
2	Ethereum	ETH	\$1,068	-1%	-7%	-42%	17,702	127,866	~~~~~
3	Tether	USDT	\$1.00	0%	0%	0%	61,675	66,443	
4	USD Coin	USDC	\$1.00	0%	0%	0%	5,682	56,366	~~~~~~~~~~~~~~~~~~~~~~~~~~~~~~~~~~~~~~
5	BNB	BNB	\$219	-1%	-4%	-27%	915	35,725	~~~~~
6	Binance	BUSD	\$1.00	-2%	0%	0%	5,687	17,552	~~~~~~~~~~~~~~~~~~~~~~~~~~~~~~~~~~~~~~
7	Ripple	XRP	\$0.32	0%	-6%	-21%	1,393	15,330	~~~~~
8	Cardano	ADA	\$0.45	-2%	-6%	-18%	868	15,311	~~~~~~~~~~~~~~~~~~~~~~~~~~~~~~~~~~~~~~
9	Solana	SOL	\$32.93	-1%	-14%	-18%	1,407	11,323	~~~~
10	Dogecoin	DOGE	\$0.07	-2%	3%	-19%	466	8,784	~~~~

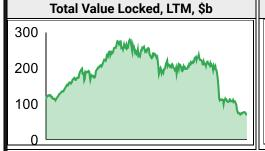
Top & Bottom Performers - Top 100 Tokens

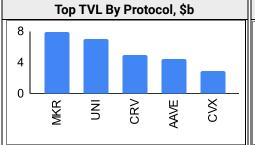
24h		7 Days		30 [30 Days		90 Days		365 Days	
AMP	22%	USTC	418%	USTC	173%	USDN	2%	SAND	331%	
AR	16%	ОМІ	11%	10SET	38%	CDAI	1%	LEO	147%	
BAT	14%	10SET	10%	LEO	23%	CUSDC	0%	AXS	142%	
SAND	12%	AMP	10%	OKB	6%	BUSD	0%	NEAR	60%	
BSV	-1%	GRT	-17%	ВСН	-46%	FTM	-84%	TFUEL	-87%	
XAUT	-1%	ZEC	-18%	AAVE	-46%	RUNE	-84%	ICP	-89%	
XCN	-4%	BSV	-19%	XCN	-56%	WAVES	-89%	FIL	-91%	
USTC	-6%	SNX	-29%	DFI	-58%	USTC	-96%	USTC	-96%	

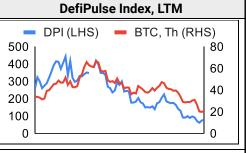
Category Performance

					· · · · · · · · · · · · · · · · · · ·						
Category	1d	7d	30d	90d	365d	Ecosystem	1d	7d	30d	90d	365d
CEXs	0%	-7%	-18%	-45%	18%	Terra	2%	36%	-15%	-94%	-96%
Meme	0%	-8%	-22%	-66%	91%	Cosmos	1%	-4%	-25%	-77%	-67%
DeFi	0%	-8%	-27%	-73%	-74%	Solana	-1%	-11%	-23%	-72%	-65%
NFTs	-2%	-8%	-21%	-70%	35%	Polkadot	0%	-12%	-21%	-70%	-67%
Smart Contract	1%	-9%	-24%	-73%	-56%	BSC	-2%	-12%	-19%	-67%	-61%
Gaming	-2%	-9%	-22%	-72%	118%	Polygon	-1%	-13%	-21%	-69%	-39%
Dist. Computing	0%	-11%	-26%	-71%	-70%	Avalanche	-1%	-14%	-26%	-69%	-59%
DAOs	0%	-14%	-28%	-68%	-72%	Gnosis Chain	-1%	-15%	-34%	-75%	-68%
IoT	-2%	-14%	-15%	-62%	-4%	70%		-	\/ DT/		
DEX / B&L	-2%	-15%	-33%	-72%	-72%	50%		<u> </u>	-year BTC	C Dominan	ce
Privacy	0%	-16%	-34%	-66%	-69%	30%					_

DeFi



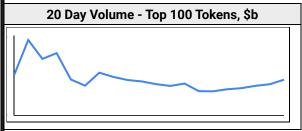






Trading Volume

Aggreg	ate Volume	Top Derivatives Exchanges, \$m and bps				Top Spot Exchanges, \$m						
	1d	7d	30d	0/I	Exchange	1d Vol	O/I	Mkr	Tkr	Exchange	Score	1d Vol
Spot	36	187	883	n/a	Binance	64,156	16,619	2.0	4.0	Binance	9.9	12,956
Perpetuals	86	388	1,930	14	Bybit	14,179	2,235	-2.5	7.5	FTX	8.6	2,665
Futures	1	3	26	1	окх	13,796	3,196	2.0	5.0	Coinbase	8.1	2,022
Options	0	0	0	0	MEXC	12,604	1,482	2.0	6.0	Kraken	8.1	698

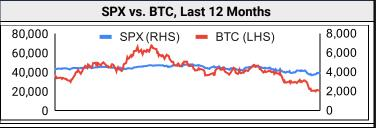


Тор	Volum	e, 1d, \$m	Top Volume	, %20d Avg
USI	T	52,853	AMP	751%
ВТ	C	33,106	FRAX	239%
ET	Н	18,457	AR	200%
BUS	SD	5,775	USDP	192%
USI	OC	5,679	USTC	178%

Low Volume	, %20d Avg
BCH	37%
HNT	37%
XEC	38%
STX	38%
XCN	43%

Traditional Finance

	Global Equity Markets*							
	US	US Grwth	UK	Germany	Japan	HK		
1D	-1%	-1%	-1%	-1%	0%	1%		
7D	-4%	-5%	-3%	-5%	-2%	3%		
90D	-17%	-24%	-13%	-21%	-16%	-5%		
1D 7D 90D 365D	-12%	-21%	-11%	-34%	-22%	-18%		



	10-Year Treasury Yields										
	US	Brazil	UK	Germany	Japan	HK					
Last	2.88%	12.98%	2.12%	1.23%	0.21%	2.97%					
1d Chg	1d Chg -0.092 0 -0.126 -0.136 -0.013 -0.057										

	Commodities & FX								
	WTI Gas Gold EUR/USD USD/JPY								
Last	107	5.8	1,797	1.04	135.2				
1d % Chg	+1.60%	+6.10%	-0.55%	-0.79%	-0.37%				

Crypto News

El Salvador purchases 80 additional BTC at \$19,000 each - The Block

CoinFLEX cancels withdrawals resumption plan - The Block

New Ethereum token standard paves way for rentable NFTs - The Block

Bitcoin miner Greenidge's permit renewal denied by New York regulator - The Block

Abra becomes latest crypto firm to cut jobs - The Block

OP Crypto targets \$100 million for fund to back early-stage crypto fund managers - The Block

OneCoin founder Ruja Ignatova to be added to FBI's most wanted list - The Block

FTX walked away from a deal with Celsius after seeing state of its finances: sources - The Block

Lido community strongly against limiting its Ethereum staking dominance - The Block

MakerDAO members shoot down proposal for more centralization - Cointelegraph

Multisigs mean funds in bridges are 'one small slipup' from being hacked - Cointelegraph

Better days ahead with crypto deleveraging coming to an end — JPMorgan - Cointelegraph

Worst quarter in 11 years as Bitcoin price and activity plunge - Cointelegraph

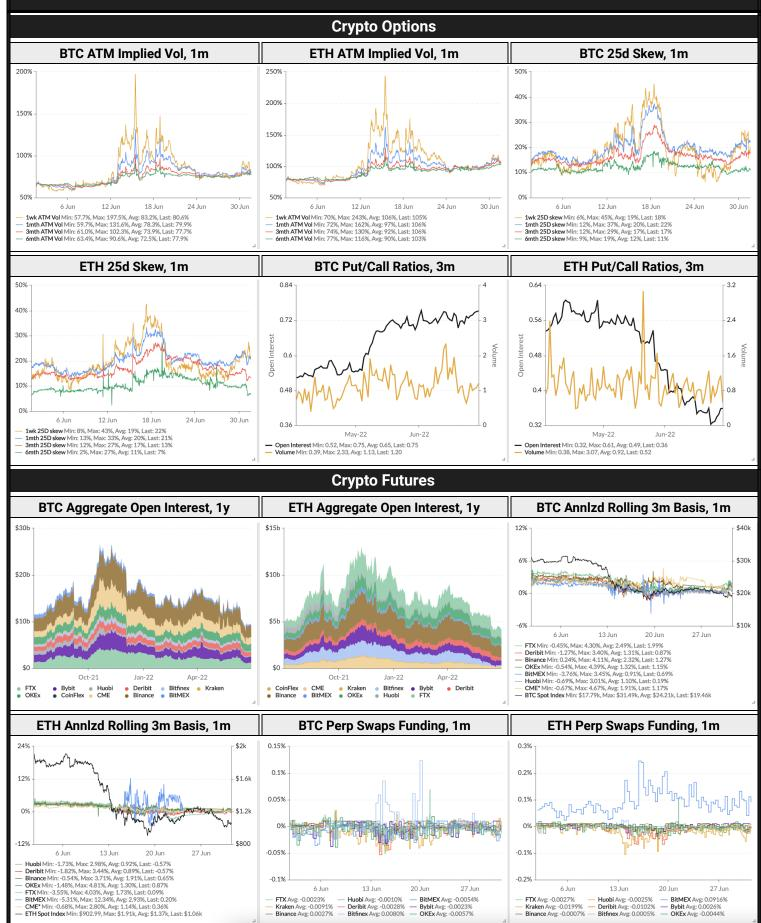
Ethereum fork a success as Sepolia testnet gears up to trial the Merge - Cointelegraph

Worst quarter in 11 years as Bitcoin price and activity plunge - Cointelegraph

Former Monero maintainer Spagni to surrender for South Africa extradition - Cointelegraph

Analysts identify 3 critical flaws that brought DeFi down - Cointelegraph







About GSR

GSR is a global leader in digital asset trading, market making, OTC derivatives, and investments. We operate in a culture of excellence and leverage our first-rate reputation, deep relationships and proprietary trading technology to move swiftly and capitalize on market opportunities.

GSR's experienced team brings together decades of institutional trading expertise, while our industry-leading proprietary technology stack anchors everything we do.

Our main service areas are: market making; proprietary and algorithmic trading; client execution; structured products; risk management solutions; and portfolio investments.

For more information or if we can help with anything, please see gsr.io or contact us at gsr@gsr.io.

Required Disclosures

*Based on price returns for the following ETFs: VOO, QQQ, EWU, EWG, EWJ, and EWH.

This material is a product of the GSR Sales and Trading Department. It is not a product of a Research Department, not a research report, and not subject to all of the independence and disclosure standards applicable to research reports prepared pursuant to FINRA or CFTC research rules. This material is not independent of the Firm's proprietary interests, which may conflict with your interests. The Firm trades instruments discussed in this material for its own account. The author may have consulted with the Firm's traders and other personnel, who may have already traded based on the views expressed in this material, may trade contrary to the views expressed in this material, and may have positions in other instruments discussed herein. This material is intended only for institutional investors. Solely for purposes of the CFTC's rules and to the extent this material discusses derivatives, this material is a solicitation for entering into a derivatives transaction and should not be considered to be a derivatives research report.

This material is provided solely for informational purposes, is intended for your use only and does not constitute an offer or commitment, a solicitation of an offer or comment (except as noted for CFTC purposes), or any advice or recommendation, to enter into or conclude any transaction (whether on the indicative terms shown or otherwise), or to provide investment services in any state or country where such an offer or solicitation or provision would be illegal.

Information is based on sources considered to be reliable, but not guaranteed to be accurate or complete. Any opinions or estimates expressed herein reflect a judgment made as of the date of publication, and are subject to change without notice. Trading and investing in digital assets involves significant risks including price volatility and illiquidity and may not be suitable for all investors. GSR will not be liable whatsoever for any direct or consequential loss arising from the use of this Information. Copyright of this Information belongs to GSR. Neither this Information nor any copy thereof may be taken or rented or redistributed, directly or indirectly, without prior written permission of GSR. Not a solicitation to U.S. Entities or individuals for securities in any form. If you are such an entity, you must close this page.

		Sources		
CoinGecko	Santiment	DefiPulse	WoldCoinIndex.com	Yahoo
CoinMarketCap	Skew	TradingView	Investing.com	Google
		DefiLlama		