

Market Update - July 6, 2022

	Crypto Leaderboard								
Rank	Name	Ticker	Price	24h	7d	30d	24h Vol \$m	MC \$m	1-Year Chart
1	Bitcoin	ВТС	\$20,146	4%	-1%	-36%	23,772	384,380	~~~~~
2	Ethereum	ETH	\$1,137	-1%	-1%	-39%	15,755	135,885	~~~~~
3	Tether	USDT	\$1.00	0%	0%	0%	57,267	66,076	
4	USD Coin	USDC	\$1.00	0%	0%	0%	4,866	55,911	~~~~~~~
5	BNB	BNB	\$237	-1%	5%	-20%	956	38,762	~~~~~
6	Binance	BUSD	\$1.00	-2%	0%	0%	4,451	17,847	Ammun-
7	Ripple	XRP	\$0.32	0%	-4%	-20%	1,047	15,625	~~~~~
8	Cardano	ADA	\$0.46	-2%	-3%	-25%	707	15,457	~~~~~~~~~~~~~~~~~~~~~~~~~~~~~~~~~~~~~~
9	Solana	SOL	\$35.85	-1%	2%	-16%	1,351	12,310	~~~~
10	Dogecoin	DOGE	\$0.07	-2%	2%	-18%	317	8,950	~~~~

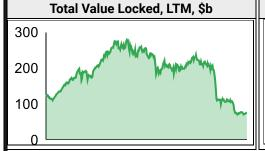
Top & Bottom Performers - Top 100 Tokens

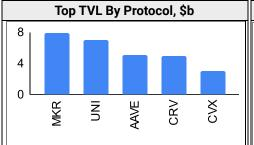
24h		7 Days		30 Days		90 Days		365 Days	
EVMOS	21%	EVMOS	44%	USTC	234%	10SET	5%	SAND	303%
XEC	14%	AR	28%	10SET	35%	TRX	4%	LEO	116%
SAND	12%	USTC	25%	LEO	14%	USDN	3%	LRC	57%
AVAX	9%	ATOM	21%	OKB	8%	CDAI	0%	NEAR	52%
XAUT	-1%	HNT	-8%	BCH	-44%	MINA	-81%	FLOW	-87%
PAXG	-2%	KAVA	-9%	KCS	-47%	FTM	-81%	ICP	-88%
XCN	-5%	HT	-12%	XCN	-48%	WAVES	-83%	FIL	-90%
USTC	-6%	KCS	-13%	DFI	-56%	USTC	-95%	USTC	-95%

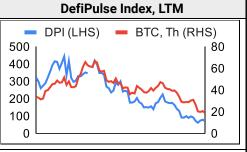
Category Performance

	Category Ferrormance										
Category	1d	7d	30d	90d	365d	Ecosystem	1d	7d	30d	90d	365d
DEX / B&L	1%	7%	-27%	-65%	-73%	Gnosis Chain	0%	6%	-32%	-69%	-69%
DAOs	1%	4%	-23%	-61%	-74%	Polygon	1%	4%	-18%	-63%	-41%
Gaming	2%	4%	-19%	-66%	82%	BSC	1%	4%	-17%	-62%	-64%
NFTs	1%	4%	-19%	-64%	14%	Avalanche	0%	2%	-24%	-64%	-63%
DeFi	1%	3%	-23%	-67%	-76%	Polkadot	0%	1%	-23%	-66%	-68%
Privacy	1%	2%	-31%	-61%	-67%	Cosmos	0%	1%	-19%	-74%	-69%
Meme	0%	2%	-21%	-65%	85%	Solana	0%	1%	-23%	-69%	-67%
Smart Contract	0%	0%	-24%	-69%	-57%	Terra	-1%	-24%	-5%	-95%	-96%
IoT	1%	0%	-19%	-59%	-5%	70%		-	\/ DT/	\ D '	
CEXs	1%	-1%	-19%	-44%	2%	50%		1	-year BTC	Dominan	ce
Dist. Computing	0%	-2%	-30%	-68%	-71%	30%					

DeFi



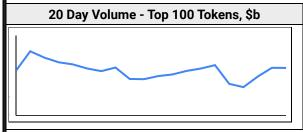






Trading Volume

Aggrega	te Volume	Top Derivatives Exchanges, \$m and bps					Top Spot Exchanges, \$m					
	1d	7d	30d	0/I	Exchange	1d Vol	O/I	Mkr	Tkr	Exchange	Score	1d Vol
Spot	29	187	934	n/a	Binance	52,842	16,986	2.0	4.0	Binance	9.9	10,761
Perpetuals	72	411	2,060	16	FTX	5,759	2,863	2.0	7.0	FTX	8.3	1,831
Futures	1	3	26	1	окх	15,851	3,532	2.0	5.0	Coinbase	8.2	1,453
Options	0	0	0	0	KuCoin	3,932	1,215	2.0	6.0	Kraken	7.8	511

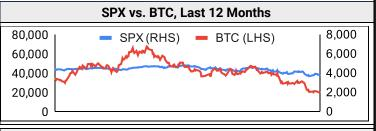


-				
	Top Volu	me, 1d, \$m	Top Volume	, %20d Avg
	USDT	46,856	XEC	464%
	BTC	28,026	XAUT	338%
	ETH	16,374	ATOM	210%
	USDC	5,494	BAT	167%
	BUSD	4,785	RUNE	165%

Low Volume	, %20d Avg
USDP	18%
STX	32%
AMP	40%
HNT	41%
USTC	48%

Traditional Finance

	Global Equity Markets*							
	US	US Grwth	UK	Germany	Japan	HK		
1D	0%	2%	-3%	-4%	-1%	-1%		
7D	0%	1%	-4%	-5%	0%	-1%		
90D	-15%	-19%	-15%	-20%	-12%	-2%		
365D	-12%	-20%	-12%	-36%	-22%	-17%		



	10-Year Treasury Yields									
	US	Brazil	UK	Germany	Japan	HK				
Last	2.76%	13.14%	1.99%	1.08%	0.25%	2.79%				
1d Chg	1d Chg -0.055 +-0.060 -0.059 -0.0995 +0.002 -0.056									

	Commodities & FX									
	WTI Gas Gold EUR/USD USD/JPY									
Last	100	5.6	1,761	1.02	135.2					
1d % Chg	d % Chg +0.95% +2.25% -0.16% -0.88% -0.51%									

Crypto News

How Wall Street Escaped the Crypto Meltdown - The New York Times

Bank of England: Crypto crashes show need for tougher rules - ABC News

Meta Affirms Digital Collectibles Plan Despite Crypto Crash: Report - CoinDesk

Fed conference hears stablecoins may boost USD as global reserve currency - Cointelegraph

Celsius Repays \$183M on DeFi Exchange Maker, Gets Back Collateral, Blockchain Data Shows - CoinDesk

Still No Plan for US Central Bank Digital Currency After Latest Fed Meeting - Decrypt

DeFi credit service Porter Finance shuts down bond issuance platform - The Block

Crypto broker Voyager Digital files for Chapter 11 bankruptcy - The Block

Crypto exchange Bitstamp to charge inactive accounts a fee - The Block

Sales of Bitmain's new Ethereum ASIC miner to begin Wednesday - The Block

Bullish cuts jobs as pain spreads among crypto exchanges - The Block

Core Scientific sold 7,202 bitcoin in June, generating \$167 million - The Block

Tornado Cash governance rejects plan to diversify treasury holdings - The Block

Bank of England calls for 'enhanced' crypto regulatory framework - The Block

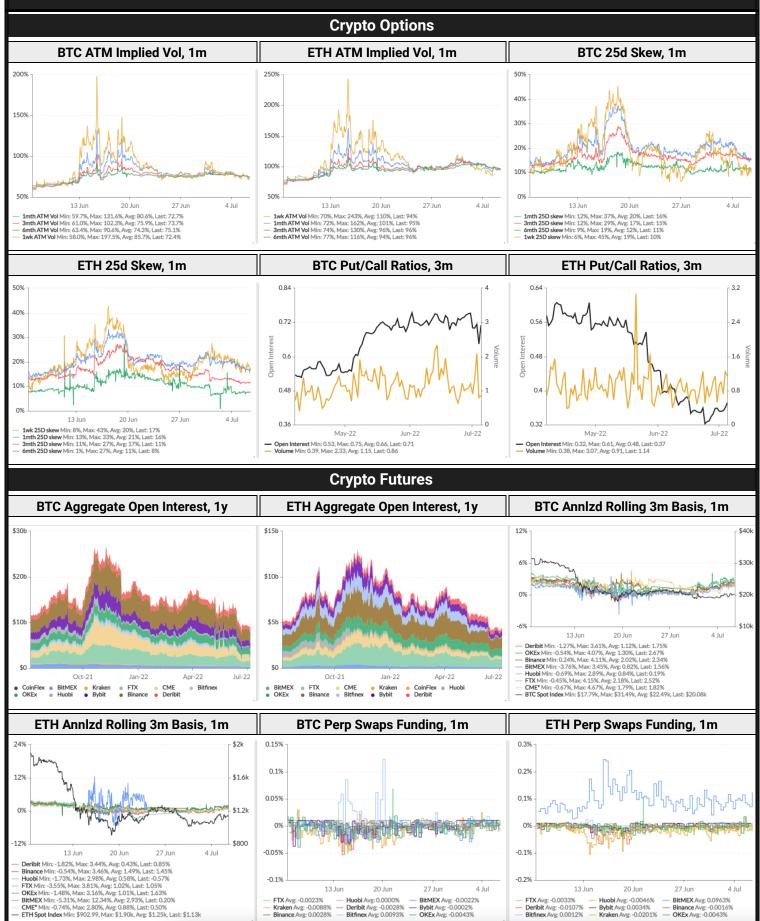
June NFT data wrap: bear market seeps into the metaverse - The Block

MakerDAO voting on collaborating with a traditional bank - Cointelegraph

Bitcoin price swings 7.5% during intraday trading as US recession concerns mount - Cointelegraph



Market Update - July 6, 2022





Market Update - July 6, 2022

About GSR

GSR is a global leader in digital asset trading, market making, OTC derivatives, and investments. We operate in a culture of excellence and leverage our first-rate reputation, deep relationships and proprietary trading technology to move swiftly and capitalize on market opportunities.

GSR's experienced team brings together decades of institutional trading expertise, while our industry-leading proprietary technology stack anchors everything we do.

Our main service areas are: market making; proprietary and algorithmic trading; client execution; structured products; risk management solutions; and portfolio investments.

For more information or if we can help with anything, please see gsr.io or contact us at gsr@gsr.io.

Required Disclosures

*Based on price returns for the following ETFs: VOO, QQQ, EWU, EWG, EWJ, and EWH.

This material is a product of the GSR Sales and Trading Department. It is not a product of a Research Department, not a research report, and not subject to all of the independence and disclosure standards applicable to research reports prepared pursuant to FINRA or CFTC research rules. This material is not independent of the Firm's proprietary interests, which may conflict with your interests. The Firm trades instruments discussed in this material for its own account. The author may have consulted with the Firm's traders and other personnel, who may have already traded based on the views expressed in this material, may trade contrary to the views expressed in this material, and may have positions in other instruments discussed herein. This material is intended only for institutional investors. Solely for purposes of the CFTC's rules and to the extent this material discusses derivatives, this material is a solicitation for entering into a derivatives transaction and should not be considered to be a derivatives research report.

This material is provided solely for informational purposes, is intended for your use only and does not constitute an offer or commitment, a solicitation of an offer or comment (except as noted for CFTC purposes), or any advice or recommendation, to enter into or conclude any transaction (whether on the indicative terms shown or otherwise), or to provide investment services in any state or country where such an offer or solicitation or provision would be illegal.

Information is based on sources considered to be reliable, but not guaranteed to be accurate or complete. Any opinions or estimates expressed herein reflect a judgment made as of the date of publication, and are subject to change without notice. Trading and investing in digital assets involves significant risks including price volatility and illiquidity and may not be suitable for all investors. GSR will not be liable whatsoever for any direct or consequential loss arising from the use of this Information. Copyright of this Information belongs to GSR. Neither this Information nor any copy thereof may be taken or rented or redistributed, directly or indirectly, without prior written permission of GSR. Not a solicitation to U.S. Entities or individuals for securities in any form. If you are such an entity, you must close this page.

		Sources		
CoinGecko	Santiment	DefiPulse	WoldCoinIndex.com	Yahoo
CoinMarketCap	Skew	TradingView	Investing.com	Google
		DefiLlama		