

	Crypto Leaderboard								
Rank	Name	Ticker	Price	1h	24h	7d	24h Vol \$m	MC \$m	1-Year Chart
1	Bitcoin	ВТС	\$23,046	0%	0%	-3%	26,585	440,215	~~~~~
2	Ethereum	ETH	\$1,683	-1%	3%	-2%	16,712	201,681	~~~~
3	Tether	USDT	\$1.00	0%	0%	0%	51,439	65,894	
4	USD Coin	USDC	\$1	0%	0%	0%	6,296	54,183	my m
5	BNB	BNB	\$316	0%	4%	14%	1,175	51,492	~~~~
6	Ripple	XRP	\$0.37	0%	1%	0%	1,051	18,048	~~~~
7	Binance	BUSD	\$1.00	1%	0%	0%	6,319	17,935	~~~~~~~~~~~~~~~~~~~~~~~~~~~~~~~~~~~~~~
8	Cardano	ADA	\$0.51	-1%	1%	-1%	546	17,232	^
9	Solana	SOL	\$39.98	-1%	2%	-7%	1,181	13,840	~~~~
10	Polkadot	DOT	\$8.4	-1%	3%	6%	410	9,516	

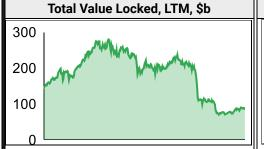
Top & Bottom Performers - Top 100 Tokens

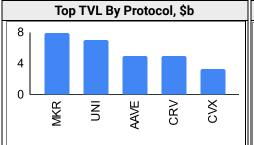
24h		7 Days		30 [Days	90 Days		365 Days	
FLOW	47%	FLOW	47%	LDO	318%	ETC	39%	GMT	529%
NEAR	12%	FIL	38%	ETC	145%	QNT	21%	FXS	147%
THETA	10%	CHZ	19%	BTG	82%	10SET	12%	SAND	108%
WAVES	10%	VET	17%	BIT	75%	BTG	8%	NEAR	101%
XMR	-1%	ETC	-9%	HNT	-6%	GRT	-58%	GRT	-82%
FIL	-2%	CRV	-10%	AMP	-9%	GMT	-64%	FIL	-86%
CHZ	-2%	BCH	-11%	LEO	-15%	FXS	-69%	AMP	-86%
DFI	-4%	DFI	-16%	10SET	-23%	DFI	-76%	FLOW	-88%

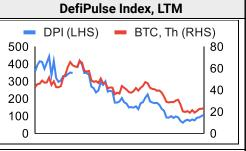
Category Performance

	Category i enormance										
Category	1d	7d	30d	90d	365d	Ecosystem	1d	7d	30d	90d	365d
NFTs	3%	14%	34%	-29%	-39%	BSC	4%	9%	44%	-24%	-53%
Dist. Computing	3%	11%	35%	-37%	-67%	Cosmos	2%	4%	21%	-28%	-42%
IoT	4%	11%	26%	-31%	-68%	xDAI	4%	4%	32%	-36%	-66%
Gaming	2%	6%	20%	-31%	-23%	Polygon	3%	4%	28%	-47%	-65%
Privacy	4%	2%	21%	-38%	-63%	Terra	2%	3%	-1%	-49%	-65%
Smart Contract	3%	1%	26%	-40%	-47%	Polkadot	3%	2%	19%	-40%	-62%
Meme	2%	1%	8%	-42%	14%	Solana	3%	1%	16%	-90%	-96%
CEXs	1%	1%	15%	-20%	%	Avalanche	2%	0%	14%	-28%	38%
DEX / B&L	3%	1%	34%	-33%	-65%	70%		-1	\/ = DT/	D D	
DAOs	3%	0%	32%	-28%	-67%	50%		ا	-year BTC	C Dominan	ce
Defi	3%	0%	31%	-38%	-69%	30%					,

Defi



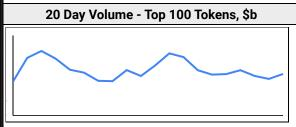






	Trad	ing '	Vol	ume
--	------	-------	-----	-----

Aggrega	ate Volume	es by Pr	oduct, \$b	Top Derivatives Exchanges, \$m and bps				Top Spot Exchanges, \$m				
	1d	7d	30d	O/I	Exchange	1d Vol	O/I	Mkr	Tkr	Exchange	Score	1d Vol
Spot	37	285	1,030	n/a	Binance	56,941	20,981	2.0	4.0	Binance	9.9	15,175
Perpetuals	79	542	2,060	20	FTX	6,943	3,789	2.0	7.0	FTX	8.2	2,194
Futures	1	5	18	2	OKX	15,093	4,429	2.0	5.0	Coinbase	8.0	1,878
Options	0	4	#VALUE!	0	KuCoin	3,282	1,560	2.0	6.0	Kraken	7.6	549

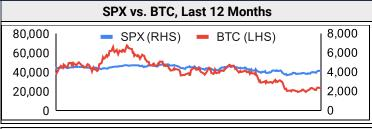


Top Volur	ne, 1d, \$m	Top Volume,	%20d Avg
USDT	50,542	FLOW	846%
BTC	28,577	DFI	219%
ETH	17,528	WAVES	206%
USDC	6,321	ENJ	196%
BUSD	6,032	GT	177%

Low Volume,	%20d Avg
BTG	31%
QNT	40%
10SET	43%
MATIC	45%
ADA	55%

Traditional Finance

	Global Equity Markets*									
	US	US Grwth	UK	Germany	Japan	HK				
1D	0%	0%	0%	0%	-1%	1%				
7D	0%	2%	0%	0%	-1%	-1%				
90D	3%	8%	2%	-1%	4%	3%				
365D	-7%	-13%	7%	-20%	1%	-19%				



	10-Year Treasury Yields									
	US	Brazil	UK	Germany	Japan	HK				
Last	2.82%	12.55%	2.01%	0.89%	0.16%	2.50%				
1d Chg	+0.143	0	+0.1230	+0.0870	-0.005	-0.054				

Commodities & FX										
	WTI Gas Gold EUR/USD USD/JPY									
Last	89	8.1	1,787	1.02	134.8					
1d % Chg	+0.17%	-0.32%	-1.08%	-0.88%	+1.47%					

Crypto News

Kosovo Renews Crypto Mining Ban Amid Rising Energy Prices – Mining Bitcoin News - Bitcoin News

CME Group plans to launch euro-denominated Bitcoin and Ether futures - Cointelegraph

Bitcoin's Mining Difficulty Rises for the First Time in 57 Days, BTC Hashrate Slipped 1.7% Lower in Q2 – Mining Bitcoin News - Bit

Block reports 34% drop in Cash App bitcoin revenue, takes \$36M bitcoin loss in Q2 - Yahoo Finance

Argo Blockchain keeps cashing out BTC to pay the debt to Galaxy Digital - Cointelegraph

Experts find private keys on Slope servers, still puzzled over access - Cointelegraph

The Bank of Thailand to pilot Retail CBDC by the end of 2022 - Cointelegraph

Nomad announces \$19 million bounty for lost funds from recent hack - Cointelegraph

Congress will likely decide the fate of crypto jurisdiction — Lummis staffer - Cointelegraph

Vitalik: Centralized USDC could decide the future of contentious ETH hard forks - Cointelegraph

Uniswap Foundation proposal gets mixed reaction over \$74M price tag - Cointelegraph

Solana-hacked crypto could be claimed as a tax loss: Experts - Cointelegraph

Crypto fundraising hits \$30.3B in H1, outpacing all of 2021: Report - Cointelegraph

Thai SEC approves four crypto firms despite Zipmex woes - Cointelegraph

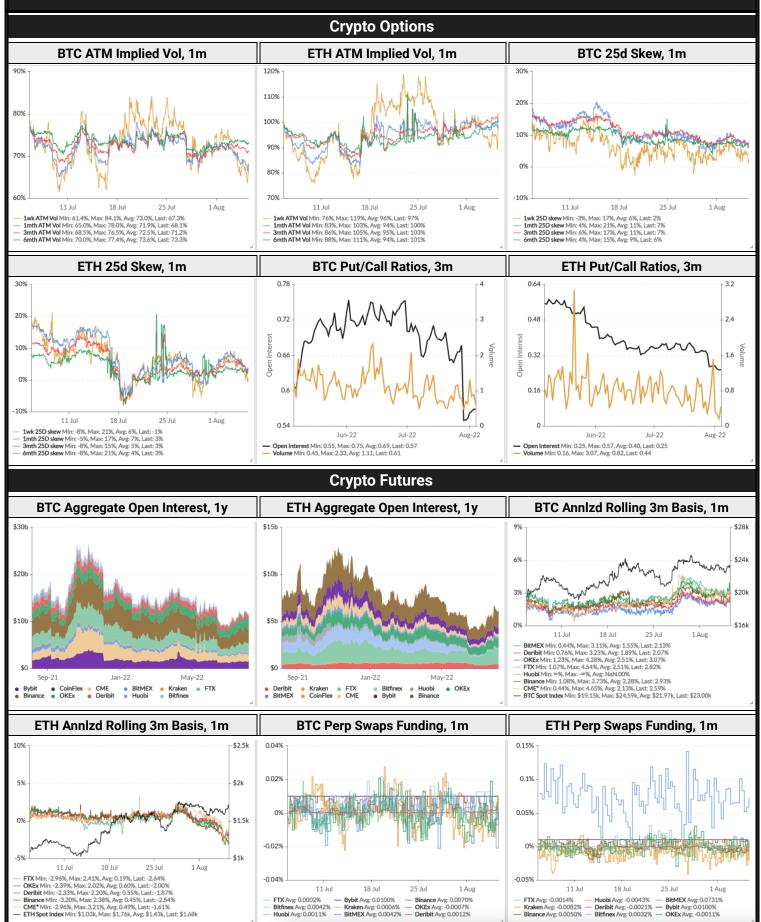
Voyager to return \$270M in customer funds, says it received 'better' offers than FTX - Cointelegraph

Binance and Mastercard will launch prepaid crypto cards in Argentina - Cointelegraph

Insta-rally! FLOW token jumps 50% amid Instagram adoption euphoria - Cointelegraph



Market Update - Aug 5, 2022





Market Update - Aug 5, 2022

About GSR

GSR is a global leader in digital asset trading, market making, OTC derivatives, and investments. We operate in a culture of excellence and leverage our first-rate reputation, deep relationships and proprietary trading technology to move swiftly and capitalize on market opportunities.

GSR's experienced team brings together decades of institutional trading expertise, while our industry-leading proprietary technology stack anchors everything we do.

Our main service areas are: market making; proprietary and algorithmic trading; client execution; structured products; risk management solutions; and portfolio investments.

For more information or if we can help with anything, please see gsr.io or contact us at gsr@gsr.io.

Required Disclosures

*Based on price returns for the following ETFs: VOO, QQQ, HEWU, HEWG, HEWJ, and EWH.

This material is a product of the GSR Sales and Trading Department. It is not a product of a Research Department, not a research report, and not subject to all of the independence and disclosure standards applicable to research reports prepared pursuant to FINRA or CFTC research rules. This material is not independent of the Firm's proprietary interests, which may conflict with your interests. The Firm trades instruments discussed in this material for its own account. The author may have consulted with the Firm's traders and other personnel, who may have already traded based on the views expressed in this material, may trade contrary to the views expressed in this material, and may have positions in other instruments discussed herein. This material is intended only for institutional investors. Solely for purposes of the CFTC's rules and to the extent this material discusses derivatives, this material is a solicitation for entering into a derivatives transaction and should not be considered to be a derivatives research report.

This material is provided solely for informational purposes, is intended for your use only and does not constitute an offer or commitment, a solicitation of an offer or comment (except as noted for CFTC purposes), or any advice or recommendation, to enter into or conclude any transaction (whether on the indicative terms shown or otherwise), or to provide investment services in any state or country where such an offer or solicitation or provision would be illegal.

Information is based on sources considered to be reliable, but not guaranteed to be accurate or complete. Any opinions or estimates expressed herein reflect a judgment made as of the date of publication, and are subject to change without notice. Trading and investing in digital assets involves significant risks including price volatility and illiquidity and may not be suitable for all investors. GSR will not be liable whatsoever for any direct or consequential loss arising from the use of this Information. Copyright of this Information belongs to GSR. Neither this Information nor any copy thereof may be taken or rented or redistributed, directly or indirectly, without prior written permission of GSR. Not a solicitation to U.S. Entities or individuals for securities in any form. If you are such an entity, you must close this page.

		Sources		
CoinGecko	Santiment	DefiPulse	WoldCoinIndex.com	Yahoo
CoinMarketCap	Skew	TradingView	Investing.com	Google
		DefiLlama		