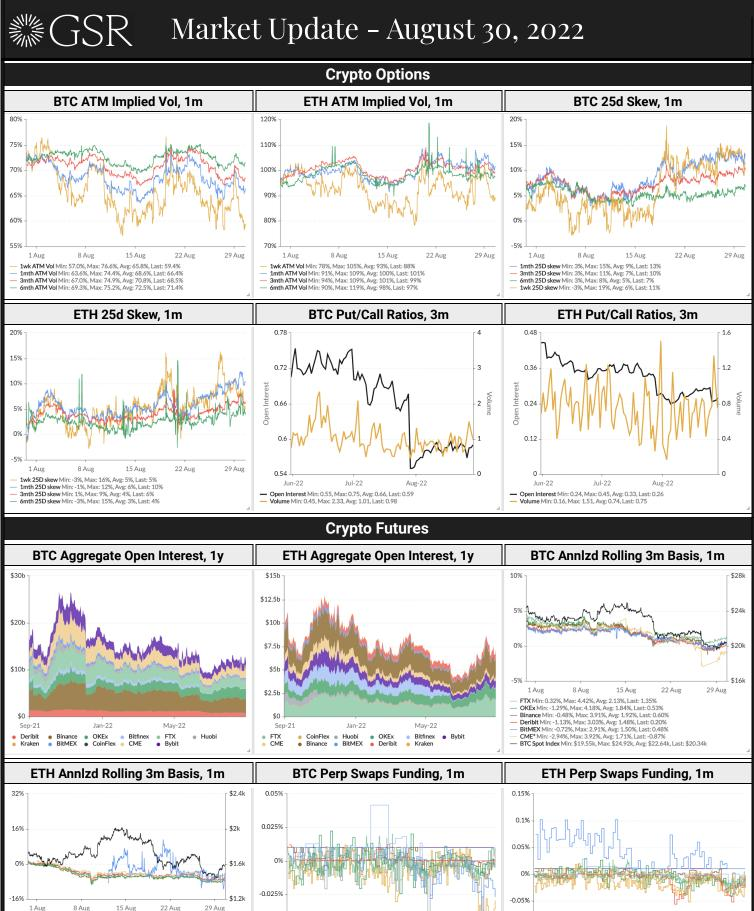
₩GSR Market Update - August 30, 2022

.,////					L				/	,				
						Crypto I	Leade	rboard						
Rank	Name	Т	icker	Price	e :	24h	7d	30d	24h \	Vol \$m	М	C \$m	1-Year	Chart
1	Bitcoin		BTC	\$20,37	77	2%	-5%	-13%	27	,491	390),059	~~~~	~~~
2	Ethereur	n	ETH	\$1,57	5	6%	-3%	-7%	17	,321	189	9,745	\sim	\sim
3	Tether	ι	JSDT	\$1.00)	0%	0%	0%	35	,154	67	,508		$\neg \sim$
4	USD Coi	n l	JSDC	\$1.00)	0%	0%	0%	7,	293	52	,164	$\sim\sim\sim\sim\sim\sim$	m
5	BNB		BNB	\$289)	3%	-4%	2%	8	313	47	,226	\sim	\sim
6	Binance	E	BUSD	\$1.00)	0%	0%	0%	6,	688	19	,224	~~~~~~~~~~~~~~~~~~~~~~~~~~~~~~~~~~~~~~~	m
7	Ripple		XRP	\$0.33	3	1%	-4%	-13%	8	812	16	,427	$\sim\sim\sim$	~
8	Cardano		ADA	\$0.45	5	3%	-1%	-12%	4	45	15	,394	~~~~~~~~~~~~~~~~~~~~~~~~~~~~~~~~~~~~~~~	~
9	Solana		SOL	\$32.5	1	3%	-8%	-23%	7	45	11	,383	$\sim\sim\sim$	\sim
10	Dogecoi	n [DOGE	\$0.06	5	1%	-7%	-7%	2	264	8,	440	~~~~~~~~~~~~~~~~~~~~~~~~~~~~~~~~~~~~~~~	~~~~
				Тор	& Bott	om Perfo	ormer	s - Top 1	00 Tok	kens				
	24h			7 Days		3	0 Days	;		90 Day	/S		365 D	ays
FL	.OW	13%	EVN	NOS	28%	CHZ		70%	LDO	C	83%		SHIB	88%
L	DO	13%	XI	EC	20%	NEXO		42%	CH2	Z	76%		LEO	81%
A	ГОМ	9%	TI	<x< td=""><td>16%</td><td>OSMO</td><td></td><td>14%</td><td>CEI</td><td>L</td><td>66%</td><td></td><td>10SET</td><td>68%</td></x<>	16%	OSMO		14%	CEI	L	66%		10SET	68%
	AKE	8%	В	IT	15%	ATOM		14%	ETC)	52%	(CUSDT	3%
	EC	-3%		00	-14%	AMP		-30%	AM		-47%		AMP	-88%
	ΗT	-5%		SET	-17%	AR		-30%	WAV		-49%		ICP	-90%
	INT	-5%		DS	-21%	HNT		-37%	XCN		-54%		FIL	-92%
C	EL	-10%	C	EL	-30%	FIL		-40%	DFI		-58%		FLOW	-92%
						Category	Perfo	ormance						
	egory	7d	30d	90d	180d	365d		Ecosyste			30d	90d	180d	365d
CEXs		-3%	-3%	-10%	-37%	-17%		Terra		9%	0%	-16%	-95%	-98%
Privacy	1	-3%	-6%	-20%	-45%	-71%		Cosmos			-6%	-15%	-67%	-77%
NFTs		-8%	-8%	-11%	-57%	-61%		Avalanch			-10%	-10%	-53%	-64%
Meme		-6%	-8%	-6%	-59%	130%		Snosis Ch			-10%	-20%	-61%	-73%
DeFi	Contract	-4% 0%	-9% -11%	-13% -10%	-57% -56%	-73% -77%		Polkado Polygor			-10% -12%	-14% -7%	-56% -53%	-75% -64%
loT		-3%	-12%	-15%	-51%	-45%		BSC			-12%	-7 % -5%	-33 <i>%</i> -46%	-04 <i>%</i> -73%
DAOs		-3 % -4%	-12%	-14%	-49%	-43%		Solana			-15%	-3% -24%	-40% -65%	-73%
DEX / E	R&I	-4%	-17%	-16%	-49%	-76%	70			0,0	10/0		BTC Domin	
Gaming		-7%	-20%	-27%	-71%	-15%	50					I-rear		ance
	omputing	-4%	-21%	-21%	-62%	-82%	30			~~~~~				
	100 3			-			DeFi							
-	Total Value	o Lookor	A I TM Ć	h	1			tagal Śh		1	Do	fiDulco	Index IT	
Total Value Locked, LTM, \$b Top TVL By Protocol, \$b DefiPulse Index, LTM 300 8 DPI (LHS) BTC, Th (RHS)														
300	.				8					500	UPI (L	.==>)	— віс, li	1 (RHS) 1 80
200	A WAY AND	Maa	MAN .		4					400	MM			60
	M.	And And								300	W.	5hr	\sim	40
100			hay	m		MKR	CRV	INU	CX	200		C.	-A-	20
						Σ₹	Ö	ر_	O	100 0			5	
0 -														v

鶯GSR Market Update - August 30, 2022

						Trading	Volume							
	Addredat	te Volum	es hy Pr	oduct, \$b			ivatives Excha	anges Ś	m and	hns	Το	n Snot I	Tychan	ges, \$m
	-ggi cgu	1d	7d	30d	0/I	Exchange	1d Vol	0/I	Mkr	-			Score	- ·
Spot		28	198	859	n/a	Binance	49,831	19,621	2.0	4.0	Bina	ance	9.9	14,455
Perpetu	als	66	458	1,810	20	FTX	6,367	3,499	2.0	7.0	Coir	nbase	8.2	1,999
Futures		0	3	16	2	окх	14,827	4,433	2.0	5.0	FTX		8.0	1,685
Options		0	0	0	0	KuCoin	3,549	1,758	2.0	6.0	Kral	ken	7.6	518
2	0 Day Vo	olume - T	op 100 T	Tokens, \$b		Top Volur	me, 1d, \$m	Top Vo	lume,	%20d Av	gl	ow Vol	ume, %	620d Avg
200				•		USDT	45,666	XE	С	250%		FRAX		21%
150		\sim	\backslash			BTC	32,343	SN	Х	228%		XCN		26%
100		~	~			ETH	19,096	FLO	W	172%		XAUT		44%
50						USDC	6,564	CAk		156%		SHIB		45%
0						BUSD	6,409	НВТ	C	152%		DOGE		45%
						Tradition	al Finance							
		Globa	al Equity	Markets*				SP)	(vs. B	TC, Last	12 M	lonths		
	US	US Grwth	UK	Germany	Japan	НК	80,000	-	SPX (R	HS) 🗕	BTC	C(LHS)		8,000
1D	-1%	-1%	0%	1%	-1%	-1%	60,000	John Martin	Sur.					6,000
7D	-2%	-3%	-2%	0%	-1%	-1%	40,000			Linn	-	hang	~~~~	4,000
90D	-1%	0%	-9%	-18%	-5%	-7%	20,000					~	~~~~~	2,000
365D	-11%	-20%	-10%	-37%	-20%	-20%								- 0
	US	10-Ye Brazil	ear Treas	ury Yields		НК		WTI		modities	5 & F) old	K EUR/U		ISD/JPY
Last	3.11%	12.18%	2.75%	Germany 1.49%	Japan 0.22%		Last	94	Ga 9.0		744	1.00		138.4
1d Chg	-0.002	0	+0.1410		-0.006		1d % Chg	-3.56%	-3.8		34%	+0.39		-0.23%
							o News	1						
Doddit	o found	or'o VC fi	rm oooki	ing ¢177.6	million			The Infe	rmatia	n The F	look			
							rypto tokens: ation - The Blo		malio		DIUCK			
	•						a year, says B		- The F	Block				
							nces - The Blo		1110 1					
							cebook - The E							
							kman-Fried -		<u>ck</u>					
Indones	ian e-cor	mmerce	giant buy	/s local cry	vpto exc	hange for \$8	million - Coin	telegrap	<u>oh</u>					
Singapo	ore state	investor	leads \$1	00M round	d for cry	pto firm Anim	noca: Report -	Cointel	egraph	<u>l</u>				
Firebloc	ks launc	hes Web	3 Engine	e support o	n Solar	na - Cointeleg	graph							
Aave co	mmunity	v propose	es to tem	porarily su	spend E	ETH lending	before the Me	rge - Co	ointeleg	<u>graph</u>				
Binance	Pay par	tnership	<u>allows U</u>	IAE entrep	reneurs	to repay loa	ns using crypt	to - Coin	itelegra	<u>aph</u>				
Iranian I	business	<u>es get th</u>	e green	<u>light to use</u>	<u>e crypto</u>	for imports -	Cointelegrap	<u>1</u>						
Frida Ka	ahlo art fi	inds pern	nanent h	ome in the	metave	erse - Cointe	legraph							
		-				-	<u>g. 31 - Cointel</u>							
							ckchain head			<u>1</u>				
Argentin	na's Men	<u>doza pro</u>	vince no	w acceptir	ng crypto	<u>o for taxes ar</u>	nd fees - Coin	telegrap	<u>h</u>					
Lawyer	Roche cl	laims sta	tements	he made a	about Av	va Labs are f	alse due to int	toxicatio	<u>n - Co</u>	intelegra	<u>ph</u>			
Lawyer		1011115 5(0	tements						<u>11 - CO</u>	melegra				



-0.1%

29 Aug

1 Aug

FTX Avg: -0.00489 Kraken Avg: -0.0160% Deribit Avg: -0.0092% 8 Aug

15 Aug

- Bybit Avg: 0.0100% - OKEx Avg: -0.0064% - BitMEX Avg: 0.0391%

22 Aug

Binance Avg: 0.0008% Huobi Avg: -0.0096% Bitfinex Avg: -0.0003%

22 Aug

Bitfinex Avg: 0.0037% OKEx Avg: -0.0026% BitMEX Avg: -0.0015%

15 Aug


Avg: 0.0021%

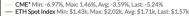
Kraken Avg: -0.0083% Deribit Avg: 0.0012%

8 Aug

Binance

29 Aug





₩GSR Market Update - August 30, 2022

About GSR

GSR is a global leader in digital asset trading, market making, OTC derivatives, and investments. We operate in a culture of excellence and leverage our first-rate reputation, deep relationships and proprietary trading technology to move swiftly and capitalize on market opportunities.

GSR's experienced team brings together decades of institutional trading expertise, while our industry-leading proprietary technology stack anchors everything we do.

Our main service areas are: market making; proprietary and algorithmic trading; client execution; structured products; risk management solutions; and portfolio investments.

For more information or if we can help with anything, please see <u>gsr.io</u> or contact us at <u>gsr@gsr.io</u>.

Required Disclosures

*Based on price returns for the following ETFs: VOO, QQQ, EWU, EWG, EWJ, and EWH.

This material is a product of the GSR Sales and Trading Department. It is not a product of a Research Department, not a research report, and not subject to all of the independence and disclosure standards applicable to research reports prepared pursuant to FINRA or CFTC research rules. This material is not independent of the Firm's proprietary interests, which may conflict with your interests. The Firm trades instruments discussed in this material for its own account. The author may have consulted with the Firm's traders and other personnel, who may have already traded based on the views expressed in this material, may trade contrary to the views expressed in this material, and may have positions in other instruments discussed herein. This material is intended only for institutional investors. Solely for purposes of the CFTC's rules and to the extent this material discusses derivatives, this material is a solicitation for entering into a derivatives transaction and should not be considered to be a derivatives research report.

This material is provided solely for informational purposes, is intended for your use only and does not constitute an offer or commitment, a solicitation of an offer or comment (except as noted for CFTC purposes), or any advice or recommendation, to enter into or conclude any transaction (whether on the indicative terms shown or otherwise), or to provide investment services in any state or country where such an offer or solicitation or provision would be illegal.

Information is based on sources considered to be reliable, but not guaranteed to be accurate or complete. Any opinions or estimates expressed herein reflect a judgment made as of the date of publication, and are subject to change without notice. Trading and investing in digital assets involves significant risks including price volatility and illiquidity and may not be suitable for all investors. GSR will not be liable whatsoever for any direct or consequential loss arising from the use of this Information. Copyright of this Information belongs to GSR. Neither this Information nor any copy thereof may be taken or rented or redistributed, directly or indirectly, without prior written permission of GSR. Not a solicitation to U.S. Entities or individuals for securities in any form. If you are such an entity, you must close this page.

		Sources		
CoinGecko	Santiment	DefiPulse	WoldCoinIndex.com	Yahoo
CoinMarketCap	Skew	TradingView	Investing.com	Google
		DefiLlama		