# ₩GSR Market Update - September 7, 2022

	Crypto Leaderboard								
Rank	Name	Ticker	Price	24h	7d	30d	24h Vol \$m	MC \$m	1-Year Chart
1	Bitcoin	ВТС	\$18,918	-5%	-5%	-21%	36,110	361,174	~~~~
2	Ethereum	ETH	\$1,546	-7%	1%	-13%	19,319	186,223	~~~~
3	Tether	USDT	\$1.00	0%	0%	0%	48,227	67,535	
4	USD Coin	USDC	\$1.00	0%	0%	0%	6,561	51,924	mymm
5	BNB	BNB	\$267	-5%	-5%	-18%	944	43,645	~~~~~
6	Binance	BUSD	\$1.00	0%	0%	0%	9,609	19,785	~~~~~~~~~~~~~~~~~~~~~~~~~~~~~~~~~~~~~~
7	Ripple	XRP	\$0.33	-3%	-1%	-14%	1,099	16,163	~~~~
8	Cardano	ADA	\$0.47	-6%	3%	-13%	740	15,804	~~~~
9	Solana	SOL	\$31.50	-4%	0%	-26%	1,075	11,047	~~~~
10	Polkadot	DOT	\$7.09	-6%	2%	-24%	404	8,153	~~~

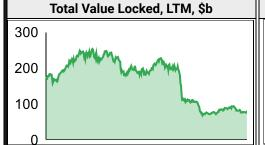
# **Top & Bottom Performers - Top 100 Tokens**

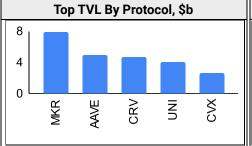
24h		7 Days		30 [	30 Days		90 Days		365 Days	
HNT	19%	LUNC	179%	LUNC	330%	LUNC	463%	SHIB	100%	
LUNC	13%	USTC	71%	USTC	37%	USTC	276%	LEO	66%	
USTC	10%	RVN	33%	CHZ	22%	CEL	110%	SAND	17%	
LEO	3%	CEL	21%	EOS	22%	LDO	84%	FXS	16%	
CEL	-11%	XEC	-12%	RUNE	-38%	AMP	-50%	FLOW	-92%	
ETC	-11%	XCN	-13%	FLOW	-40%	DFI	-52%	FIL	-93%	
LDO	-13%	NEXO	-15%	APE	-41%	XCN	-55%	USTC	-96%	
DFI	-31%	HNT	-22%	HNT	-53%	HNT	-64%	LUNC	-100%	

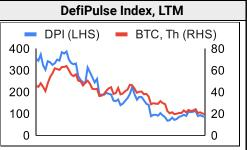
### **Category Performance**

					ategory i	criormanoe					
Category	7d	30d	90d	180d	365d	Ecosystem	7d	30d	90d	180d	365d
DeFi	3%	-4%	10%	-54%	-78%	Terra	29%	94%	131%	-96%	-97%
Smart Contract	2%	-5%	3%	-54%	-75%	Cosmos	5%	6%	15%	-65%	-78%
CEXs	-5%	-13%	-17%	-38%	-26%	Polkadot	-2%	-21%	-24%	-54%	-77%
Meme	-5%	-19%	-8%	-56%	146%	Gnosis Chain	0%	-21%	-21%	-57%	-72%
Privacy	-4%	-22%	-24%	-48%	-71%	Polygon	-3%	-22%	-14%	-50%	-65%
IoT	-11%	-26%	-30%	-55%	-52%	Avalanche	-3%	-22%	-14%	-50%	-64%
DAOs	-3%	-26%	-15%	-47%	-76%	Solana	-3%	-25%	-28%	-36%	-85%
DEX / B&L	-3%	-27%	-19%	-49%	-76%	BSC	-5%	-26%	-14%	-44%	-76%
NFTs	-8%	-28%	-18%	-14%	-58%	70%			1-Year E	BTC Domin	ance
Dist. Computing	-5%	-28%	-26%	-61%	-84%	50%					
Gaming	-5%	-30%	-30%	-9%	-8%	30%				_	

# DeFi



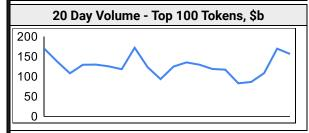






## **Trading Volume**

Aggrega	ite Volume	Top Derivatives Exchanges, \$m and bps				Top Spot Exchanges, \$m						
	1d	7d	30d	0/I	Exchange	1d Vol	O/I	Mkr	Tkr	Exchange	Score	1d Vol
Spot	36	160	788	n/a	Binance	62,772	19,569	2.0	4.0	Binance	9.9	20,093
Perpetuals	87	422	1,790	19	FTX	7,557	3,262	2.0	7.0	FTX	8.1	2,383
Futures	1	2	14	2	OKX	19,327	4,110	2.0	5.0	Coinbase	8.0	1,970
Options	0	0	0	0	KuCoin	3,857	1,892	2.0	6.0	Kraken	7.6	785

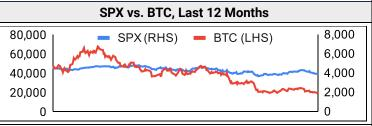


Top Volui	me, 1d, \$m	<b>Top Volume</b>	, %20d Avg
USDT	59,438	MKR	423%
BTC	39,506	HNT	394%
ETH	20,824	USTC	353%
BUSD	9,458	RVN	324%
USDC	6,507	DFI	313%

Low Volume,	%20d Avg
XCN	31%
XEC	34%
CEL	56%
GRT	60%
SNX	67%

#### **Traditional Finance**

	Global Equity Markets*							
	US USGrwth UK Germany Japan HK							
1D	0%	-1%	1%	1%	-2%	-1%		
7D	-1%	-2%	-1%	-2%	-4%	-2%		
90D	-3%	-2%	-9%	-16%	-8%	-8%		
365D	-13%	-23%	-14%	-39%	-29%	-23%		



	10-Year Treasury Yields										
	US	Brazil	UK	Germany	Japan	HK					
Last	3.30%	11.93%	3.03%	1.56%	0.24%	3.19%					
1d Chg	<b>1d Chg</b> -0.04 -0.06 -0.06 -0.04 0.00 -0.06										

Commodities & FX										
WTI Gas Gold USD/EUR USD/JPY										
Last	83.6	8.00	1,712	1.01	144.8					
1d % Chg	<b>1d % Chg</b> -3.8% -1.8% 0.0% -0.1% 1.4%									

### **Crypto News**

Ripple adviser teases 'more CBDC announcements in the next few weeks' - Cointelegraph

Bankrupt Voyager Digital to hold asset auction on September 13 - The Block

Former Revolut employees raise \$78 million for web3 energy startup - The Block

Coinbase releases governance proposal that could increase MakerDAOs revenue by \$24 million - The Block

Binance conversions will lead to more USDC flowing into the exchange: Circle CEO - The Block

Frax Finance launches Fraxlend, its own borrowing and lending market - The Block

Crypto miner Hive Blockchain testing other GPU mineable coins ahead of The Merge - The Block

Fuel Labs raises \$80 million for modular execution layer, touting superior speed - The Block

Russia's Finance Ministry is working on stablecoin platforms to avoid cross-border dollar settlement: Tass - The Block

3AC withdraws \$45 million from Curve and Convex - The Block

What is veTokenomics and how does it work? - Cointelegraph

Celsius co-founder declares his equity is 'worthless' in court - Cointelegraph

Ethereum's Bellatrix upgrade hiccups jangle nerves, but it'll be right on the night - Cointelegraph

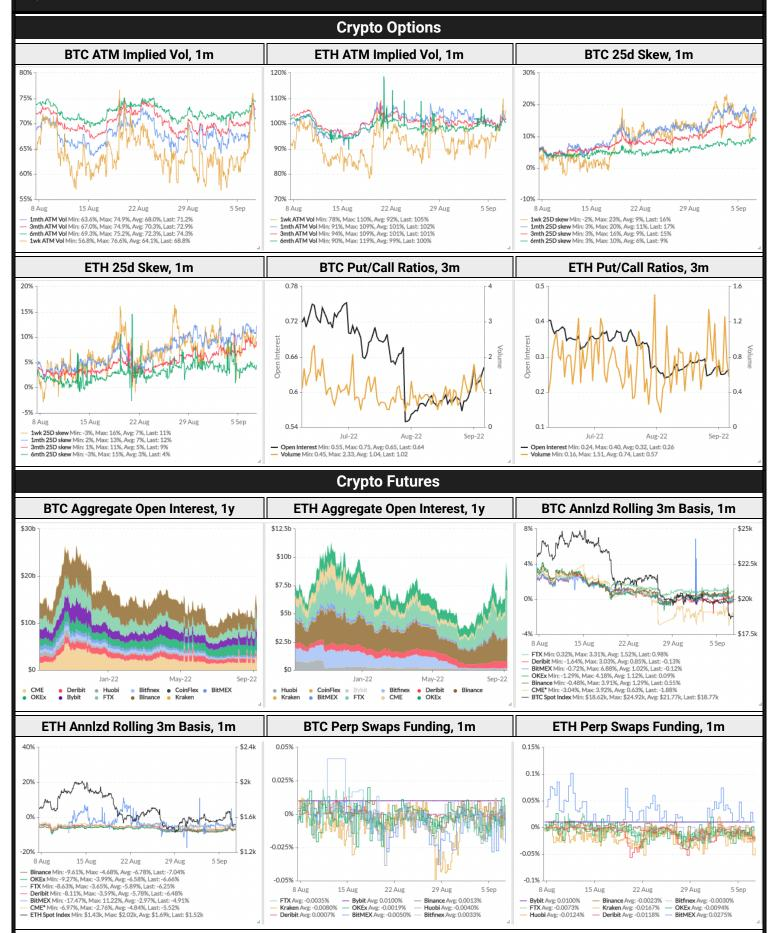
VCs pour \$14.2B into crypto in H1 2022, but investments now slowing - Cointelegraph

Trademark applications for crypto, NFTs and Metaverse surge in 2022: Report - Cointelegraph

New finance minister Kwasi Kwarteng leaves crypto policy in the UK unclear - Cointelegraph

PraSaga awarded U.S. patent for placing computer operating system onto the blockchain - Cointelegraph

# 





#### **About GSR**

GSR is a global leader in digital asset trading, market making, OTC derivatives, and investments. We operate in a culture of excellence and leverage our first-rate reputation, deep relationships and proprietary trading technology to move swiftly and capitalize on market opportunities.

GSR's experienced team brings together decades of institutional trading expertise, while our industry-leading proprietary technology stack anchors everything we do.

Our main service areas are: market making; proprietary and algorithmic trading; client execution; structured products; risk management solutions; and portfolio investments.

For more information or if we can help with anything, please see gsr.io or contact us at gsr@gsr.io.

## **Required Disclosures**

\*Based on price returns for the following ETFs: VOO, QQQ, EWU, EWG, EWJ, and EWH.

This material is a product of the GSR Sales and Trading Department. It is not a product of a Research Department, not a research report, and not subject to all of the independence and disclosure standards applicable to research reports prepared pursuant to FINRA or CFTC research rules. This material is not independent of the Firm's proprietary interests, which may conflict with your interests. The Firm trades instruments discussed in this material for its own account. The author may have consulted with the Firm's traders and other personnel, who may have already traded based on the views expressed in this material, may trade contrary to the views expressed in this material, and may have positions in other instruments discussed herein. This material is intended only for institutional investors. Solely for purposes of the CFTC's rules and to the extent this material discusses derivatives, this material is a solicitation for entering into a derivatives transaction and should not be considered to be a derivatives research report.

This material is provided solely for informational purposes, is intended for your use only and does not constitute an offer or commitment, a solicitation of an offer or comment (except as noted for CFTC purposes), or any advice or recommendation, to enter into or conclude any transaction (whether on the indicative terms shown or otherwise), or to provide investment services in any state or country where such an offer or solicitation or provision would be illegal.

Information is based on sources considered to be reliable, but not guaranteed to be accurate or complete. Any opinions or estimates expressed herein reflect a judgment made as of the date of publication, and are subject to change without notice. Trading and investing in digital assets involves significant risks including price volatility and illiquidity and may not be suitable for all investors. GSR will not be liable whatsoever for any direct or consequential loss arising from the use of this Information. Copyright of this Information belongs to GSR. Neither this Information nor any copy thereof may be taken or rented or redistributed, directly or indirectly, without prior written permission of GSR. Not a solicitation to U.S. Entities or individuals for securities in any form. If you are such an entity, you must close this page.

		Sources		
CoinGecko	Santiment	DefiPulse	WoldCoinIndex.com	Yahoo
CoinMarketCap	Skew	TradingView	Investing.com	Google
		DefiLlama		