

October 18, 2022

	Crypto Leaderboard									
Rank	Name	Ticker	Price	24h	7d	30d	24h Vol \$m	MC \$m	1-Year Chart	
1	Bitcoin	ВТС	\$19,606	1%	2%	1%	24,055	376,090	~~~~	
2	Ethereum	ETH	\$1,331	1%	3%	0%	8,794	160,389	~~~~	
3	Tether	USDT	\$1.00	0%	0%	0%	29,667	68,465	~~~~	
4	BNB	BNB	\$273.90	0%	1%	3%	454	44,721	~~~~~	
5	USD Coin	USDC	\$1	0%	0%	0%	3,013	44,689	m	
6	Ripple	XRP	\$0.47	-1%	-5%	32%	1,293	23,559	~~~~	
7	Binance	BUSD	\$1.00	0%	0%	0%	6,885	21,421	~~~~~~~~~~~~~~~~~~~~~~~~~~~~~~~~~~~~~~	
8	Cardano	ADA	\$0.37	-1%	-8%	-17%	361	12,501		
9	Solana	SOL	\$30.90	1%	-3%	-1%	661	11,064	~~~	
10	Dogecoin	DOGE	\$0.06	0%	0%	3%	175	8,133	~~~~	

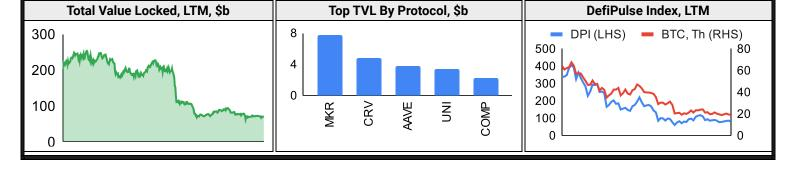
Top & Bottom Performers - Top 100 Tokens

24h	24h		7 Days		ays	90 D	ays	365 Days	
FXS	10%	HT	49%	QNT	87%	LUNC	162%	LEO	45%
LDO	8%	CSPR	32%	HT	71%	QNT	101%	SAND	6%
ATOM	6%	FXS	30%	MKR	71%	ENS	70%	FXS	6%
CRV	5%	QNT	27%	CSPR	67%	CHZ	68%	OKB	4%
XRD	-3%	ETHW	-10%	NEAR	-22%	SAND	-41%	AXS	-91%
CSPR	-4%	XCN	-12%	KLAY	-27%	RUNE	-42%	KLAY	-91%
LEO	-6%	APE	-13%	CEL	-30%	KLAY	-44%	FIL	-92%
QNT	-10%	KLAY	-21%	EVMOS	-44%	HNT	-52%	LUNC	-100%

Category Performance

Category	7d	30d	90d	180d	365d	Ecosystem	7d	30d	90d	180d	365d
CEXs	10%	13%	5%	-36%	-15%	Polkadot	20%	14%	2%	-58%	-78%
Other DeFi	5%	7%	9%	-52%	-69%	Tron	8%	12%	0%	-44%	-58%
DEX	4%	4%	-19%	-66%	-79%	BSC	2%	4%	0%	-56%	-76%
Lending	4%	3%	6%	-60%	-70%	Polygon	5%	3%	-10%	-58%	-68%
Currency	-1%	1%	-3%	-49%	-72%	Avalanche	3%	3%	-9%	-59%	-74%
Meme	1%	0%	-19%	-65%	-60%	Gnosis Chain	7%	2%	-11%	-64%	-78%
Scaling	5%	0%	-10%	-64%	-68%	Cosmos	2%	-3%	-8%	-69%	-77%
IoT/Data/Comp.	2%	0%	-18%	-62%	-68%	Solana	0%	-6%	-25%	-71%	-84%
Privacy	3%	0%	-14%	-63%	-74%	70%			1-Year E	BTC Domin	ance
Smart Contract	1%	-6%	-19%	-63%	-76%	50%					
Gaming/Entertaiı	-2%	-8%	-22%	-67%	-47%	30%					

DeFi

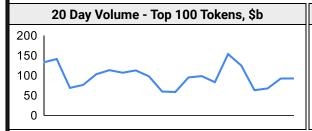




October 18, 2022

Trading Volume

Aggrega	ite Volume	es by Pro	Top Derivatives Exchanges, \$m and bps				Top Spot Exchanges, \$m					
Product	1d	7d	30d	0/I	Exchange	1d Vol	O/I	Mkr	Tkr	Exchange	Score	1d Vol
Spot	22	172	866	n/a	Binance	33,540	32,830	2.0	4.0	Binance	9.9	12,421
Perpetuals	45	358	1,730	23	FTX	3,560	4,428	2.0	7.0	Coinbase	8.0	1,383
Futures	0	2	12	1	KuCoin	2,113	2,176	2.0	6.0	FTX	7.8	929
Options	0	0	0	0	OKX	8,149	4,181	2.0	5.0	Kraken	7.4	421



Top Volur	ne, 1d, \$m	Top Volume	, %20d Avg
USDT	36,244	ZIL	397%
BTC	27,708	FXS	248%
ETH	9,496	QNT	242%
BUSD	6,639	CSPR	221%
USDC	2,807	LDO	191%

Low Volume	e, %20d Avg
HNT	20%
USDP	24%
XAUT	29%
BIT	40%
LUNC	40%

Traditional Finance

Global Equity Markets*									
	US	US Grwth	UK	Germany	Japan	HK			
1D	3%	3%	3%	4%	1%	2%			
7D	3%	3%	4%	5%	0%	-1%			
90D	-7%	-11%	-9%	-9%	-9%	-16%			
365D	-18%	-28%	-20%	-38%	-29%	-26%			

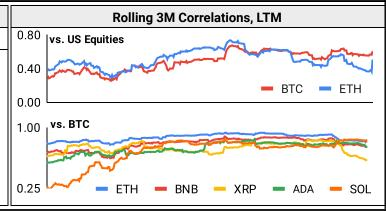
	SPX vs. BTC, LTM									
80,000	SPX(RHS) BTC (LHS)	8,000								
60,000	home _	6,000								
40,000	The state of the s	4,000								
20,000	- Lunion	2,000								
0		0								

10-Year Treasury Yields								
	US	Brazil	UK	Germany	Japan	HK		
Last	3.97%	11.85%	4.01%	2.25%	0.25%	3.83%		
1d Chg	-0.04	-0.06	0.03	-0.02	0.00	-0.06		

Commodities & FX									
	WTI	Gas	Gold	USD/EUR	USD/JPY				
Last	84.3	5.98	1,662	1.02	149.0				
1d % Chg	-0.3%	-0.3%	-0.1%	-0.1%	0.0%				

Correlations

	Intra-Crypto Correlations, LTM										
	втс	ETH	BNB	XRP	ADA	SOL					
BTC ETH											
ETH	0.88										
BNB	0.81	0.84									
XRP	0.72	0.73	0.73								
BNB XRP ADA SOL	0.76	0.75	0.74	0.73							
SOL	0.75	0.81	0.76	0.70	0.75						



Crypto News

Rarible introduces NFT aggregator to help shoppers bargain hunt - The Block

zkSync rolls out critical testnet integration for its validity proofs ahead of mainnet - The Block

Flashbots' Hasu: no neutral relay 'a failure' amid Ethereum censorship debate - The Block

The XRP Ledger tests first sidechain compatible with Ethereum apps - The Block

Frax Finance to publicly release liquid staking protocol within two weeks - The Block

Interpol reportedly creates dedicated unit to fight crypto crimes - Cointelegraph

Walmart CTO says crypto will become a 'major' payments disruptor - Cointelegraph

Texas investigates FTX for securities violations after objecting to Voyager auction - Cointelegraph



October 18, 2022

About GSR

GSR is a global leader in digital asset trading, market making, OTC derivatives, and investments. We operate in a culture of excellence and leverage our first-rate reputation, deep relationships and proprietary trading technology to move swiftly and capitalize on market opportunities.

GSR's experienced team brings together decades of institutional trading expertise, while our industry-leading proprietary technology stack anchors everything we do.

Our main service areas are: market making; proprietary and algorithmic trading; client execution; structured products; risk management solutions; and portfolio investments.

For more information or if we can help with anything, please see gsr.io or contact us at gsr@gsr.io.

Follow GSR for more content: <u>Twitter</u> <u>Telegram</u> <u>LinkedIn</u>

Authors

Matt Kunke, Junior Strategist

Twitter

<u>Telegram</u>

Linkedin

Brian Rudick, Senior Strategist

Telegram LinkedIn

Required Disclosures

*Based on price returns for the following ETFs: VOO, QQQ, EWU, EWG, EWJ, and EWH.

This material is provided by GSR (the "Firm") solely for informational purposes, is intended only for sophisticated, institutional investors and does not constitute an offer or commitment, a solicitation of an offer or commitment, or any advice or recommendation, to enter into or conclude any transaction (whether on the terms shown or otherwise), or to provide investment services in any state or country where such an offer or solicitation or provision would be illegal. The Firm is not and does not act as an advisor or fiduciary in providing this material.

This material is not a research report, and not subject to any of the independence and disclosure standards applicable to research reports prepared pursuant to FINRA or CFTC research rules. This material is not independent of the Firm's proprietary interests, which may conflict with the interests of any counterparty of the Firm. The Firm trades instruments discussed in this material for its own account, may trade contrary to the views expressed in this material, and may have positions in other related instruments.

Information contained herein is based on sources considered to be reliable, but is not guaranteed to be accurate or complete. Any opinions or estimates expressed herein reflect a judgment made by the author(s) as of the date of publication, and are subject to change without notice. Trading and investing in digital assets involves significant risks including price volatility and illiquidity and may not be suitable for all investors. The Firm is not liable whatsoever for any direct or consequential loss arising from the use of this material. Copyright of this material belongs to GSR. Neither this material nor any copy thereof may be taken, reproduced or redistributed, directly or indirectly, without prior written permission of GSR.

	Sourc

CoinGecko CoinMarketCap Santiment Skew DefiPulse
TradingView
DefiLlama

es

WoldCoinIndex.com

Investing.com

Yahoo Google