

November 11, 2022

Crypto Leaderboard									
Rank	Name	Ticker	Price	24h	7d	30d	24h Vol \$m	MC \$m	1-Year Chart
1	Bitcoin	ВТС	\$16,808	-3%	-17%	-13%	48,969	322,883	
2	Ethereum	ETH	\$1,236	-4%	-19%	-6%	18,424	148,794	~~~~
3	Tether	USDT	\$1.01	2%	1%	0%	69,942	69,552	
4	BNB	BNB	\$285.87	-5%	-13%	4%	707	46,740	~~~~~
5	USD Coin	USDC	\$1.02	2%	2%	0%	7,002	44,760	ymm
6	Binance	BUSD	\$1.01	2%	1%	0%	17,587	23,293	manh
7	Ripple	XRP	\$0.38	-1%	-17%	-24%	1,951	19,009	~~~~
8	Cardano	ADA	\$0.35	-6%	-10%	-9%	674	12,271	~~~~~
9	Dogecoin	DOGE	\$0.08	-8%	-32%	36%	1,922	11,409	
10	Polygon	MATIC	\$1.02	-5%	7%	27%	2,027	8,988	~~~~

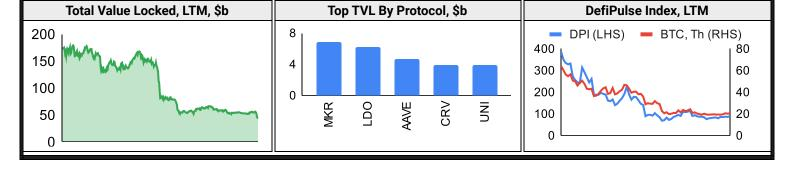
Top & Bottom Performers - Top 100 Tokens

24h		7 Days	s	30 🛭	ays	90 D	ays	365 Days	
XCN	15%	PAXG	10%	DOGE	36%	LUNC	90%	LEO	25%
BTSE	14%	MATIC	7%	MATIC	27%	CHZ	31%	CDAI	1%
LEO	7%	BTSE	6%	TWT	18%	DOGE	12%	GUSD	1%
CHZ	5%	XAUT	5%	OKB	15%	HT	4%	USDC	0%
NEXO	-10%	AR	-35%	AXS	-42%	SOL	-66%	HNT	-94%
TKX	-11%	SOL	-47%	ETHW	-48%	HNT	-68%	AXS	-95%
HT	-13%	TKX	-53%	SOL	-49%	FTT	-92%	FTT	-96%
FTT	-21%	FTT	-89%	FTT	-89%	ETHW	-94%	LUNC	-100%

Category Performance

Category	7d	30d	90d	180d	365d	Ecosystem	7d	30d	90d	180d	365d
Meme	-27%	14%	-19%	-16%	-74%	Cosmos	-23%	-3%	-29%	-35%	-82%
Scaling	-30%	-9%	-44%	-36%	-79%	Tron	-19%	-10%	-26%	-38%	-69%
DEX	-30%	-16%	-44%	-45%	-87%	Polkadot	-26%	-11%	-40%	-38%	-85%
Currency	-22%	-16%	-28%	-35%	-79%	Polygon	-29%	-11%	-38%	-32%	-80%
IoT/Data/Comp.	-27%	-17%	-43%	-44%	-81%	Gnosis Chain	-31%	-16%	-45%	-46%	-87%
CEXs	-29%	-17%	-28%	-29%	-50%	Avalanche	-28%	-16%	-42%	-40%	-83%
Other DeFi	-29%	-17%	-38%	-33%	-80%	BSC	-26%	-16%	-38%	-30%	-81%
Smart Contract	-29%	-20%	-47%	-51%	-83%	Solana	-39%	-34%	-56%	-63%	-91%
Privacy	-28%	-21%	-46%	-50%	-83%	70%			1-Year E	BTC Domin	ance
Gaming/Entertaiı	-30%	-23%	-48%	-50%	-79%	50%					
Lending	-31%	-27%	-49%	-47%	-81%	30%					

DeFi

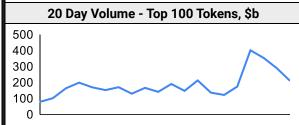




November 11, 2022

Trading Volume

Aggregat	te Volume	es by Pro		Top Derivatives Exchanges, \$m and bps				ps	Top Spot Exchanges, \$m			
Product	1d	7d	30d	0/I	Exchange	1d Vol	O/I	Mkr	Tkr	Exchange	Score	1d Vol
Spot	44	290	815	n/a	Binance	72,841	22,333	2.0	4.0	Binance	9.9	25,789
Perpetuals	73	588	1,670	12	Bybit	14,110	2,403	1.0	6.0	Coinbase	8.1	3,039
Futures	1	4	9	1	KuCoin	3,991	1,150	2.0	6.0	Kraken	7.9	1,303
Options	0	0	0	0	Huobi Global	2,789	215	2.0	4.0	Binance.US	7.1	575

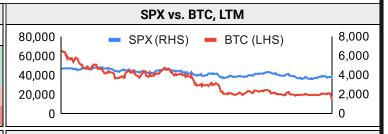


Top Volui	me, 1d, \$m	Top Volume, %20d Avg				
USDT	82,656	BTSE	397%			
BTC	61,702	XCN	229%			
ETH	22,080	PAXG	196%			
BUSD	15,685	CHZ	194%			
USDC	5,935	MATIC	186%			

Low Volume	e, %20d Avg
STETH	5%
FRAX	34%
KLAY	45%
DOGE	47%
SHIB	55%

Traditional Finance

Global Equity Markets*									
	US	US Grwth	UK	Germany	Japan	HK			
1D	5%	7%	5%	7%	6%	4%			
7D	5%	7%	3%	8%	6%	4%			
90D	-8%	-15%	-4%	1%	-6%	-14%			
365D	-15%	-28%	-11%	-29%	-22%	-25%			

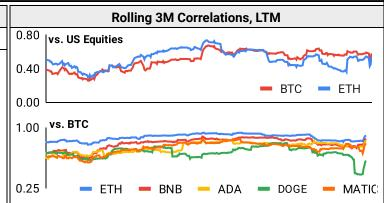


10-Year Treasury Yields									
	US	Brazil	UK	Germany	Japan	HK			
Last	3.81%	11.79%	3.36%	2.13%	0.24%	3.70%			
1d Chg	-0.02	-1.21	0.07	0.13	-0.01	-0.06			

Commodities & FX									
	WTI	Gas	Gold	USD/EUR	USD/JPY				
Last	89.6	6.41	1,761	0.97	139.6				
1d % Chg	3.7%	2.7%	0.4%	-0.7%	-1.0%				

Correlations

	Intra-Crypto Correlations, LTM										
	втс	ETH	BNB	ADA	DOGE	MATIC					
втс											
ETH	0.89										
BNB	0.84	0.85									
ADA	0.78	0.78	0.77								
DOGE	0.67	0.67	0.67	0.65							
MATIC	0.77	0.82	0.81	0.74	0.59						



Crypto News

Bahamas securities regulator freezes FTX assets - The Block

Voyager has no assets on FTX, says deal not done - The Block

FTX contagion victim Deepak.eth puts NFT collection up for sale - Cointelegraph

New York Fed collaborates with Singapore MAS to explore CBDCs - Cointelegraph

US senators commit to advancing crypto bill despite FTX collapse - Cointelegraph

Tron-based tokens sell at 1200% premium as FTX users scramble to withdraw - Cointelegraph

BlockFi limits platform activity, including a halt on client withdrawals - Cointelegraph

Genesis Trading reveals \$175M of funds are locked in FTX - Cointelegraph



November 11, 2022

About GSR

GSR is a global leader in digital asset trading, market making, OTC derivatives, and investments. We operate in a culture of excellence and leverage our first-rate reputation, deep relationships and proprietary trading technology to move swiftly and capitalize on market opportunities.

GSR's experienced team brings together decades of institutional trading expertise, while our industry-leading proprietary technology stack anchors everything we do.

Our main service areas are: market making; proprietary and algorithmic trading; client execution; structured products; risk management solutions; and portfolio investments.

For more information or if we can help with anything, please see gsr.io or contact us at gsr@gsr.io.

Follow GSR for more content: <u>Twitter</u> <u>Telegram</u> <u>LinkedIn</u>

Authors

Matt Kunke, Junior Strategist

<u>Twitter</u> <u>Telegram</u> <u>Linkedin</u>

Brian Rudick, Senior Strategist

Telegram LinkedIn

Required Disclosures

*Based on price returns for the following ETFs: VOO, QQQ, EWU, EWG, EWJ, and EWH.

This material is provided by GSR (the "Firm") solely for informational purposes, is intended only for sophisticated, institutional investors and does not constitute an offer or commitment, a solicitation of an offer or commitment, or any advice or recommendation, to enter into or conclude any transaction (whether on the terms shown or otherwise), or to provide investment services in any state or country where such an offer or solicitation or provision would be illegal. The Firm is not and does not act as an advisor or fiduciary in providing this material.

This material is not a research report, and not subject to any of the independence and disclosure standards applicable to research reports prepared pursuant to FINRA or CFTC research rules. This material is not independent of the Firm's proprietary interests, which may conflict with the interests of any counterparty of the Firm. The Firm trades instruments discussed in this material for its own account, may trade contrary to the views expressed in this material, and may have positions in other related instruments.

Information contained herein is based on sources considered to be reliable, but is not guaranteed to be accurate or complete. Any opinions or estimates expressed herein reflect a judgment made by the author(s) as of the date of publication, and are subject to change without notice. Trading and investing in digital assets involves significant risks including price volatility and illiquidity and may not be suitable for all investors. The Firm is not liable whatsoever for any direct or consequential loss arising from the use of this material. Copyright of this material belongs to GSR. Neither this material nor any copy thereof may be taken, reproduced or redistributed, directly or indirectly, without prior written permission of GSR.

Sources

Index.com

Yahoo

CoinGecko	Santiment	DefiPulse	WoldCoinli

CoinMarketCap Skew TradingView Investing.com Google

DefiLlama