

November 16, 2022

	Crypto Leaderboard										
Rank	Name	Ticker	Price	24h	7d	30d	24h Vol \$m	MC \$m	1-Year Chart		
1	Bitcoin	BTC	\$16,536	-2%	-11%	-16%	27,794	317,458			
2	Ethereum	ETH	\$1,211	-5%	-9%	-9%	8,899	145,973	~~~~		
3	Tether	USDT	\$1.00	0%	0%	0%	38,375	66,121	~~~~~~		
4	USD Coin	USDC	\$1.00	0%	0%	0%	3,073	44,513	man man		
5	BNB	BNB	\$271.68	-3%	-18%	-2%	362	44,385	~~~~~		
6	Binance	BUSD	\$1.00	0%	0%	0%	8,634	23,234	mmh		
7	Ripple	XRP	\$0.37	-4%	-9%	-23%	1,551	18,739	~~~~		
8	Dogecoin	DOGE	\$0.09	-3%	-4%	41%	965	11,712			
9	Cardano	ADA	\$0.33	-4%	-12%	-12%	309	11,492	~~~~		
10	Polygon	MATIC	\$0.90	-6%	-14%	6%	669	7,993	~~~~		

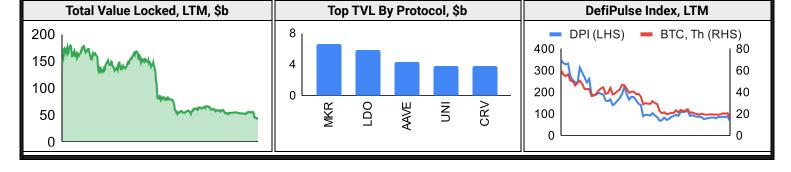
Top & Bottom Performers - Top 100 Tokens

24h		7 Days		30 [30 Days		ays	365 Days	
CHZ	7%	TWT	81%	TWT	90%	TWT	107%	TWT	77%
STX	3%	DYDX	67%	DYDX	56%	LUNC	91%	LEO	24%
LUNC	2%	XCN	11%	DOGE	41%	DYDX	35%	CDAI	2%
AR	1%	GMX	10%	KLAY	17%	DOGE	13%	GUSD	1%
TWT	-9%	EVMOS	-29%	HT	-40%	AXS	-57%	GRT	-93%
TKX	-10%	TKX	-32%	QNT	-45%	NEAR	-61%	SOL	-94%
GMX	-11%	CRO	-33%	ETHW	-48%	SOL	-65%	AXS	-95%
KAVA	-14%	SOL	-43%	SOL	-56%	ETHW	-93%	LUNC	-100%

Category Performance

Category	7d	30d	90d	180d	365d	Ecosystem	7d	30d	90d	180d	365d
Meme	9%	7%	-21%	-21%	-72%	Cosmos	16%	-9%	-24%	-33%	-82%
Currency	9%	-16%	-23%	-30%	-77%	BSC	22%	-11%	-23%	-14%	-73%
Scaling	6%	-17%	-36%	-31%	-78%	Polygon	16%	-13%	-27%	-21%	-76%
DEX	11%	-19%	-34%	-39%	-86%	Avalanche	8%	-21%	-35%	-36%	-81%
Privacy	11%	-21%	-37%	-46%	-80%	Gnosis Chain	11%	-22%	-38%	-39%	-86%
IoT/Data/Comp.	3%	-22%	-38%	-40%	-82%	Polkadot	12%	-24%	-32%	-33%	-84%
Other DeFi	11%	-23%	-31%	-28%	-79%	Tron	-6%	-24%	-28%	-40%	-72%
Smart Contract	3%	-25%	-44%	-47%	-82%	Solana	-6%	-41%	-55%	-62%	-91%
Gaming/Entertaiı	6%	-26%	-46%	-45%	-83%	70%			1-Year E	BTC Domin	ance
CEXs	-9%	-27%	-30%	-32%	-50%	50%					
Lending	4%	-33%	-44%	-46%	-80%	30%					

DeFi

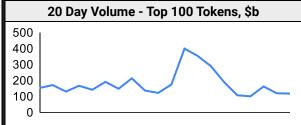




November 16, 2022

Trading Volume

Aggrega	ate Volume	es by Pr	oduct, \$b		Top Derivatives Exchanges, \$m and bps					Top Spot Exchanges, \$m		
Product	1d	7d	30d	0/I	Exchange	1d Vol	O/I	Mkr	Tkr	Exchange	Score	1d Vol
Spot	23	328	855	n/a	Binance	37,053	21,407	2.0	4.0	Binance	9.9	14,445
Perpetuals	39	582	1,660	10	Bybit	6,247	2,395	1.0	6.0	Coinbase	8.2	1,720
Futures	1	4	10	0	окх	7,902	1,047	2.0	5.0	Kraken	7.8	694
Options	0	0	0	0	KuCoin	2,028	1,114	2.0	6.0	Binance.US	7.2	343

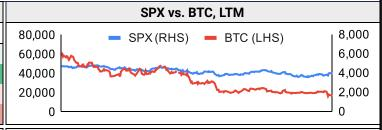


Top Volu	me, 1d, \$m	Top Volume, %20d Avg				
USDT	47,786	GUSD	614%			
BTC	35,128	STX	564%			
ETH	11,941	TWT	275%			
BUSD	7,778	KAVA	236%			
USDC	3,541	FRAX	140%			

Low Volume	e, %20d Avg
STETH	12%
DOGE	23%
HT	28%
USDP	29%
KCS	30%

Traditional Finance

	Global Equity Markets*										
	US	US Grwth	UK	Germany	Japan	HK					
1D	1%	1%	1%	0%	1%	2%					
7D	6%	10%	5%	10%	7%	12%					
90D	-7%	-12%	-3%	6%	-4%	-6%					
365D	-15%	-27%	-10%	-27%	-22%	-20%					

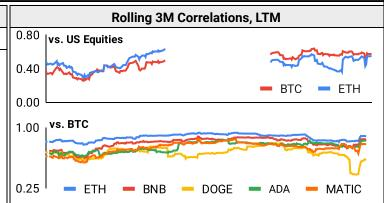


	10-Year Treasury Yields									
	US	Brazil	UK	Germany	Japan	HK				
Last	3.73%	13.08%	3.21%	2.01%	0.24%	3.63%				
1d Chg	-0.07	-0.07	-0.08	-0.09	-0.01	-0.06				

Commodities & FX										
	WTI	Gas	Gold	USD/EUR	USD/JPY					
Last	85.3	5.78	1,780	0.96	139.3					
1d % Chg	-1.9%	-4.2%	0.2%	-0.5%	0.0%					

Correlations

	Intra-Crypto Correlations, LTM										
	втс	ETH	BNB	DOGE	ADA	MATIC					
втс											
ETH	0.89										
BNB	0.84	0.85									
DOGE	0.66	0.67	0.66								
ADA	0.78	0.77	0.77	0.64							
MATIC	0.77	0.82	0.81	0.58	0.74						



Crypto News

SBF says he wants to 'raise liquidity' as puzzling tweets continue - The Block

NY regulator warns against Congress overriding state crypto regimes - The Block

FTX was custodian for majority of tokens on DeFi lending platform Oxygen - The Block

<u>Circle's USDC issuance falls 3 billion from Binance stablecoin conversions - Cointelegraph</u>

FTX hacker is now the 35th largest holder of ETH - Cointelegraph

Paradigm co-founder feels 'deep regret' investing in SBF and FTX - Cointelegraph

Crypto stablecoin issuer Circle adds Apple Pay support - Cointelegraph

FTX bankruptcy freezes millions worth of crypto company funds - Cointelegraph



November 16, 2022

About GSR

GSR is a global leader in digital asset trading, market making, OTC derivatives, and investments. We operate in a culture of excellence and leverage our first-rate reputation, deep relationships and proprietary trading technology to move swiftly and capitalize on market opportunities.

GSR's experienced team brings together decades of institutional trading expertise, while our industry-leading proprietary technology stack anchors everything we do.

Our main service areas are: market making; proprietary and algorithmic trading; client execution; structured products; risk management solutions; and portfolio investments.

For more information or if we can help with anything, please see gsr.io or contact us at gsr@gsr.io.

Follow GSR for more content: <u>Twitter</u> <u>Telegram</u> <u>LinkedIn</u>

Authors

Matt Kunke, Junior Strategist

<u>Twitter</u> <u>Telegram</u> <u>Linkedin</u>

Brian Rudick, Senior Strategist

Telegram LinkedIn

Required Disclosures

*Based on price returns for the following ETFs: VOO, QQQ, EWU, EWG, EWJ, and EWH.

This material is provided by GSR (the "Firm") solely for informational purposes, is intended only for sophisticated, institutional investors and does not constitute an offer or commitment, a solicitation of an offer or commitment, or any advice or recommendation, to enter into or conclude any transaction (whether on the terms shown or otherwise), or to provide investment services in any state or country where such an offer or solicitation or provision would be illegal. The Firm is not and does not act as an advisor or fiduciary in providing this material.

This material is not a research report, and not subject to any of the independence and disclosure standards applicable to research reports prepared pursuant to FINRA or CFTC research rules. This material is not independent of the Firm's proprietary interests, which may conflict with the interests of any counterparty of the Firm. The Firm trades instruments discussed in this material for its own account, may trade contrary to the views expressed in this material, and may have positions in other related instruments.

Information contained herein is based on sources considered to be reliable, but is not guaranteed to be accurate or complete. Any opinions or estimates expressed herein reflect a judgment made by the author(s) as of the date of publication, and are subject to change without notice. Trading and investing in digital assets involves significant risks including price volatility and illiquidity and may not be suitable for all investors. The Firm is not liable whatsoever for any direct or consequential loss arising from the use of this material. Copyright of this material belongs to GSR. Neither this material nor any copy thereof may be taken, reproduced or redistributed, directly or indirectly, without prior written permission of GSR.

Sources

		oodices		
CoinGecko	Santiment	DefiPulse	WoldCoinIndex.com	Yahoo
CoinMarketCap	Skew	TradingView	Investing.com	Google
		DefiLlama		