

November 17, 2022

	Crypto Leaderboard									
Rank	Name	Ticker	Price	24h	7d	30d	24h Vol \$m	MC \$m	1-Year Chart	
1	Bitcoin	BTC	\$16,500	-1%	5%	-15%	24,660	317,321	~~~~	
2	Ethereum	ETH	\$1,193	-2%	9%	-9%	7,884	144,101	~~~~~~~~~~~~~~~~~~~~~~~~~~~~~~~~~~~~~~	
3	Tether	USDT	\$1.00	0%	1%	0%	32,881	65,984	~~~~~~	
4	USD Coin	USDC	\$1.00	0%	1%	0%	3,099	44,494	man man	
5	BNB	BNB	\$266.11	-3%	1%	-2%	960	43,487	~~~~~	
6	Binance	BUSD	\$1.00	0%	0%	0%	7,012	23,109	~~~~~~~~~~~~~~~~~~~~~~~~~~~~~~~~~~~~~~	
7	Ripple	XRP	\$0.38	0%	14%	-19%	1,449	18,952	~~~~~~~~~~~~~~~~~~~~~~~~~~~~~~~~~~~~~~	
8	Dogecoin	DOGE	\$0.08	-3%	12%	40%	596	11,519	~~~~	
9	Cardano	ADA	\$0.32	-3%	2%	-11%	265	11,306	~~~~~	
10	Polygon	MATIC	\$0.87	-4%	8%	1%	547	7,736	~~~~	

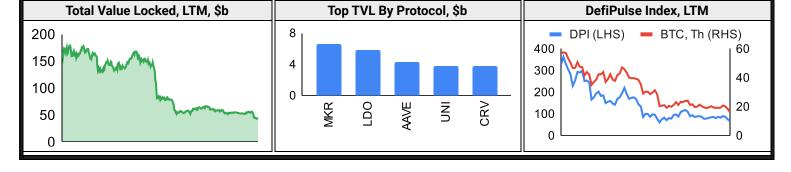
Top & Bottom Performers - Top 100 Tokens

24h	24h		rs	30 [30 Days 90 Days		365	365 Days	
TWT	10%	TWT	111%	TWT	104%	TWT	112%	TWT	84%
APT	9%	GMX	48%	DOGE	40%	LUNC	99%	LEO	27%
XCN	7%	CHZ	45%	CHZ	23%	DOGE	23%	CDAI	1%
LEO	5%	LDO	30%	KLAY	15%	CHZ	15%	GUSD	1%
XRD	-8%	CRO	-14%	HT	-41%	NEAR	-57%	SOL	-94%
TKX	-9%	WBT	-21%	HNT	-44%	SOL	-63%	HNT	-95%
CRV	-9%	HT	-21%	ETHW	-46%	HNT	-64%	AXS	-95%
BTSE	-11%	TKX	-21%	SOL	-56%	ETHW	-92%	LUNC	-100%

Category Performance

Category	7d	30d	90d	180d	365d	Ecosystem	7d	30d	90d	180d	365d
Meme	-12%	7%	-14%	-27%	-73%	Cosmos	-10%	-9%	-18%	-36%	-83%
Currency	-6%	-15%	-14%	-31%	-77%	BSC	0%	-10%	-18%	-16%	-73%
Scaling	-14%	-16%	-31%	-34%	-79%	Polygon	-6%	-14%	-21%	-24%	-77%
Privacy	-5%	-20%	-30%	-47%	-80%	Avalanche	-10%	-22%	-29%	-39%	-82%
IoT/Data/Comp.	-12%	-21%	-33%	-43%	-82%	Tron	-14%	-24%	-23%	-42%	-72%
DEX	-10%	-22%	-29%	-43%	-86%	Gnosis Chain	-7%	-24%	-32%	-43%	-86%
Other DeFi	-8%	-22%	-23%	-30%	-80%	Polkadot	-9%	-25%	-25%	-35%	-84%
Smart Contract	-13%	-24%	-38%	-49%	-83%	Solana	-20%	-42%	-53%	-64%	-91%
Gaming/Entertaiı	-12%	-25%	-41%	-47%	-85%	70%			1-Year E	BTC Domin	ance
CEXs	-19%	-26%	-24%	-33%	-51%	50%					
Lending	-11%	-32%	-39%	-47%	-80%	30%					

DeFi

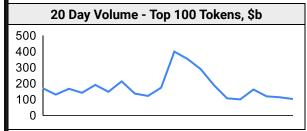




November 17, 2022

Trading Volume

Aggrega	ate Volume	es by Pr	Top Derivatives Exchanges, \$m and bps				Top Spot Exchanges, \$m					
Product	1d	7d	30d	O/I	Exchange	1d Vol	O/I	Mkr	Tkr	Exchange	Score	1d Vol
Spot	20	275	863	n/a	Binance	32,012	23,944	2.0	4.0	Binance	9.9	11,758
Perpetuals	32	449	1,670	10	MEXC	16,599	2,358	2.0	6.0	Coinbase	8.1	1,378
Futures	1	4	10	0	Bybit	5,245	2,431	1.0	6.0	Kraken	7.8	611
Options	0	0	0	0	OKX	7,873	1,042	2.0	5.0	KuCoin	7.5	1,532

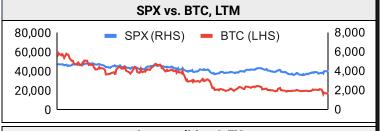


Top Volui	me, 1d, \$m	Top Volume, %20d Avg				
USDT	41,121	GUSD	808%			
BTC	30,895	FRAX	547%			
ETH	10,732	TWT	315%			
BUSD	6,507	XRD	140%			
USDC	3,583	LDO	139%			

Low Volume,	%20d Avg
DOGE	15%
STETH	18%
MINA	23%
SHIB	24%
XAUT	25%

Traditional Finance

	Global Equity Markets*										
	US	US Grwth	UK	Germany	Japan	HK					
1D	-1%	-1%	1%	0%	0%	-1%					
7D	0%	1%	1%	3%	1%	7%					
90D	-6%	-12%	-2%	8%	-2%	-6%					
365D	-16%	-28%	-10%	-27%	-22%	-20%					

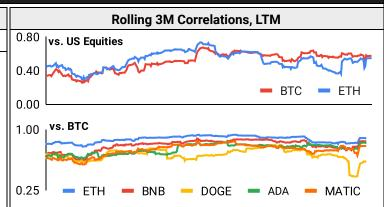


10-Year Treasury Yields										
	US	Brazil	UK	Germany	Japan	HK				
Last	3.76%	13.12%	3.22%	2.01%	0.24%	3.48%				
1d Chg	0.06	-0.06	0.07	0.00	-0.01	-0.21				

Commodities & FX									
	WTI	Gas	Gold	USD/EUR	USD/JPY				
Last	84.1	6.29	1,766	0.97	140.0				
1d % Chg	-1.8%	1.5%	-0.5%	0.5%	0.4%				

Correlations

	Intra-Crypto Correlations, LTM											
	втс	ETH	BNB	DOGE	ADA	MATIC						
втс												
ETH	0.89											
BNB	0.84	0.85										
DOGE	0.66	0.67	0.66									
ADA	0.78	0.77	0.77	0.64								
MATIC	0.77	0.82	0.81	0.58	0.74							



Crypto News

Binance CEO slams Sam Bankman-Fried's behavior, takes aim at Nouriel Roubini - CNBC

US crypto exchanges lead Bitcoin exodus: Over \$1.5B in BTC withdrawn in one week - Cointelegraph

Bitcoin prices sink as FTX contagion spreads and Genesis halts withdrawals: CNBC Crypto World - CNBC Television

As FTX implodes, the crypto exchange model draws scrutiny - The Washington Post

Nayib Bukele announces Bitcoin prescription for El Salvador: 1 BTC a day - Cointelegraph

Republicans Secure US House Majority, Will Shift Path for Crypto Bills - CoinDesk

Binance CEO says crypto 'will be fine' and announces industry recovery fund - CNBC

Binance.US to bid for bankrupt crypto lender Voyager: CoinDesk - The Block



November 17, 2022

About GSR

GSR is a global leader in digital asset trading, market making, OTC derivatives, and investments. We operate in a culture of excellence and leverage our first-rate reputation, deep relationships and proprietary trading technology to move swiftly and capitalize on market opportunities.

GSR's experienced team brings together decades of institutional trading expertise, while our industry-leading proprietary technology stack anchors everything we do.

Our main service areas are: market making; proprietary and algorithmic trading; client execution; structured products; risk management solutions; and portfolio investments.

For more information or if we can help with anything, please see gsr.io or contact us at gsr@gsr.io.

Follow GSR for more content: <u>Twitter Telegram LinkedIn</u>

Authors

Matt Kunke, Junior Strategist

<u>Twitter</u> <u>Telegram</u> <u>Linkedin</u>

Brian Rudick, Senior Strategist

Telegram LinkedIn

Required Disclosures

*Based on price returns for the following ETFs: VOO, QQQ, EWU, EWG, EWJ, and EWH.

This material is provided by GSR (the "Firm") solely for informational purposes, is intended only for sophisticated, institutional investors and does not constitute an offer or commitment, a solicitation of an offer or commitment, or any advice or recommendation, to enter into or conclude any transaction (whether on the terms shown or otherwise), or to provide investment services in any state or country where such an offer or solicitation or provision would be illegal. The Firm is not and does not act as an advisor or fiduciary in providing this material.

This material is not a research report, and not subject to any of the independence and disclosure standards applicable to research reports prepared pursuant to FINRA or CFTC research rules. This material is not independent of the Firm's proprietary interests, which may conflict with the interests of any counterparty of the Firm. The Firm trades instruments discussed in this material for its own account, may trade contrary to the views expressed in this material, and may have positions in other related instruments.

Information contained herein is based on sources considered to be reliable, but is not guaranteed to be accurate or complete. Any opinions or estimates expressed herein reflect a judgment made by the author(s) as of the date of publication, and are subject to change without notice. Trading and investing in digital assets involves significant risks including price volatility and illiquidity and may not be suitable for all investors. The Firm is not liable whatsoever for any direct or consequential loss arising from the use of this material. Copyright of this material belongs to GSR. Neither this material nor any copy thereof may be taken, reproduced or redistributed, directly or indirectly, without prior written permission of GSR.

Sources

DefiLlama

CoinGecko	Santiment	DefiPulse	WoldCoinIndex.com	Yahoo
CoinMarketCap	Skew	TradingView	Investing.com	Google