

# November 18, 2022

	Crypto Leaderboard									
Rank	Name	Ticker	Price	24h	7d	30d	24h Vol \$m	MC \$m	1-Year Chart	
1	Bitcoin	ВТС	\$16,761	2%	-5%	-12%	22,195	321,991	~~~~	
2	Ethereum	ETH	\$1,220	3%	-6%	-5%	6,423	147,055	~~~~~~~~~~~~~~~~~~~~~~~~~~~~~~~~~~~~~~	
3	Tether	USDT	\$1.00	0%	0%	0%	29,008	65,982	~~~~~~	
4	BNB	BNB	\$273.21	3%	-10%	0%	223	44,609	~~~~~	
5	USD Coin	USDC	\$1.00	0%	0%	0%	2,415	44,102	man man	
6	Binance	BUSD	\$1.00	0%	0%	0%	6,468	22,911	~~~~~~~~~~~~~~~~~~~~~~~~~~~~~~~~~~~~~~	
7	Ripple	XRP	\$0.38	2%	-4%	-15%	1,065	19,303	~~~~~~~~~~~~~~~~~~~~~~~~~~~~~~~~~~~~~~	
8	Dogecoin	DOGE	\$0.09	2%	-6%	45%	503	11,715	~~~~	
9	Cardano	ADA	\$0.33	3%	-11%	-6%	225	11,589	~~~~~	
10	Polygon	MATIC	\$0.89	3%	-21%	6%	396	7,934	~~~~	

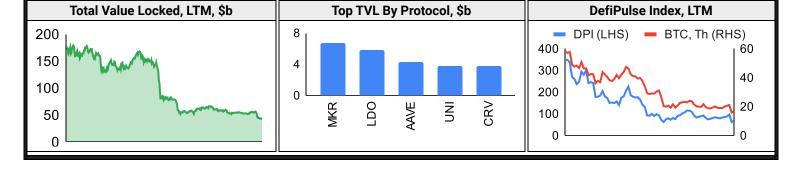
## **Top & Bottom Performers - Top 100 Tokens**

24h		7 Days		30 Days		90 Days		365 Days	
CHZ	15%	TWT	91%	TWT	106%	TWT	113%	TWT	109%
ALGO	11%	CHZ	20%	CHZ	50%	LUNC	101%	LEO	32%
STX	10%	GMX	17%	DOGE	45%	CHZ	40%	GUSD	2%
QNT	8%	XCN	16%	LTC	24%	DOGE	23%	CDAI	2%
HBAR	-2%	CRO	-25%	MKR	-39%	NEAR	-56%	SOL	-93%
GT	-2%	EVMOS	-26%	ETHW	-40%	SOL	-62%	HNT	-94%
TKX	-2%	HT	-26%	HNT	-42%	HNT	-64%	AXS	-94%
BTSE	-4%	TKX	-28%	SOL	-53%	ETHW	-92%	LUNC	-100%

## **Category Performance**

					<u> </u>						
Category	7d	30d	90d	180d	365d	Ecosystem	7d	30d	90d	180d	365d
Meme	-8%	12%	-13%	-27%	-70%	Cosmos	-5%	-2%	-13%	-36%	-80%
Scaling	-7%	-10%	-28%	-36%	-76%	BSC	3%	-7%	-17%	-17%	-69%
Currency	-2%	-11%	-13%	-31%	-75%	Polygon	-2%	-10%	-19%	-27%	-74%
IoT/Data/Comp.	-6%	-17%	-31%	-44%	-80%	Avalanche	-6%	-19%	-28%	-40%	-80%
Gaming/Entertaiı	-5%	-17%	-37%	-46%	-83%	Polkadot	-4%	-19%	-24%	-36%	-82%
Privacy	1%	-17%	-30%	-48%	-78%	Gnosis Chain	-7%	-20%	-30%	-45%	-85%
Other DeFi	-2%	-18%	-20%	-31%	-78%	Tron	-9%	-25%	-22%	-44%	-69%
Smart Contract	-7%	-19%	-37%	-50%	-81%	Solana	-16%	-38%	-52%	-65%	-90%
DEX	-8%	-20%	-29%	-45%	-85%	70%			1-Year E	BTC Domin	ance
CEXs	-10%	-23%	-22%	-32%	-47%	50%					
Lending	-5%	-31%	-38%	-48%	-80%	30%					

### DeFi

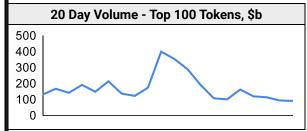




## November 18, 2022

### **Trading Volume**

Aggreg	ate Volume	Top Derivatives Exchanges, \$m and bps					Top Spot Exchanges, \$m					
Product	1d	7d	30d	0/I	Exchange	1d Vol	O/I	Mkr	Tkr	Exchange	Score	1d Vol
Spot	17	222	880	n/a	Binance	27,993	23,006	2.0	4.0	Binance	9.9	10,543
Perpetuals	29	341	1,700	11	окх	7,936	1,035	2.0	5.0	Coinbase	8.1	1,265
Futures	2	4	11	1	Bybit	4,759	2,527	1.0	6.0	Kraken	7.7	502
Options	0	0	0	0	KuCoin	1,337	1,242	2.0	6.0	Binance.US	7.1	196

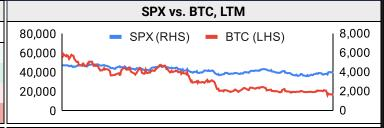


Top Volu	me, 1d, \$m	Top Volume	, %20d Avg
USDT	36,637	GUSD	287%
BTC	28,347	STX	188%
ETH	8,995	TWT	145%
BUSD	5,828	FRAX	126%
USDC	2,835	TON	114%

Low Volume	, %20d Avg
DOGE	14%
SAND	21%
SHIB	21%
HT	23%
KCS	24%

#### **Traditional Finance**

Global Equity Markets*									
	US	US Grwth	UK	Germany	Japan	НК			
1D	0%	0%	0%	0%	0%	1%			
7D	-1%	-1%	1%	0%	-1%	3%			
90D	-5%	-9%	-1%	12%	-1%	-5%			
365D	-16%	-29%	-10%	-27%	-22%	-19%			

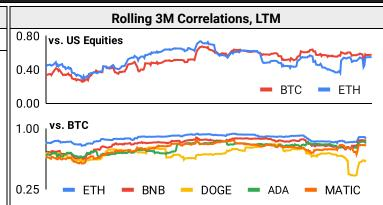


10-Year Treasury Yields									
	US	Brazil	UK	Germany	Japan	HK			
Last	3.79%	13.41%	3.28%	2.03%	0.24%	3.52%			
1d Chg	0.02	0.23	0.08	0.00	0.00	-0.06			

Commodities & FX									
	WTI	Gas	Gold	USD/EUR	USD/JPY				
Last	78.2	6.08	1,762	0.97	140.0				
1d % Chg	-4.3%	-4.5%	-0.1%	0.0%	-0.1%				

#### **Correlations**

	Intra-Crypto Correlations, LTM											
	втс	ETH	BNB	DOGE	ADA	MATIC						
BTC ETH												
ETH	0.89											
BNB	0.84	0.85										
DOGE	0.66	0.67	0.66									
DOGE ADA	0.78	0.77	0.77	0.64								
MATIC	0.76	0.81	0.81	0.58	0.74							



#### **Crypto News**

Bitcoin Holds Firm Above \$16K; Alameda Had 'Secret Exemption' From FTX Liquidation Protocols, New CEO Says - CoinDesk

Startup Arkon Energy Raises \$28M to Further Expand Into Bitcoin Mining - CoinDesk

FTX pitch deck projections not backed by 'viable assumptions,' legal expert says - The Block

Bahamas seized FTX Digital Markets' assets on Nov. 12, regulator now says - The Block

Starkware launches token on Ethereum, but it's not yet tradable - The Block

FTX meltdown triggers FINRA into probing crypto comms - Cointelegraph

Jump Crypto denies rumors that it intends to wind down due to FTX losses - Cointelegraph

\$600M in Bitcoin options expire on Friday, giving bears reason to pin BTC under \$16K - Cointelegraph



## November 18, 2022

#### **About GSR**

GSR is a global leader in digital asset trading, market making, OTC derivatives, and investments. We operate in a culture of excellence and leverage our first-rate reputation, deep relationships and proprietary trading technology to move swiftly and capitalize on market opportunities.

GSR's experienced team brings together decades of institutional trading expertise, while our industry-leading proprietary technology stack anchors everything we do.

Our main service areas are: market making; proprietary and algorithmic trading; client execution; structured products; risk management solutions; and portfolio investments.

For more information or if we can help with anything, please see gsr.io or contact us at gsr@gsr.io.

Follow GSR for more content: <u>Twitter Telegram LinkedIn</u>

#### **Authors**

Matt Kunke, Junior Strategist

<u>Twitter</u> <u>Telegram</u> <u>Linkedin</u>

Brian Rudick, Senior Strategist

Telegram LinkedIn

#### **Required Disclosures**

\*Based on price returns for the following ETFs: VOO, QQQ, EWU, EWG, EWJ, and EWH.

This material is provided by GSR (the "Firm") solely for informational purposes, is intended only for sophisticated, institutional investors and does not constitute an offer or commitment, a solicitation of an offer or commitment, or any advice or recommendation, to enter into or conclude any transaction (whether on the terms shown or otherwise), or to provide investment services in any state or country where such an offer or solicitation or provision would be illegal. The Firm is not and does not act as an advisor or fiduciary in providing this material.

This material is not a research report, and not subject to any of the independence and disclosure standards applicable to research reports prepared pursuant to FINRA or CFTC research rules. This material is not independent of the Firm's proprietary interests, which may conflict with the interests of any counterparty of the Firm. The Firm trades instruments discussed in this material for its own account, may trade contrary to the views expressed in this material, and may have positions in other related instruments.

Information contained herein is based on sources considered to be reliable, but is not guaranteed to be accurate or complete. Any opinions or estimates expressed herein reflect a judgment made by the author(s) as of the date of publication, and are subject to change without notice. Trading and investing in digital assets involves significant risks including price volatility and illiquidity and may not be suitable for all investors. The Firm is not liable whatsoever for any direct or consequential loss arising from the use of this material. Copyright of this material belongs to GSR. Neither this material nor any copy thereof may be taken, reproduced or redistributed, directly or indirectly, without prior written permission of GSR.

		Sources

CoinGecko CoinMarketCap Santiment Skew DefiPulse TradingView DefiLlama WoldCoinIndex.com

Investing.com

Yahoo Google