

# November 2, 2022

	Crypto Leaderboard										
Rank	Name	Ticker	Price	24h	7d	30d	24h Vol \$m	MC \$m	1-Year Chart		
1	Bitcoin	BTC	\$20,408	-1%	2%	4%	29,824	391,727	~~~~		
2	Ethereum	ETH	\$1,557	-2%	7%	17%	18,180	187,411	~~~~		
3	Tether	USDT	\$1.00	0%	0%	0%	52,529	69,420	~~~~		
4	BNB	BNB	\$320.33	0%	12%	12%	1,921	52,259	~~~~		
5	USD Coin	USDC	\$1.00	0%	0%	0%	3,284	42,987	man man		
6	Ripple	XRP	\$0.46	-1%	-1%	-2%	1,261	22,813	~~~~		
7	Binance	BUSD	\$1.00	0%	0%	0%	7,187	21,657	~~~~~~~~~~~~~~~~~~~~~~~~~~~~~~~~~~~~~~		
8	Dogecoin	DOGE	\$0.13	-7%	106%	115%	5,719	17,724	<u></u>		
9	Cardano	ADA	\$0.39	-4%	-3%	-8%	484	13,759	~~~~		
10	Solana	SOL	\$31.35	-5%	1%	-5%	1,255	11,253	~~~~		

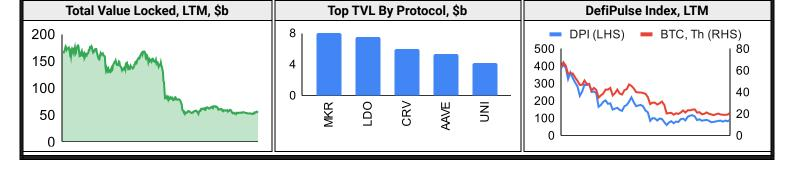
## Top & Bottom Performers - Top 100 Tokens

24h		7 Day	s	30 Days		90 🛭	ays	365 Days	
LTC	9%	DOGE	106%	DOGE	115%	LUNC	122%	LEO	39%
BAT	5%	KLAY	27%	HT	108%	DOGE	93%	CDAI	2%
TON	4%	OSMO	22%	FXS	43%	HT	91%	GUSD	1%
THETA	2%	MINA	22%	OSMO	37%	CHZ	61%	USDC	%
APT	-9%	TON	-13%	XCN	-25%	RUNE	-42%	GRT	-92%
EVMOS	-11%	WBT	-14%	LUNC	-29%	BIT	-43%	FIL	-92%
WBT	-15%	APT	-17%	AXS	-31%	AXS	-51%	AXS	-94%
XCN	-16%	EVMOS	-21%	ETHW	-43%	HNT	-56%	LUNC	-100%

### **Category Performance**

Category	7d	30d	90d	180d	365d	Ecosystem	7d	30d	90d	180d	365d
Meme	45%	51%	22%	-27%	-68%	Cosmos	2%	2%	-11%	-58%	-79%
CEXs	2%	19%	5%	-25%	-31%	Polygon	-2%	2%	-17%	-46%	-76%
DEX	-3%	2%	-25%	-55%	-84%	Tron	-2%	2%	-7%	-45%	-64%
Other DeFi	0%	2%	-11%	-43%	-72%	Polkadot	-4%	1%	-13%	-51%	-83%
Scaling	-6%	0%	-31%	-51%	-73%	Gnosis Chain	-4%	1%	-21%	-55%	-84%
Currency	-1%	-2%	-9%	-40%	-73%	BSC	0%	0%	-16%	-43%	-77%
Privacy	-3%	-4%	-17%	-55%	-77%	Avalanche	-1%	0%	-20%	-48%	-78%
IoT/Data/Comp.	0%	-4%	-24%	-53%	-75%	Solana	-1%	-7%	-26%	-63%	-86%
Smart Contract	-1%	-5%	-23%	-55%	-78%	70%			1-Year E	BTC Domin	ance
Gaming/Entertaiı	2%	-6%	-27%	-54%	-74%	50%					
Lending	-5%	-9%	-10%	-53%	-74%	30%					

#### DeFi

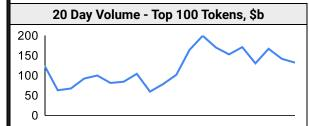




## November 2, 2022

### **Trading Volume**

Aggregate Volumes by Product, \$b				Top Derivatives Exchanges, \$m and bps				Top Spot Exchanges, \$m				
Product	1d	7d	30d	0/I	Exchange	1d Vol	O/I	Mkr	Tkr	Exchange	Score	1d Vol
Spot	27	241	774	n/a	Binance	40,712	31,117	2.0	4.0	Binance	9.9	15,475
Perpetuals	50	487	1,620	20	FTX	4,191	3,591	2.0	7.0	Coinbase	8.1	1,768
Futures	0	3	9	1	Bybit	6,628	3,770	1.0	6.0	FTX	7.9	1,215
Options	0	0	0	0	KuCoin	2,664	2,120	2.0	6.0	Kraken	7.5	490

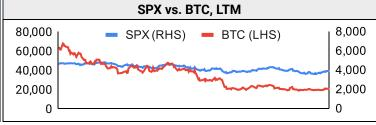


Top Volui	me, 1d, \$m	Top Volume	, %20d Avg
USDT	53,951	BAT	444%
BTC	37,269	LTC	234%
ETH	14,266	CHZ	198%
BUSD	6,424	DOGE	197%
DOGE	4,768	AR	186%

Low Volume	e, %20d Avg
BTSE	7%
STETH	7%
USDP	34%
QNT	39%
FRAX	48%

#### **Traditional Finance**

	Global Equity Markets*									
	US	US Grwth	UK	Germany	Japan	HK				
1D	0%	-1%	1%	1%	1%	4%				
7D	1%	-1%	1%	-1%	0%	0%				
90D	-7%	-15%	-8%	-8%	-9%	-21%				
365D	-17%	-29%	-16%	-36%	-27%	-32%				

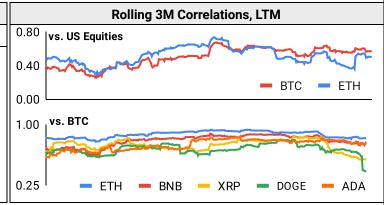


10-Year Treasury Yields										
	US	Brazil	UK	Germany	Japan	HK				
Last	4.03%	11.74%	3.49%	2.15%	0.24%	3.94%				
1d Chg	-0.02	-0.05	0.03	0.02	-0.01	-0.07				

Commodities & FX									
	WTI	Gas	Gold	USD/EUR	USD/JPY				
Last	88.2	6.12	1,659	1.01	147.1				
1d % Chg	-0.2%	7.1%	0.6%	-0.3%	-0.8%				

#### **Correlations**

	Intra-Crypto Correlations, LTM										
	втс	ETH	BNB	XRP	DOGE	ADA					
втс											
ETH	0.88										
BNB	0.82	0.84									
XRP	0.72	0.72	0.73								
DOGE	0.64	0.64	0.64	0.59							
ADA	0.76	0.75	0.74	0.72	0.62						



#### **Crypto News**

MoneyGram Introduces New Crypto Service Enabling Customers to Buy, Sell and Hold Cryptocurrency via the MoneyGram App - PR Newswire South African grocery giant 'Pick n Pay' intends to accept Bitcoin in all stores nationwide - Cointelegraph

Bankrupt mining provider Compute North sells assets to its former lender - The Block

ZkSync adds support for new coding languages on its network - The Block

MetaMask rolls out NFT portfolio value tracker with new partnership - Cointelegraph

Deribit crypto exchange halts withdrawals amid \$28M hot wallet hack - Cointelegraph

Stablecoin issuers Circle and Paxos gain approvals in Singapore - Cointelegraph

Lightning Network releases emergency update after critical bug on LND nodes - Cointelegraph



## November 2, 2022

#### **About GSR**

GSR is a global leader in digital asset trading, market making, OTC derivatives, and investments. We operate in a culture of excellence and leverage our first-rate reputation, deep relationships and proprietary trading technology to move swiftly and capitalize on market opportunities.

GSR's experienced team brings together decades of institutional trading expertise, while our industry-leading proprietary technology stack anchors everything we do.

Our main service areas are: market making; proprietary and algorithmic trading; client execution; structured products; risk management solutions; and portfolio investments.

For more information or if we can help with anything, please see gsr.io or contact us at gsr@gsr.io.

Follow GSR for more content: <u>Twitter</u> <u>Telegram</u> <u>LinkedIn</u>

#### **Authors**

Matt Kunke, Junior Strategist

<u>Twitter</u> <u>Telegram</u> <u>Linkedin</u>

Brian Rudick, Senior Strategist

Telegram LinkedIn

#### **Required Disclosures**

\*Based on price returns for the following ETFs: VOO, QQQ, EWU, EWG, EWJ, and EWH.

This material is provided by GSR (the "Firm") solely for informational purposes, is intended only for sophisticated, institutional investors and does not constitute an offer or commitment, a solicitation of an offer or commitment, or any advice or recommendation, to enter into or conclude any transaction (whether on the terms shown or otherwise), or to provide investment services in any state or country where such an offer or solicitation or provision would be illegal. The Firm is not and does not act as an advisor or fiduciary in providing this material.

This material is not a research report, and not subject to any of the independence and disclosure standards applicable to research reports prepared pursuant to FINRA or CFTC research rules. This material is not independent of the Firm's proprietary interests, which may conflict with the interests of any counterparty of the Firm. The Firm trades instruments discussed in this material for its own account, may trade contrary to the views expressed in this material, and may have positions in other related instruments.

Information contained herein is based on sources considered to be reliable, but is not guaranteed to be accurate or complete. Any opinions or estimates expressed herein reflect a judgment made by the author(s) as of the date of publication, and are subject to change without notice. Trading and investing in digital assets involves significant risks including price volatility and illiquidity and may not be suitable for all investors. The Firm is not liable whatsoever for any direct or consequential loss arising from the use of this material. Copyright of this material belongs to GSR. Neither this material nor any copy thereof may be taken, reproduced or redistributed, directly or indirectly, without prior written permission of GSR.

		Sources			
CoinGecko	Santiment	DefiPulse	WoldCoinIndex.com	Yahoo	
CoinMarketCap	Skew	TradingView DefiLlama	Investing.com	Google	