

November 21, 2022

	Crypto Leaderboard										
Rank	Name	Ticker	Price	24h	7d	30d	24h Vol \$m	MC \$m	1-Year Chart		
1	Bitcoin	ВТС	\$16,183	-3%	-1%	-16%	24,849	310,638	~~~~		
2	Ethereum	ETH	\$1,137	-4%	-7%	-14%	8,593	136,763	~~~~~~~~~~~~~~~~~~~~~~~~~~~~~~~~~~~~~~		
3	Tether	USDT	\$1.00	0%	0%	0%	37,846	65,892	~~~~~~		
4	USD Coin	USDC	\$1.00	0%	0%	0%	5,548	44,613	Janaan		
5	BNB	BNB	\$261.39	-3%	-6%	-4%	1,050	42,628	~~~~~		
6	Binance	BUSD	\$1.00	0%	0%	0%	8,786	22,899	mmh		
7	Ripple	XRP	\$0.35	-6%	4%	-24%	1,474	17,815	~~~~~~~~~~~~~~~~~~~~~~~~~~~~~~~~~~~~~~		
8	Cardano	ADA	\$0.31	-3%	-6%	-12%	343	10,867	~~~~		
9	Dogecoin	DOGE	\$0.08	-7%	-11%	28%	803	10,522	~~~~		
10	Polygon	MATIC	\$0.81	-4%	-9%	-3%	557	7,193	~~~~		

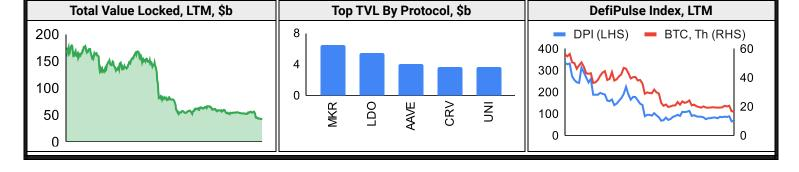
Top & Bottom Performers - Top 100 Tokens

24h		7 Days		30 Days		90 Days		365 Days	
HT	11%	OKB	12%	TWT	81%	TWT	98%	TWT	73%
XEM	6%	XEM	9%	DOGE	28%	LUNC	47%	LEO	18%
TWT	3%	GMX	9%	OKB	27%	OKB	14%	CDAI	2%
XMR	1%	AR	8%	GMX	20%	DOGE	11%	GUSD	1%
NEAR	-9%	BTSE	-19%	ETHW	-51%	CRV	-57%	GRT	-94%
LEO	-9%	CRV	-20%	EVMOS	-52%	NEAR	-64%	SOL	-95%
ALGO	-13%	NEAR	-21%	APT	-55%	SOL	-66%	AXS	-95%
CHZ	-17%	TKX	-30%	SOL	-57%	ETHW	-94%	LUNC	-100%

Category Performance

outegory r errormance											
Category	7d	30d	90d	180d	365d	Ecosystem	7d	30d	90d	180d	365d
Meme	-2%	10%	-17%	-25%	-77%	BSC	-3%	-9%	-22%	-19%	-73%
Currency	-3%	-16%	-21%	-32%	-77%	Cosmos	-8%	-10%	-26%	-40%	-84%
Scaling	-6%	-18%	-36%	-35%	-80%	Polygon	-4%	-14%	-27%	-28%	-77%
IoT/Data/Comp.	-3%	-21%	-37%	-44%	-83%	Avalanche	-6%	-22%	-36%	-42%	-82%
DEX	-5%	-22%	-36%	-48%	-87%	Polkadot	-5%	-22%	-31%	-37%	-84%
Other DeFi	-4%	-22%	-29%	-30%	-81%	Tron	0%	-22%	-23%	-46%	-71%
Privacy	-2%	-23%	-37%	-49%	-82%	Gnosis Chain	-9%	-24%	-38%	-48%	-87%
Smart Contract	-5%	-25%	-42%	-51%	-83%	Solana	-8%	-41%	-56%	-65%	-92%
Gaming/Entertaiı	-6%	-25%	-47%	-50%	-86%	70%			1-Year E	BTC Domin	ance
CEXs	-4%	-26%	-27%	-34%	-52%	50%					
Lending	-3%	-33%	-43%	-48%	-83%	30%					

DeFi

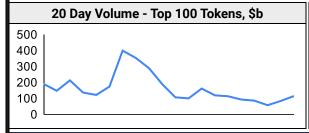




November 21, 2022

Trading Volume

Aggreg	ate Volume	es by Pr	oduct, \$b		Top Derivatives Exchanges, \$m and bps					Top Spot Exchanges, \$m		
Product	1d	7d	30d	0/I	Exchange	1d Vol	O/I	Mkr	Tkr	Exchange	Score	1d Vol
Spot	23	144	839	n/a	Binance	37,268	23,654	2.0	4.0	Binance	9.9	14,103
Perpetuals	37	228	1,580	10	Bybit	6,959	2,393	1.0	6.0	Coinbase	8.2	1,590
Futures	9	5	13	1	окх	7,975	967	2.0	5.0	Kraken	7.8	624
Options	0	0	0	0	KuCoin	2,014	1,236	2.0	6.0	Binance.US	7.1	222

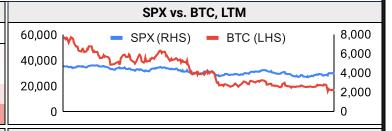


Top Volui	me, 1d, \$m	Top Volume, %20d Avg				
USDT	47,071	XEM	640%			
BTC	30,969	BTSE	516%			
ETH	11,603	GUSD	254%			
BUSD	8,001	XRD	193%			
USDC	5,933	MIOTA	186%			

Low Volume	, %20d Avg
STETH	26%
SOL	30%
PAXG	30%
BIT	35%
FTM	35%

Traditional Finance

	Global Equity Markets*									
	US	US Grwth	UK	Germany	Japan	HK				
1D	0%	0%	0%	0%	0%	-2%				
7D	0%	0%	2%	1%	0%	0%				
90D	-4%	-9%	0%	13%	-2%	-6%				
1D 7D 90D 365D	-15%	-29%	-8%	-25%	-22%	-21%				

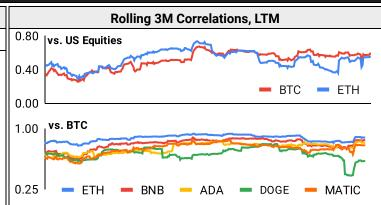


10-Year Treasury Yields									
	US	Brazil	UK	Germany	Japan	HK			
Last	3.81%	13.18%	3.25%	2.00%	0.25%	3.65%			
1d Chg	-0.01	-0.06	0.01	-0.02	0.00	-0.06			

Commodities & FX										
	WTI	Gas	Gold	USD/EUR	USD/JPY					
Last	79.3	6.60	1,745	0.98	141.7					
1d % Chg	-1.0%	4.7%	-0.5%	0.8%	1.0%					

Correlations

	Intra-Crypto Correlations, LTM										
	ВТС	ETH	BNB	ADA	DOGE	MATIC					
втс											
ETH	0.89										
BNB	0.84	0.85									
ADA	0.78	0.77	0.77								
DOGE	0.66	0.67	0.66	0.64							
MATIC	0.76	0.81	0.81	0.74	0.58						



Crypto News

Governments should not over-regulate after FTX, lead MiCA negotiator says - The Block

Bitcoin lender and custodian Unchained Capital announces job cuts - The Block

First official DAO in the US to fight SEC without attorneys - Cointelegraph

Billionaire investor Bill Ackman says 'crypto is here to stay' - Cointelegraph

Crypto sleuth debunks 3 biggest misconceptions about the FTX hack - Cointelegraph

FTX owes over \$3 billion to its 50 biggest creditors: Bankruptcy filing - Cointelegraph

FTX funds on the move as thief converts thousands of ETH into Bitcoin - Cointelegraph

GBTC Bitcoin discount nears 50% on FTX woes as investors stock up - Cointelegraph



November 21, 2022

About GSR

GSR is a global leader in digital asset trading, market making, OTC derivatives, and investments. We operate in a culture of excellence and leverage our first-rate reputation, deep relationships and proprietary trading technology to move swiftly and capitalize on market opportunities.

GSR's experienced team brings together decades of institutional trading expertise, while our industry-leading proprietary technology stack anchors everything we do.

Our main service areas are: market making; proprietary and algorithmic trading; client execution; structured products; risk management solutions; and portfolio investments.

For more information or if we can help with anything, please see gsr.io or contact us at gsr@gsr.io.

Follow GSR for more content: <u>Twitter</u> <u>Telegram</u> <u>LinkedIn</u>

Authors

Matt Kunke, Junior Strategist

<u>Twitter Telegram Linkedin</u>

Brian Rudick, Senior Strategist

Telegram LinkedIn

Required Disclosures

*Based on price returns for the following ETFs: VOO, QQQ, EWU, EWG, EWJ, and EWH.

This material is provided by GSR (the "Firm") solely for informational purposes, is intended only for sophisticated, institutional investors and does not constitute an offer or commitment, a solicitation of an offer or commitment, or any advice or recommendation, to enter into or conclude any transaction (whether on the terms shown or otherwise), or to provide investment services in any state or country where such an offer or solicitation or provision would be illegal. The Firm is not and does not act as an advisor or fiduciary in providing this material.

This material is not a research report, and not subject to any of the independence and disclosure standards applicable to research reports prepared pursuant to FINRA or CFTC research rules. This material is not independent of the Firm's proprietary interests, which may conflict with the interests of any counterparty of the Firm. The Firm trades instruments discussed in this material for its own account, may trade contrary to the views expressed in this material, and may have positions in other related instruments.

Information contained herein is based on sources considered to be reliable, but is not guaranteed to be accurate or complete. Any opinions or estimates expressed herein reflect a judgment made by the author(s) as of the date of publication, and are subject to change without notice. Trading and investing in digital assets involves significant risks including price volatility and illiquidity and may not be suitable for all investors. The Firm is not liable whatsoever for any direct or consequential loss arising from the use of this material. Copyright of this material belongs to GSR. Neither this material nor any copy thereof may be taken, reproduced or redistributed, directly or indirectly, without prior written permission of GSR.

Sources

CoinGecko	Santiment	DefiPulse	WoldCoinIndex.com	Yahoo
CoinMarketCap	Skew	TradingView	Investing.com	Google
		DefiLlama		