

November 22, 2022

	Crypto Leaderboard									
Rank	Name	Ticker	Price	24h	7d	30d	24h Vol \$m	MC \$m	1-Year Chart	
1	Bitcoin	ВТС	\$16,137	0%	-3%	-18%	28,905	310,468	~~~~	
2	Ethereum	ETH	\$1,130	-1%	-9%	-17%	10,735	136,306	~~~~~	
3	Tether	USDT	\$1.00	0%	0%	0%	41,257	65,591	~~~~~	
4	USD Coin	USDC	\$1.00	0%	0%	0%	3,737	44,208	Janaan	
5	BNB	BNB	\$263.42	1%	-5%	-5%	988	43,035	~~~~~	
6	Binance	BUSD	\$1.00	0%	0%	0%	9,766	22,879	mmh	
7	Ripple	XRP	\$0.37	4%	-2%	-21%	1,649	18,662	~~~~~	
8	Cardano	ADA	\$0.32	1%	-5%	-13%	393	11,049	~~~~~	
9	Dogecoin	DOGE	\$0.08	2%	-10%	29%	893	10,714	~~~~	
10	Polygon	MATIC	\$0.85	4%	-7%	-6%	805	7,549	~~~~~	

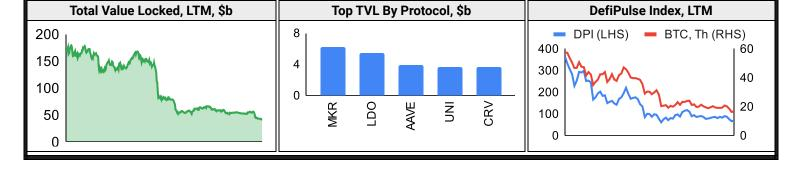
Top & Bottom Performers - Top 100 Tokens

			<u>. </u>		<u> </u>					
24h	24h		7 Days		30 Days		90 Days		365 Days	
CRV	17%	LTC	22%	TWT	99%	TWT	116%	TWT	102%	
LTC	12%	BNX	9%	DOGE	29%	LUNC	54%	LEO	14%	
LINK	10%	OKB	8%	LTC	28%	BNX	24%	CDAI	2%	
TWT	9%	APE	6%	OKB	27%	LTC	22%	GUSD	1%	
XMR	-5%	NEAR	-18%	ETHW	-50%	EVMOS	-61%	GRT	-94%	
AAVE	-5%	EVMOS	-18%	EVMOS	-54%	NEAR	-62%	SOL	-95%	
CHZ	-7%	XRD	-25%	APT	-55%	SOL	-67%	AXS	-95%	
XCN	-7%	TKX	-26%	SOL	-60%	ETHW	-93%	LUNC	-100%	

Category Performance

Cuttogery 1 crisimumos											
Category	7d	30d	90d	180d	365d	Ecosystem	7d	30d	90d	180d	365d
Meme	-4%	8%	-15%	-19%	-76%	BSC	-2%	-8%	-20%	-9%	-71%
Currency	-1%	-14%	-18%	-26%	-76%	Cosmos	-5%	-9%	-24%	-32%	-83%
Scaling	-7%	-21%	-34%	-28%	-79%	Polygon	-5%	-15%	-26%	-20%	-76%
IoT/Data/Comp.	-6%	-22%	-36%	-40%	-82%	Polkadot	-5%	-20%	-30%	-31%	-83%
DEX	-7%	-23%	-35%	-42%	-86%	Tron	-1%	-22%	-22%	-45%	-69%
Privacy	-3%	-24%	-37%	-46%	-81%	Avalanche	-8%	-24%	-35%	-36%	-82%
Other DeFi	-7%	-24%	-30%	-25%	-80%	Gnosis Chain	-9%	-25%	-37%	-43%	-86%
Smart Contract	-7%	-26%	-42%	-48%	-82%	Solana	-9%	-40%	-54%	-60%	-91%
Gaming/Entertaiı	-9%	-27%	-47%	-46%	-87%	70%			1-Year E	BTC Domin	ance
CEXs	-7%	-27%	-28%	-31%	-51%	50%					
Lending	-7%	-35%	-42%	-45%	-82%	30%					

DeFi

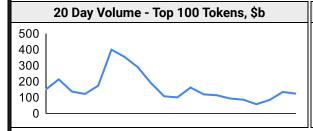




November 22, 2022

Trading Volume

Aggreg	ate Volume	es by Pr	oduct, \$b		Top Derivatives Exchanges, \$m and bps					Top Spot Exchanges, \$m		
Product	1d	7d	30d	0/I	Exchange	1d Vol	O/I	Mkr	Tkr	Exchange	Score	1d Vol
Spot	27	142	837	n/a	Binance	48,571	24,534	2.0	4.0	Binance	9.9	15,083
Perpetuals	48	224	1,560	10	Bybit	8,740	2,443	1.0	6.0	Coinbase	8.3	2,163
Futures	2	14	23	1	KuCoin	2,294	1,315	2.0	6.0	Kraken	7.9	903
Options	0	0	0	0	окх	8,048	969	2.0	5.0	Binance.US	7.2	296

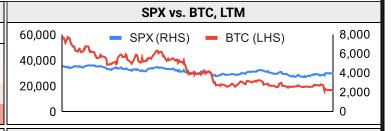


Top Volui	me, 1d, \$m	Top Volume	, %20d Avg
USDT	48,788	CRV	547%
BTC	34,930	BTSE	513%
ETH	14,228	XRD	179%
BUSD	8,852	BNX	147%
USDC	4,312	GMX	138%

Low Volume	, %20d Avg
STETH	27%
SOL	29%
FTM	34%
CRO	38%
STX	39%

Traditional Finance

	Global Equity Markets*									
	US	US Grwth	UK	Germany	Japan	HK				
1D	0%	-1%	0%	-1%	-1%	-1%				
7D	-1%	-3%	1%	0%	-1%	-3%				
90D	-5%	-11%	0%	11%	-2%	-6%				
365D	-16%	-29%	-9%	-26%	-23%	-22%				

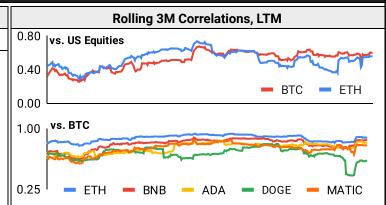


	10-Year Treasury Yields								
	US	Brazil	UK	Germany	Japan	HK			
Last	3.80%	13.31%	3.20%	2.00%	0.24%	3.62%			
1d Chg	-0.03	-0.07	0.02	0.02	-0.01	-0.06			

Commodities & FX									
	WTI Gas Gold USD/EUR USD/JPY								
Last	81.2	6.59	1,743	0.98	141.5				
1d % Chg	1.5%	-2.7%	0.2%	-0.1%	-0.4%				

Correlations

	Intra-Crypto Correlations, LTM										
	втс	ETH	BNB	ADA	DOGE	MATIC					
втс											
ETH	0.89										
BNB	0.84	0.85									
ADA	0.78	0.77	0.77								
BTC ETH BNB ADA DOGE MATIC	0.66	0.67	0.66	0.64							
MATIC	0.77	0.81	0.81	0.74	0.58						



Crypto News

FTX Group has cash balance of \$1.24 billion, new bankruptcy filing shows - The Block

Binance will not invest in crypto lender Genesis: WSJ - The Block

CoinMarketCap launches proof-of-reserve tracker for crypto exchanges - Cointelegraph

FTX ordered to pay reimbursement fees to Bahamian regulators - Cointelegraph

Uniswap's new privacy policy sees backlash from decentralization buffs - Cointelegraph

Iris Energy to cut mining hardware after defaulting on \$108M loan - Cointelegraph

HashFlare founders arrested in 'astounding' \$575M crypto fraud scheme - Cointelegraph

Genesis denies 'imminent' plans to file for bankruptcy - Cointelegraph



November 22, 2022

About GSR

GSR is a global leader in digital asset trading, market making, OTC derivatives, and investments. We operate in a culture of excellence and leverage our first-rate reputation, deep relationships and proprietary trading technology to move swiftly and capitalize on market opportunities.

GSR's experienced team brings together decades of institutional trading expertise, while our industry-leading proprietary technology stack anchors everything we do.

Our main service areas are: market making; proprietary and algorithmic trading; client execution; structured products; risk management solutions; and portfolio investments.

For more information or if we can help with anything, please see gsr.io or contact us at gsr@gsr.io.

Follow GSR for more content: <u>Twitter Telegram LinkedIn</u>

Authors

Matt Kunke, Junior Strategist

<u>Twitter</u> <u>Telegram</u> <u>Linkedin</u>

Brian Rudick, Senior Strategist

Telegram LinkedIn

Required Disclosures

*Based on price returns for the following ETFs: VOO, QQQ, EWU, EWG, EWJ, and EWH.

This material is provided by GSR (the "Firm") solely for informational purposes, is intended only for sophisticated, institutional investors and does not constitute an offer or commitment, a solicitation of an offer or commitment, or any advice or recommendation, to enter into or conclude any transaction (whether on the terms shown or otherwise), or to provide investment services in any state or country where such an offer or solicitation or provision would be illegal. The Firm is not and does not act as an advisor or fiduciary in providing this material.

This material is not a research report, and not subject to any of the independence and disclosure standards applicable to research reports prepared pursuant to FINRA or CFTC research rules. This material is not independent of the Firm's proprietary interests, which may conflict with the interests of any counterparty of the Firm. The Firm trades instruments discussed in this material for its own account, may trade contrary to the views expressed in this material, and may have positions in other related instruments.

Information contained herein is based on sources considered to be reliable, but is not guaranteed to be accurate or complete. Any opinions or estimates expressed herein reflect a judgment made by the author(s) as of the date of publication, and are subject to change without notice. Trading and investing in digital assets involves significant risks including price volatility and illiquidity and may not be suitable for all investors. The Firm is not liable whatsoever for any direct or consequential loss arising from the use of this material. Copyright of this material belongs to GSR. Neither this material nor any copy thereof may be taken, reproduced or redistributed, directly or indirectly, without prior written permission of GSR.

		Sources		
CoinGecko	Santiment	DefiPulse	WoldCoinIndex.com	Yahoo
CoinMarketCap	Skew	TradingView	Investing.com	Google
		DefiLlama		