

# November 3, 2022

	Crypto Leaderboard									
Rank	Name	Ticker	Price	24h	7d	30d	24h Vol \$m	MC \$m	1-Year Chart	
1	Bitcoin	BTC	\$20,091	-2%	-3%	-1%	55,503	385,876		
2	Ethereum	ETH	\$1,530	-2%	-3%	13%	30,558	183,829	~~~~	
3	Tether	USDT	\$1.00	0%	0%	0%	73,202	69,373	~~~~~	
4	BNB	BNB	\$329.59	3%	14%	10%	65	53,671	~~~~	
5	USD Coin	USDC	\$1.00	0%	0%	0%	5,564	42,563	manne.	
6	Ripple	XRP	\$0.45	0%	-3%	-5%	1,545	22,751	~~~~	
7	Binance	BUSD	\$0.99	-1%	-1%	0%	22,241	21,914	www.hr	
8	Dogecoin	DOGE	\$0.13	-1%	77%	96%	4,355	17,665	<u></u>	
9	Cardano	ADA	\$0.39	-1%	-3%	-10%	630	13,674		
10	Solana	SOL	\$31.11	-1%	-1%	-9%	1,948	11,222	~~~	

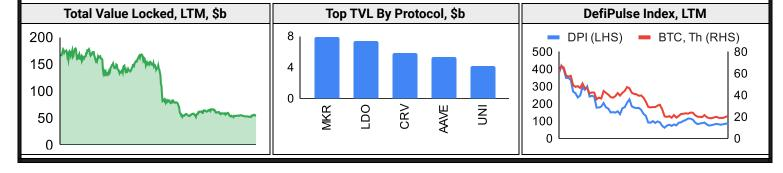
## **Top & Bottom Performers - Top 100 Tokens**

24h		7 Days		30 [	30 Days		ays	365 Days	
AR	49%	DOGE	77%	HT	107%	LUNC	121%	LEO	37%
FTM	17%	AR	40%	DOGE	96%	HT	93%	CDAI	2%
FLOW	13%	MINA	21%	AR	55%	DOGE	85%	GUSD	1%
FIL	11%	FTM	20%	OSMO	37%	CHZ	62%	BUSD	0%
NEXO	-3%	TON	-18%	LUNC	-27%	RUNE	-46%	FIL	-91%
WBT	-4%	EVMOS	-20%	XCN	-28%	BIT	-48%	GRT	-91%
FTT	-5%	APT	-21%	AXS	-32%	AXS	-52%	AXS	-94%
XCN	-6%	WBT	-25%	ETHW	-35%	HNT	-55%	LUNC	-100%

## **Category Performance**

Category	7d	30d	90d	180d	365d	Ecosystem	7d	30d	90d	180d	365d
Meme	41%	43%	18%	-25%	-63%	Polygon	6%	6%	-16%	-40%	-76%
CEXs	3%	18%	3%	-24%	-32%	Cosmos	8%	6%	-10%	-54%	-79%
DEX	-1%	3%	-26%	-52%	-84%	Tron	-2%	3%	-9%	-43%	-64%
Scaling	0%	2%	-31%	-47%	-72%	Polkadot	1%	3%	-15%	-48%	-82%
IoT/Data/Comp.	10%	1%	-23%	-47%	-74%	Gnosis Chain	3%	2%	-22%	-51%	-83%
Other DeFi	4%	1%	-14%	-40%	-71%	BSC	6%	1%	-16%	-39%	-76%
Smart Contract	3%	-4%	-26%	-53%	-78%	Avalanche	4%	0%	-21%	-44%	-78%
Privacy	0%	-4%	-26%	-52%	-76%	Solana	3%	-7%	-28%	-61%	-86%
Currency	1%	-5%	-12%	-39%	-74%	70%			1-Year E	BTC Domin	ance
Gaming/Entertaiı	5%	-6%	-29%	-52%	-73%	50%					
Lending	-2%	-11%	-14%	-51%	-74%	30%				•	

## DeFi

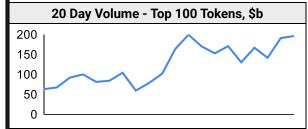




## November 3, 2022

## **Trading Volume**

Aggrega	te Volume	es by Pr	oduct, \$b		Top Derivatives Exchanges, \$m and bps					Top Spot Exchanges, \$m		
Product	1d	7d	30d	O/I	Exchange	1d Vol	O/I	Mkr	Tkr	Exchange	Score	1d Vol
Spot	39	231	773	n/a	Binance	67,370	30,987	2.0	4.0	Binance	9.9	22,476
Perpetuals	84	450	1,610	21	FTX	8,704	3,380	2.0	7.0	Coinbase	8.3	3,206
Futures	0	2	9	1	Bybit	13,096	3,869	1.0	6.0	FTX	8.1	2,010
Options	0	0	0	0	MEXC	28,508	2,080	2.0	6.0	Kraken	7.6	735

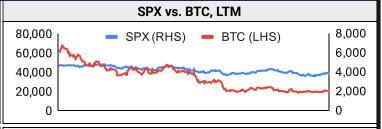


Top Volur	ne, 1d, \$m	Top Volume, %20d Avg				
USDT	79,441	AR	855%			
BTC	56,681	FLOW	456%			
ETH	23,508	BAT	358%			
BUSD	9,077	FTM	344%			
USDC	5,381	FIL	325%			

Low Volume	e, %20d Avg
BTSE	15%
STETH	21%
FRAX	35%
USDP	42%
QNT	53%

## **Traditional Finance**

	Global Equity Markets*										
	US	US Grwth	UK	Germany	Japan	HK					
1D	-3%	-3%	-2%	-2%	-1%	1%					
7D	-1%	-3%	-1%	-2%	1%	1%					
90D	-9%	-17%	-9%	-9%	-10%	-20%					
365D	-19%	-32%	-18%	-38%	-28%	-31%					

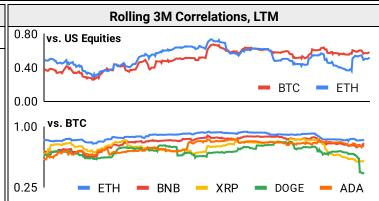


10-Year Treasury Yields										
	US	Brazil	UK	Germany	Japan	HK				
Last	4.21%	11.74%	3.55%	2.28%	0.25%	4.05%				
1d Chg	0.15	-0.05	0.15	0.14	0.00	-0.07				

Commodities & FX										
	WTI	Gas	Gold	USD/EUR	USD/JPY					
Last	88.6	6.15	1,624	1.03	148.3					
1d % Chg	-1.6%	-1.9%	-1.6%	0.7%	0.3%					

#### **Correlations**

	Intra-Crypto Correlations, LTM											
	втс	ETH	BNB	XRP	DOGE	ADA						
втс												
ETH	0.88											
BNB	0.82	0.84										
XRP	0.73	0.73	0.73									
DOGE	0.64	0.64	0.64	0.59								
ADA	0.76	0.75	0.74	0.72	0.62							



### **Crypto News**

Coinbase Chief Product Officer Steps Down: 'Time to Get Off the Ride' - Decrypt

Dapper Labs' Feldman: 'A difficult day' as company lays off 22% of staff - The Block

Iris Energy faces default by Nov. 8 on financed bitcoin miners - The Block

1,000 Solana validators go offline as Hetzner blocks server access - The Block

Evmos developers raise \$27 million in a token sale led by Polychain - The Block

Lightning Network developers fix critical bug that caused node downtime - The Block

New oracle system to help DApps retrieve millions lost to MEV - Cointelegraph

Arbitrum transaction activity rockets 550% since August: Delphi Digital - Cointelegraph



## November 3, 2022

#### **About GSR**

GSR is a global leader in digital asset trading, market making, OTC derivatives, and investments. We operate in a culture of excellence and leverage our first-rate reputation, deep relationships and proprietary trading technology to move swiftly and capitalize on market opportunities.

GSR's experienced team brings together decades of institutional trading expertise, while our industry-leading proprietary technology stack anchors everything we do.

Our main service areas are: market making; proprietary and algorithmic trading; client execution; structured products; risk management solutions; and portfolio investments.

For more information or if we can help with anything, please see gsr.io or contact us at gsr@gsr.io.

Follow GSR for more content: <u>Twitter</u> <u>Telegram</u> <u>LinkedIn</u>

#### **Authors**

Matt Kunke, Junior Strategist

<u>Twitter</u> <u>Telegram</u> <u>Linkedin</u>

Brian Rudick, Senior Strategist

Telegram LinkedIn

#### **Required Disclosures**

\*Based on price returns for the following ETFs: VOO, QQQ, EWU, EWG, EWJ, and EWH.

This material is provided by GSR (the "Firm") solely for informational purposes, is intended only for sophisticated, institutional investors and does not constitute an offer or commitment, a solicitation of an offer or commitment, or any advice or recommendation, to enter into or conclude any transaction (whether on the terms shown or otherwise), or to provide investment services in any state or country where such an offer or solicitation or provision would be illegal. The Firm is not and does not act as an advisor or fiduciary in providing this material.

This material is not a research report, and not subject to any of the independence and disclosure standards applicable to research reports prepared pursuant to FINRA or CFTC research rules. This material is not independent of the Firm's proprietary interests, which may conflict with the interests of any counterparty of the Firm. The Firm trades instruments discussed in this material for its own account, may trade contrary to the views expressed in this material, and may have positions in other related instruments.

Information contained herein is based on sources considered to be reliable, but is not guaranteed to be accurate or complete. Any opinions or estimates expressed herein reflect a judgment made by the author(s) as of the date of publication, and are subject to change without notice. Trading and investing in digital assets involves significant risks including price volatility and illiquidity and may not be suitable for all investors. The Firm is not liable whatsoever for any direct or consequential loss arising from the use of this material. Copyright of this material belongs to GSR. Neither this material nor any copy thereof may be taken, reproduced or redistributed, directly or indirectly, without prior written permission of GSR.

Sources

·	·	·	·	·
CoinGecko	Santiment	DefiPulse	WoldCoinIndex.com	Yahoo
SomeSome	Santimont	Bom also	11014001111140200111	. anos
Onlin MandantOnia	Observe	Top allowal flavor	Lance attack and a second	0!-
CoinMarketCap	Skew	TradingView	Investing.com	Google
		DefiLlama		
		Deliciana		