

# November 9, 2022

				Cryp	to Leade	rboard			
Rank	Name	Ticker	Price	24h	7d	30d	24h Vol \$m	MC \$m	1-Year Chart
1	Bitcoin	ВТС	\$17,740	-9%	-13%	-7%	95,847	339,843	
2	Ethereum	ETH	\$1,236	-15%	-22%	-5%	37,885	148,489	~~~~
3	Tether	USDT	\$1.00	0%	0%	0%	141,818	69,919	~~~~~
4	BNB	BNB	\$301.20	-7%	-7%	11%	6,693	49,078	~~~~
5	USD Coin	USDC	\$1.00	1%	0%	0%	11,655	42,971	man
6	Binance	BUSD	\$1.01	0%	1%	0%	30,433	23,124	www.
7	Ripple	XRP	\$0.38	-12%	-17%	-23%	4,519	19,263	~~~~
8	Cardano	ADA	\$0.36	-7%	-9%	-9%	1,473	12,747	
9	Dogecoin	DOGE	\$0.09	-7%	-35%	53%	4,602	12,527	<u></u>
10	Polygon	MATIC	\$0.96	-15%	10%	17%	2,572	8,521	~~~~

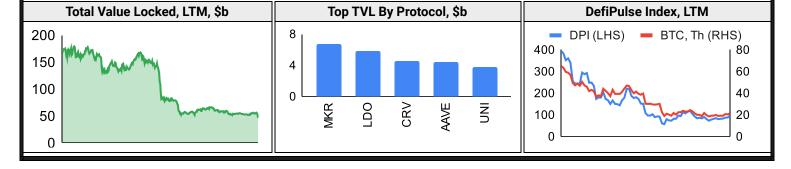
## **Top & Bottom Performers - Top 100 Tokens**

24h		7 Days		30 [	30 Days		90 Days		365 Days	
PAXG	2%	OKB	17%	DOGE	53%	LUNC	83%	LEO	15%	
XAUT	2%	MATIC	10%	HT	33%	HT	58%	CDAI	2%	
GUSD	1%	PAXG	4%	OKB	22%	CHZ	32%	USDP	0%	
USDC	1%	AR	4%	AR	21%	DOGE	28%	GUSD	0%	
LDO	-26%	TKX	-41%	LUNC	-38%	NEAR	-60%	HNT	-94%	
APT	-26%	SOL	-42%	SOL	-42%	HNT	-66%	GRT	-94%	
SOL	-32%	APT	-44%	ETHW	-46%	FTT	-84%	AXS	-95%	
FTT	-68%	FTT	-81%	FTT	-80%	ETHW	-94%	LUNC	-100%	

### **Category Performance**

					<u> </u>						
Category	7d	30d	90d	180d	365d	Ecosystem	7d	30d	90d	180d	365d
Meme	-24%	14%	-16%	-9%	-74%	Cosmos	-9%	-7%	-29%	-28%	-83%
CEXs	-18%	-4%	-15%	-19%	-48%	Tron	-8%	-8%	-19%	-34%	-69%
Scaling	-13%	-7%	-40%	-25%	-78%	Polygon	-14%	-11%	-35%	-23%	-79%
IoT/Data/Comp.	-13%	-13%	-39%	-33%	-80%	Polkadot	-15%	-12%	-36%	-30%	-85%
DEX	-17%	-15%	-42%	-39%	-87%	BSC	-16%	-15%	-35%	-20%	-80%
Other DeFi	-20%	-15%	-35%	-24%	-80%	Gnosis Chain	-17%	-15%	-42%	-38%	-87%
Currency	-13%	-15%	-26%	-28%	-79%	Avalanche	-16%	-16%	-39%	-32%	-82%
Privacy	-15%	-16%	-39%	-38%	-81%	Solana	-20%	-24%	-47%	-51%	-89%
Smart Contract	-16%	-16%	-42%	-43%	-83%	70%			1-Year E	BTC Domin	ance
Gaming/Entertaiı	-17%	-19%	-43%	-40%	-78%	50%					
Lending	-19%	-24%	-42%	-38%	-80%	30%					

### DeFi

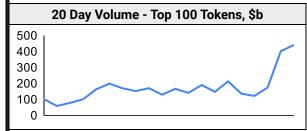




# November 9, 2022

### **Trading Volume**

Aggregate Volumes by Product, \$b					Top Derivatives Exchanges, \$m and bps					Top Spot Exchanges, \$m		
Product	1d	7d	30d	0/I	Exchange	1d Vol	O/I	Mkr	Tkr	Exchange	Score	1d Vol
Spot	95	195	717	n/a	Binance	170,291	23,479	2.0	4.0	Binance	9.9	51,171
Perpetuals	197	385	1,480	15	MEXC	161,422	2,085	2.0	6.0	Coinbase	8.1	5,981
Futures	1	2	8	1	Bybit	39,615	2,795	1.0	6.0	Kraken	7.6	2,223
Options	0	0	0	0	FTX	17,788	1,894	2.0	7.0	FTX	7.6	4,548



-				
	Top Volu	me, 1d, \$m	Top Volume	, %20d Avg
	USDT	178,034	FTT	727%
	BTC	126,868	PAXG	554%
	ETH	49,204	TRX	452%
	BUSD	24,536	GUSD	376%
	USDC	12,116	SOL	371%

Low Volume,	%20d Avg
STETH	35%
KLAY	73%
LEO	76%
EVMOS	83%
BTSE	92%

#### **Traditional Finance**

	Global Equity Markets*									
	US US Grwth UK Germany Japan HK									
1D	1%	1%	1%	1%	1%	1%				
7D	2%	1%	4%	6%	4%	7%				
90D	-9%	-17%	-7%	-5%	-8%	-15%				
365D	-18%	-32%	-14%	-34%	-26%	-26%				

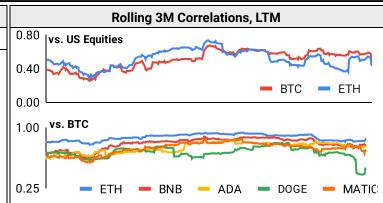
		SPX vs. BTC, LTM	
80,0	00 <sub>I</sub>	SPX(RHS) BTC (LHS)	8,000
60,0	00	M _	6,000
40,0	00	The state of the s	4,000
20,0	00		2,000
	0		J O

	10-Year Treasury Yields									
	US	Brazil	UK	Germany	Japan	HK				
Last	4.15%	12.09%	3.54%	2.23%	0.25%	4.01%				
1d Chg	0.02	-0.05	0.00	-0.04	0.00	-0.07				

Commodities & FX									
	WTI	Gas	Gold	USD/EUR	USD/JPY				
Last	87.4	5.86	1,718	1.00	146.2				
1d % Chg	-1.7%	-4.6%	0.1%	0.3%	0.4%				

#### **Correlations**

	ı	ntra-Cry	pto Corre	elations, l	_TM	
	втс	ETH	BNB	ADA	DOGE	MATIC
втс						
ETH	0.88					
BNB	0.82	0.84				
ADA	0.77	0.76	0.75			
DOGE	0.64	0.64	0.63	0.63		
MATIC	0.76	0.80	0.79	0.72	0.55	



#### **Crypto News**

Meta joins big tech layoffs, lets go of 11,000 employees - Cointelegraph

Alameda Research FTT token transfer from September fuels wild speculations - Cointelegraph

Binance tops up SAFU fund at \$1 billion amid price fluctuations - Cointelegraph

FTX-Binance standoff highlights the need for clear rules — Sen. Lummis - Cointelegraph

Tether, Circle and Coinbase deny having exposure to FTX and Alameda - Cointelegraph

FTX founder Sam Bankman-Fried removes 'assets are fine' flood from Twitter - Cointelegraph

Bored Apes founders propose new model for NFT creator royalties - Cointelegraph

Binance Proof-of-Reserve pledge gains support following FTX crisis - Cointelegraph



## November 9, 2022

#### **About GSR**

GSR is a global leader in digital asset trading, market making, OTC derivatives, and investments. We operate in a culture of excellence and leverage our first-rate reputation, deep relationships and proprietary trading technology to move swiftly and capitalize on market opportunities.

GSR's experienced team brings together decades of institutional trading expertise, while our industry-leading proprietary technology stack anchors everything we do.

Our main service areas are: market making; proprietary and algorithmic trading; client execution; structured products; risk management solutions; and portfolio investments.

For more information or if we can help with anything, please see gsr.io or contact us at gsr@gsr.io.

Follow GSR for more content: <u>Twitter</u> <u>Telegram</u> <u>LinkedIn</u>

#### **Authors**

Matt Kunke, Junior Strategist

<u>Twitter</u> <u>Telegram</u> <u>Linkedin</u>

Brian Rudick, Senior Strategist

Telegram LinkedIn

#### **Required Disclosures**

\*Based on price returns for the following ETFs: VOO, QQQ, EWU, EWG, EWJ, and EWH.

This material is provided by GSR (the "Firm") solely for informational purposes, is intended only for sophisticated, institutional investors and does not constitute an offer or commitment, a solicitation of an offer or commitment, or any advice or recommendation, to enter into or conclude any transaction (whether on the terms shown or otherwise), or to provide investment services in any state or country where such an offer or solicitation or provision would be illegal. The Firm is not and does not act as an advisor or fiduciary in providing this material.

This material is not a research report, and not subject to any of the independence and disclosure standards applicable to research reports prepared pursuant to FINRA or CFTC research rules. This material is not independent of the Firm's proprietary interests, which may conflict with the interests of any counterparty of the Firm. The Firm trades instruments discussed in this material for its own account, may trade contrary to the views expressed in this material, and may have positions in other related instruments.

Information contained herein is based on sources considered to be reliable, but is not guaranteed to be accurate or complete. Any opinions or estimates expressed herein reflect a judgment made by the author(s) as of the date of publication, and are subject to change without notice. Trading and investing in digital assets involves significant risks including price volatility and illiquidity and may not be suitable for all investors. The Firm is not liable whatsoever for any direct or consequential loss arising from the use of this material. Copyright of this material belongs to GSR. Neither this material nor any copy thereof may be taken, reproduced or redistributed, directly or indirectly, without prior written permission of GSR.

		Sources		
CoinGecko	Santiment	DefiPulse	WoldCoinIndex.com	Yahoo
CoinMarketCap	Skew	TradingView DefiLlama	Investing.com	Google