

October 19, 2022

				Cryp	to Leade	rboard			
Rank	Name	Ticker	Price	24h	7d	30d	24h Vol \$m	MC \$m	1-Year Chart
1	Bitcoin	ВТС	\$19,152	-2%	1%	-2%	28,496	367,506	~~~~
2	Ethereum	ETH	\$1,298	-2%	2%	-6%	9,686	156,543	~~~~
3	Tether	USDT	\$1.00	0%	0%	0%	36,581	68,451	~~~~~
4	USD Coin	USDC	\$1.00	0%	0%	0%	2,856	44,501	m
5	BNB	BNB	\$271	-1%	0%	0%	427	44,313	~~~~~
6	Ripple	XRP	\$0.46	-4%	-6%	18%	1,456	22,736	~~~~
7	Binance	BUSD	\$1.00	0%	0%	0%	7,537	21,562	~~~~~~~~~~~~~~~~~~~~~~~~~~~~~~~~~~~~~~
8	Cardano	ADA	\$0.36	-4%	-9%	-22%	422	12,019	
9	Solana	SOL	\$29.85	-3%	-3%	-9%	717	10,694	~~~
10	Dogecoin	DOGE	\$0.06	-1%	-2%	1%	251	8,063	~

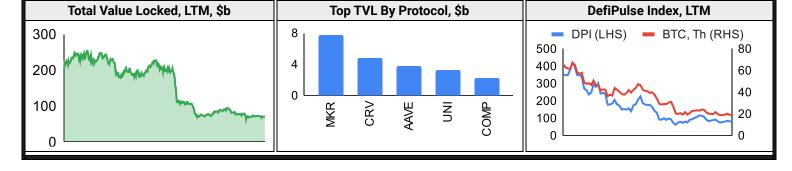
Top & Bottom Performers - Top 100 Tokens

24h		7 Day	S	30 D	ays	90 D	ays	365	Days
TWT	2%	HT	36%	MKR	72%	LUNC	140%	LEO	44%
AAVE	2%	FXS	33%	HT	70%	QNT	78%	FXS	14%
UNI	2%	CSPR	24%	QNT	70%	CHZ	61%	SAND	3%
SNX	2%	QNT	19%	CSPR	55%	HT	59%	CDAI	2%
LDO	-7%	LUNC	-12%	NEAR	-29%	KLAY	-44%	KLAY	-91%
EVMOS	-8%	XCN	-13%	CHZ	-30%	SAND	-46%	AXS	-91%
ETHW	-11%	ETHW	-18%	CEL	-38%	RUNE	-51%	FIL	-92%
APT	-44%	KLAY	-19%	EVMOS	-40%	HNT	-54%	LUNC	-100%

Category Performance

Category	7d	30d	90d	180d	365d	Ecosystem	7d	30d	90d	180d	365d
CEXs	2%	10%	1%	-37%	-20%	Tron	16%	19%	6%	-38%	-57%
DEX	4%	0%	-23%	-66%	-79%	Polkadot	15%	7%	-4%	-59%	-79%
Other DeFi	2%	0%	2%	-54%	-71%	BSC	1%	0%	-3%	-56%	-77%
Lending	2%	-1%	0%	-61%	-70%	Avalanche	2%	0%	-14%	-59%	-75%
Currency	-3%	-4%	-6%	-49%	-73%	Polygon	4%	-1%	-13%	-59%	-69%
Privacy	0%	-4%	-16%	-63%	-75%	Gnosis Chain	5%	-3%	-18%	-66%	-79%
Meme	-2%	-5%	-22%	-66%	-63%	Cosmos	0%	-9%	-13%	-70%	-78%
IoT/Data/Comp.	-2%	-6%	-22%	-64%	-69%	Solana	-3%	-11%	-29%	-72%	-85%
Scaling	1%	-7%	-19%	-65%	-69%	70% _I			1-Year E	3TC Domin	ance
Smart Contract	-3%	-12%	-24%	-64%	-77%	50%		~			
Gaming/Entertaiı	-5%	-15%	-27%	-68%	-50%	30%					

DeFi

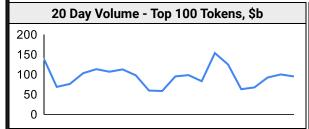




October 19, 2022

Trading Volume

Aggrega	ate Volume	es by Pr	oduct, \$b		Top Deriva	atives Excha	anges, \$1	n and b	ps	Top Spot	Exchan	ges, \$m
Product	1d	7d	30d	O/I	Exchange	1d Vol	O/I	Mkr	Tkr	Exchange	Score	1d Vol
Spot	22	168	846	n/a	Binance	35,862	33,347	2.0	4.0	Binance	9.9	13,059
Perpetuals	52	342	1,700	22	FTX	4,206	4,260	2.0	7.0	Coinbase	8.1	1,254
Futures	0	2	11	1	KuCoin	2,360	2,202	2.0	6.0	FTX	7.8	1,217
Options	0	0	0	0	OKX	8,098	4,184	2.0	5.0	Kraken	7.5	417

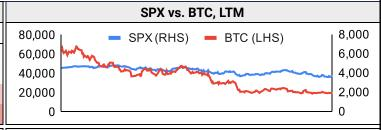


Top Volu	me, 1d, \$m	Top Volume	, %20d Avg
USDT	37,857	ZIL	203%
BTC	28,014	AAVE	184%
ETH	9,799	QNT	170%
BUSD	6,935	NEXO	160%
USDC	2,783	SNX	148%

Low Volume	e, %20d Avg
USDP	18%
HNT	22%
FRAX	48%
TUSD	49%
BIT	50%

Traditional Finance

		Globa	al Equity	Markets*		
	US	US Grwth	UK	Germany	Japan	HK
1D	1%	1%	0%	2%	0%	-1%
7D	4%	3%	4%	7%	0%	-1%
90D	-7%	-12%	-9%	-8%	-11%	-15%
365D	-18%	-28%	-20%	-37%	-29%	-27%

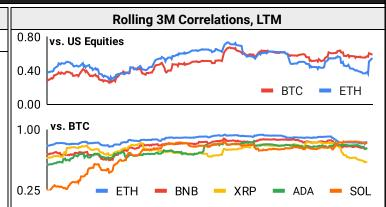


		10-Ye	ar Treas	ury Yields	;	
	US	Brazil	UK	Germany	Japan	HK
Last	4.10%	11.79%	4.04%	2.37%	0.25%	3.86%
1d Chg	0.10	-0.06	0.10	0.09	0.00	-0.06

		Commod	dities & F	X	
	WTI	Gas	Gold	USD/EUR	USD/JPY
Last	82.7	5.58	1,638	1.02	149.8
1d % Chg	0.7%	-2.8%	-1.1%	0.8%	0.3%

Correlations

	I	ntra-Cry	pto Corre	elations, l	_TM	
	втс	ETH	BNB	XRP	ADA	SOL
втс						
ETH	0.88					
BNB	0.81	0.84				
XRP	0.72	0.73	0.73			
BTC ETH BNB XRP ADA SOL	0.76	0.75	0.74	0.73		
SOL	0.75	0.81	0.76	0.70	0.75	



Crypto News

Aptos airdrops 20 million tokens to early testnet users - The Block

Senate committee negotiating SEC sign off on digital commodity definition - The Block

Japanese regulators loosen crypto laws and make it easier to list coins - Cointelegraph

IRS introduces broader 'Digital Assets' category ahead of 2022 tax year - Cointelegraph

India ranks third in the world in terms of Web3 workforce size: Report - Cointelegraph

Major client demand the 'tipping point' for BNY Mellon's crypto services - Cointelegraph

Jack Dorsey unveils decentralized social with algo choice and portable accounts - Cointelegraph

NFT project Azuki launches Physical Backed Token - Cointelegraph



October 19, 2022

About GSR

GSR is a global leader in digital asset trading, market making, OTC derivatives, and investments. We operate in a culture of excellence and leverage our first-rate reputation, deep relationships and proprietary trading technology to move swiftly and capitalize on market opportunities.

GSR's experienced team brings together decades of institutional trading expertise, while our industry-leading proprietary technology stack anchors everything we do.

Our main service areas are: market making; proprietary and algorithmic trading; client execution; structured products; risk management solutions; and portfolio investments.

For more information or if we can help with anything, please see gsr.io or contact us at gsr@gsr.io.

Follow GSR for more content: <u>Twitter Telegram</u> <u>LinkedIn</u>

Authors

Matt Kunke, Junior Strategist

Twitter

<u>Telegram</u>

Linkedin

Brian Rudick, Senior Strategist

Telegram LinkedIn

Required Disclosures

*Based on price returns for the following ETFs: VOO, QQQ, EWU, EWG, EWJ, and EWH.

This material is provided by GSR (the "Firm") solely for informational purposes, is intended only for sophisticated, institutional investors and does not constitute an offer or commitment, a solicitation of an offer or commitment, or any advice or recommendation, to enter into or conclude any transaction (whether on the terms shown or otherwise), or to provide investment services in any state or country where such an offer or solicitation or provision would be illegal. The Firm is not and does not act as an advisor or fiduciary in providing this material.

This material is not a research report, and not subject to any of the independence and disclosure standards applicable to research reports prepared pursuant to FINRA or CFTC research rules. This material is not independent of the Firm's proprietary interests, which may conflict with the interests of any counterparty of the Firm. The Firm trades instruments discussed in this material for its own account, may trade contrary to the views expressed in this material, and may have positions in other related instruments.

Information contained herein is based on sources considered to be reliable, but is not guaranteed to be accurate or complete. Any opinions or estimates expressed herein reflect a judgment made by the author(s) as of the date of publication, and are subject to change without notice. Trading and investing in digital assets involves significant risks including price volatility and illiquidity and may not be suitable for all investors. The Firm is not liable whatsoever for any direct or consequential loss arising from the use of this material. Copyright of this material belongs to GSR. Neither this material nor any copy thereof may be taken, reproduced or redistributed, directly or indirectly, without prior written permission of GSR.

Sources

CoinGecko CoinMarketCap Santiment Skew

DefiPulse TradingView DefiLlama WoldCoinIndex.com

Investing.com

Yahoo Google