

# October 20, 2022

	Crypto Leaderboard										
Rank	Name	Ticker	Price	24h	7d	30d	24h Vol \$m	MC \$m	1-Year Chart		
1	Bitcoin	ВТС	\$19,149	0%	0%	1%	23,983	368,930	~~~~		
2	Ethereum	ETH	\$1,294	0%	0%	-2%	8,382	156,186	~~~~		
3	Tether	USDT	\$1.00	0%	0%	0%	30,877	68,451	~~~~		
4	BNB	BNB	\$271.95	0%	0%	2%	532	44,424	~~~~~		
5	USD Coin	USDC	\$1	0%	0%	0%	2,604	44,342	mann.		
6	Ripple	XRP	\$0.46	1%	-5%	11%	1,473	23,046	~~~~		
7	Binance	BUSD	\$1.00	0%	0%	0%	5,776	21,687	~~~~~~~~~~~~~~~~~~~~~~~~~~~~~~~~~~~~~~		
8	Cardano	ADA	\$0.35	-1%	-8%	-20%	389	11,924	~~~~		
9	Solana	SOL	\$29.08	-3%	-7%	-8%	829	10,431	~~~		
10	Dogecoin	DOGE	\$0.06	1%	-1%	2%	313	8,145	~~~		

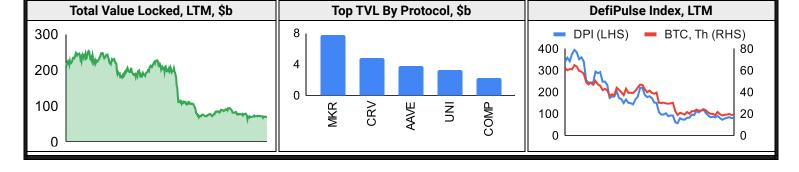
## **Top & Bottom Performers - Top 100 Tokens**

24h		7 Days		30 D	30 Days		ays	365 Days	
XCN	9%	FXS	28%	MKR	75%	LUNC	149%	LEO	28%
LDO	5%	WBT	22%	HT	71%	QNT	66%	FXS	7%
KAVA	4%	MKR	17%	QNT	65%	HT	62%	CDAI	2%
EGLD	3%	LDO	16%	CSPR	44%	CHZ	60%	CUSDC	2%
FXS	-5%	LUNC	-13%	CHZ	-29%	SAND	-44%	KLAY	-92%
APT	-6%	AXS	-13%	KLAY	-32%	RUNE	-45%	AXS	-92%
CSPR	-6%	KLAY	-19%	CEL	-33%	KLAY	-47%	FIL	-92%
QNT	-8%	ETHW	-20%	EVMOS	-33%	HNT	-55%	LUNC	-100%

## **Category Performance**

Category	7d	30d	90d	180d	365d	Ecosystem	7d	30d	90d	180d	365d
CEXs	0%	9%	1%	-38%	-29%	Tron	15%	16%	1%	-39%	-62%
Other DeFi	3%	2%	6%	-54%	-73%	Polkadot	15%	9%	-3%	-60%	-80%
DEX	3%	1%	-21%	-66%	-80%	Avalanche	1%	2%	-11%	-59%	-76%
Lending	2%	1%	2%	-60%	-71%	BSC	2%	2%	-2%	-56%	-78%
Meme	-2%	-2%	-19%	-66%	-63%	Polygon	4%	1%	-13%	-59%	-70%
Currency	-2%	-3%	-4%	-49%	-74%	Gnosis Chain	4%	-1%	-16%	-66%	-80%
Privacy	0%	-3%	-15%	-63%	-76%	Cosmos	2%	-5%	-11%	-70%	-79%
IoT/Data/Comp.	-3%	-6%	-21%	-64%	-71%	Solana	-3%	-10%	-27%	-72%	-86%
Scaling	0%	-6%	-18%	-65%	-70%	70%			1-Year E	3TC Domir	ance
Smart Contract	-2%	-11%	-23%	-64%	-78%	50%		~			
Gaming/Entertaiı	-5%	-15%	-26%	-69%	-53%	30%					

### DeFi

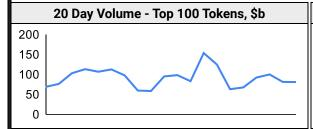




## October 20, 2022

### **Trading Volume**

Aggrega	Aggregate Volumes by Product, \$b					Top Derivatives Exchanges, \$m and bps					Top Spot Exchanges, \$m		
Product	1d	7d	30d	0/I	Exchange	1d Vol	O/I	Mkr	Tkr	Exchange	Score	1d Vol	
Spot	19	168	841	n/a	Binance	30,600	31,593	2.0	4.0	Binance	9.9	10,329	
Perpetuals	46	344	1,700	22	FTX	3,876	4,139	2.0	7.0	Coinbase	8.1	1,338	
Futures	0	2	11	1	BitMart	19,843	415	0.0	0.0	FTX	7.9	1,049	
Options	0	0	0	0	OKX	8,058	1,252	2.0	5.0	Kraken	7.5	353	

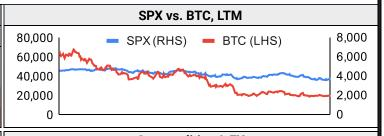


Top Volui	me, 1d, \$m	Top Volume, %20d Avg				
USDT	31,951	XCN	590%			
BTC	23,135	FRAX	184%			
ETH	8,511	AXS	180%			
BUSD	5,388	SNX	171%			
USDC	2,698	AAVE	156%			

Low Volume,	%20d Avg
USDP	17%
HNT	23%
TUSD	42%
XEC	44%
LUNC	52%

#### **Traditional Finance**

	Global Equity Markets*									
	US	US Grwth	UK	Germany	Japan	HK				
1D	-1%	0%	-1%	-2%	-1%	-1%				
7D	1%	1%	0%	2%	-1%	-2%				
90D	-7%	-10%	-10%	-9%	-11%	-16%				
1D 7D 90D 365D	-19%	-28%	-21%	-38%	-30%	-28%				

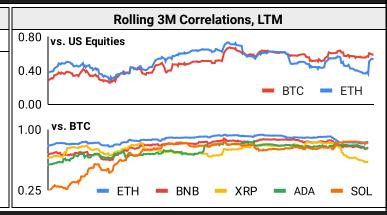


10-Year Treasury Yields									
	US	Brazil	UK	Germany	Japan	HK			
Last	4.17%	11.89%	3.89%	2.42%	0.25%	4.01%			
1d Chg	0.04	-0.05	0.02	0.05	0.00	-0.07			

Commodities & FX									
	WTI	Gas	Gold	USD/EUR	USD/JPY				
Last	85.6	5.30	1,636	1.02	149.9				
1d % Chg	1.3%	-3.0%	0.1%	-0.3%	0.0%				

#### **Correlations**

	Intra-Crypto Correlations, LTM											
	втс	ETH	BNB	XRP	ADA	SOL						
втс												
ETH	0.88											
BNB	0.81	0.84										
XRP	0.72	0.73	0.73									
ADA	0.76	0.75	0.74	0.73								
SOL	0.75	0.81	0.77	0.70	0.76							



#### **Crypto News**

PancakeSwap eyes Aptos following Ethereum integration - The Block

Sudoswap's immediate liquidity is enabling NFT arbitrage - The Block

SBF posts regulatory 'manual' for crypto and FTX, cautions against 'locking in' DeFi policy - The Block

NFT marketplace Blur to airdrop tokens to users as it goes live - The Block

\$4.5T asset manager Fidelity offers ETH custody and trading to clients - Cointelegraph

Twitter user saves cross-chain bridge from potential exploit - Cointelegraph

Celestia Foundation raises \$55M for modular blockchain architecture - Cointelegraph

Aptos Foundation airdrops 20M tokens to its early testnet users - Cointelegraph



## October 20, 2022

#### **About GSR**

GSR is a global leader in digital asset trading, market making, OTC derivatives, and investments. We operate in a culture of excellence and leverage our first-rate reputation, deep relationships and proprietary trading technology to move swiftly and capitalize on market opportunities.

GSR's experienced team brings together decades of institutional trading expertise, while our industry-leading proprietary technology stack anchors everything we do.

Our main service areas are: market making; proprietary and algorithmic trading; client execution; structured products; risk management solutions; and portfolio investments.

For more information or if we can help with anything, please see gsr.io or contact us at gsr@gsr.io.

Follow GSR for more content: <u>Twitter</u> <u>Telegram</u> <u>LinkedIn</u>

#### **Authors**

Matt Kunke, Junior Strategist

**Twitter** 

<u>Telegram</u>

Linkedin

Brian Rudick, Senior Strategist

Telegram LinkedIn

#### **Required Disclosures**

\*Based on price returns for the following ETFs: VOO, QQQ, EWU, EWG, EWJ, and EWH.

This material is provided by GSR (the "Firm") solely for informational purposes, is intended only for sophisticated, institutional investors and does not constitute an offer or commitment, a solicitation of an offer or commitment, or any advice or recommendation, to enter into or conclude any transaction (whether on the terms shown or otherwise), or to provide investment services in any state or country where such an offer or solicitation or provision would be illegal. The Firm is not and does not act as an advisor or fiduciary in providing this material.

This material is not a research report, and not subject to any of the independence and disclosure standards applicable to research reports prepared pursuant to FINRA or CFTC research rules. This material is not independent of the Firm's proprietary interests, which may conflict with the interests of any counterparty of the Firm. The Firm trades instruments discussed in this material for its own account, may trade contrary to the views expressed in this material, and may have positions in other related instruments.

Information contained herein is based on sources considered to be reliable, but is not guaranteed to be accurate or complete. Any opinions or estimates expressed herein reflect a judgment made by the author(s) as of the date of publication, and are subject to change without notice. Trading and investing in digital assets involves significant risks including price volatility and illiquidity and may not be suitable for all investors. The Firm is not liable whatsoever for any direct or consequential loss arising from the use of this material. Copyright of this material belongs to GSR. Neither this material nor any copy thereof may be taken, reproduced or redistributed, directly or indirectly, without prior written permission of GSR.

Sources

CoinGecko	Santiment	DefiPulse	WoldCoinIndex.com	Yahoo	
CoinMarketCap	Skew	TradingView	Investing.com	Google	
		DefiLlama			