

October 21, 2022

	Crypto Leaderboard										
Rank	Name	Ticker	Price	24h	7d	30d	24h Vol \$m	MC \$m	1-Year Chart		
1	Bitcoin	ВТС	\$18,826	-2%	-3%	2%	26,153	361,592	~~~~		
2	Ethereum	ETH	\$1,267	-2%	-2%	2%	8,479	152,789	~~~~		
3	Tether	USDT	\$1.00	0%	0%	0%	33,127	68,443			
4	USD Coin	USDC	\$1.00	0%	-1%	0%	2,641	43,829	m		
5	BNB	BNB	\$265.99	-2%	-2%	1%	568	43,448	~~~~~		
6	Ripple	XRP	\$0.44	-4%	-8%	12%	1,939	22,087	~~~~		
7	Binance	BUSD	\$1.00	0%	0%	0%	5,996	21,835	www.hy		
8	Cardano	ADA	\$0.34	-5%	-11%	-23%	531	11,778	~~~~		
9	Solana	SOL	\$27.29	-6%	-11%	-11%	943	9,778	~~~		
10	Dogecoin	DOGE	\$0.06	-3%	-3%	2%	253	7,954	~~~		

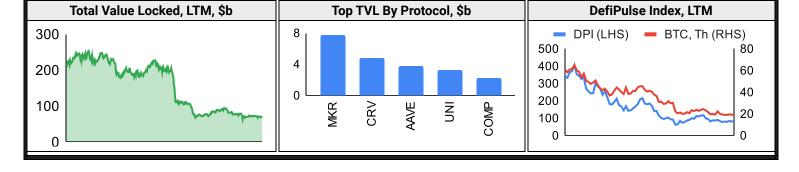
Top & Bottom Performers - Top 100 Tokens

24h		7 Day	7 Days		30 Days		90 Days		365 Days	
CSPR	10%	FXS	25%	HT	74%	LUNC	133%	LEO	28%	
EVMOS	4%	CSPR	24%	MKR	74%	QNT	71%	TWT	3%	
KLAY	2%	WBT	21%	QNT	71%	HT	59%	CDAI	2%	
QNT	2%	LDO	17%	CSPR	67%	CHZ	57%	CUSDC	2%	
UNI	-7%	ENS	-14%	APE	-30%	SAND	-46%	GRT	-92%	
LUNC	-7%	LUNC	-17%	EVMOS	-30%	KLAY	-47%	FIL	-92%	
ENS	-9%	AXS	-18%	KLAY	-33%	AXS	-50%	AXS	-92%	
AXS	-9%	ETHW	-19%	CEL	-39%	HNT	-57%	LUNC	-100%	

Category Performance

	outegory remornance										
Category	7d	30d	90d	180d	365d	Ecosystem	7d	30d	90d	180d	365d
CEXs	-3%	11%	0%	-39%	-29%	Tron	-8%	16%	-2%	-40%	-61%
Other DeFi	2%	2%	1%	-55%	-72%	Polkadot	3%	9%	-6%	-60%	-80%
DEX	-2%	1%	-24%	-67%	-80%	Avalanche	-2%	1%	-15%	-60%	-76%
Lending	0%	-1%	0%	-61%	-72%	Polygon	1%	1%	-16%	-59%	-70%
Meme	-3%	-3%	-21%	-66%	-62%	BSC	-1%	0%	-5%	-56%	-77%
Privacy	-1%	-3%	-16%	-63%	-77%	Gnosis Chain	-2%	-2%	-20%	-67%	-80%
Currency	-4%	-3%	-6%	-49%	-74%	Cosmos	-2%	-5%	-14%	-71%	-79%
IoT/Data/Comp.	-4%	-5%	-22%	-64%	-72%	Solana	-4%	-11%	-29%	-73%	-86%
Scaling	-2%	-7%	-23%	-66%	-72%	70%			1-Year E	BTC Domin	ance
Smart Contract	-4%	-11%	-26%	-64%	-78%	50%		~			
Gaming/Entertaiı	-7%	-15%	-30%	-70%	-52%	30%					

DeFi

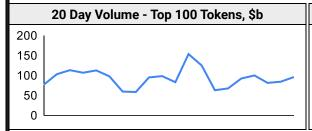




October 21, 2022

Trading Volume

Aggreg	ate Volum	es by Pr	Top Derivatives Exchanges, \$m and bps					Top Spot Exchanges, \$m				
Product	1d	7d	30d	0/I	Exchange	1d Vol	O/I	Mkr	Tkr	Exchange	Score	1d Vol
Spot	21	167	816	n/a	Binance	35,674	30,536	2.0	4.0	Binance	9.9	11,348
Perpetuals	56	344	1,640	23	FTX	4,590	4,349	2.0	7.0	Coinbase	8.1	1,271
Futures	0	2	10	1	Bybit	7,162	3,664	1.0	6.0	FTX	7.8	1,113
Options	0	0	0	0	KuCoin	2,416	2,255	2.0	6.0	Kraken	7.6	485

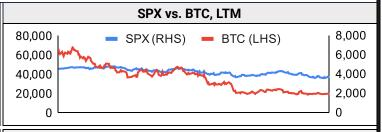


Top Volui	me, 1d, \$m	Top Volume, %20d Avg			
USDT	38,079	XCN	365%		
BTC	28,418	KLAY	329%		
ETH	10,301	AXS	284%		
BUSD	5,515	KAVA	275%		
USDC	2,868	QNT	194%		

Low Volume,	%20d Avg
USDP	18%
HNT	21%
XEC	47%
FRAX	50%
LUNC	57%

Traditional Finance

Global Equity Markets*										
	US	US Grwth	UK	Germany	Japan	HK				
1D	-1%	-1%	-1%	0%	0%	0%				
7D	2%	3%	2%	3%	0%	0%				
90D	-8%	-10%	-11%	-10%	-11%	-16%				
365D	-19%	-29%	-21%	-38%	-29%	-28%				

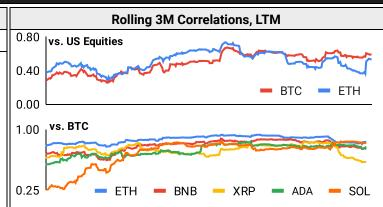


10-Year Treasury Yields										
	US	Brazil	UK	Germany	Japan	HK				
Last	4.27%	11.91%	4.10%	2.46%	0.25%	4.12%				
1d Chg	0.04	-0.05	0.20	0.06	-0.01	-0.07				

Commodities & FX									
	WTI	Gas	Gold	USD/EUR	USD/JPY				
Last	85.1	5.05	1,637	1.02	151.5				
1d % Chg	0.7%	-5.7%	0.0%	0.1%	0.9%				

Correlations

	Intra-Crypto Correlations, LTM											
	втс	ETH	BNB	XRP	ADA	SOL						
втс												
ETH	0.88											
BNB	0.81	0.84										
XRP	0.72	0.73	0.73									
ADA	0.76	0.75	0.74	0.73								
SOL	0.76	0.81	0.78	0.71	0.76							



Crypto News

Foundry data shows price gap between ASIC buyers and sellers - The Block

Tether stablecoins to expand to 24,000 ATMs in Brazil next month - The Block

Kyle Roche launches own crypto class action practice following hidden camera fallout - The Block

Ethereum staking rewards rise with leveraged stakers seeing 11% APR - The Block

FDIC head calls to limit stablecoins to permissioned blockchains - The Block

USDC adoption is lagging outside of the United States: Coinbase - Cointelegraph

Acting US FDIC head cautiously optimistic about permissioned stablecoins for payments - Cointelegraph

UNI tokens delegation was a 'misunderstood situation,' according to Binance's CZ - Cointelegraph



October 21, 2022

About GSR

GSR is a global leader in digital asset trading, market making, OTC derivatives, and investments. We operate in a culture of excellence and leverage our first-rate reputation, deep relationships and proprietary trading technology to move swiftly and capitalize on market opportunities.

GSR's experienced team brings together decades of institutional trading expertise, while our industry-leading proprietary technology stack anchors everything we do.

Our main service areas are: market making; proprietary and algorithmic trading; client execution; structured products; risk management solutions; and portfolio investments.

For more information or if we can help with anything, please see gsr.io or contact us at gsr@gsr.io.

Follow GSR for more content: <u>Twitter</u> **Telegram** LinkedIn

Authors

Matt Kunke, Junior Strategist

Twitter <u>Telegram</u>

Linkedin

Brian Rudick, Senior Strategist

Telegram LinkedIn

Required Disclosures

*Based on price returns for the following ETFs: VOO, QQQ, EWU, EWG, EWJ, and EWH.

This material is provided by GSR (the "Firm") solely for informational purposes, is intended only for sophisticated, institutional investors and does not constitute an offer or commitment, a solicitation of an offer or commitment, or any advice or recommendation, to enter into or conclude any transaction (whether on the terms shown or otherwise), or to provide investment services in any state or country where such an offer or solicitation or provision would be illegal. The Firm is not and does not act as an advisor or fiduciary in providing this material.

This material is not a research report, and not subject to any of the independence and disclosure standards applicable to research reports prepared pursuant to FINRA or CFTC research rules. This material is not independent of the Firm's proprietary interests, which may conflict with the interests of any counterparty of the Firm. The Firm trades instruments discussed in this material for its own account, may trade contrary to the views expressed in this material, and may have positions in other related instruments.

Information contained herein is based on sources considered to be reliable, but is not guaranteed to be accurate or complete. Any opinions or estimates expressed herein reflect a judgment made by the author(s) as of the date of publication, and are subject to change without notice. Trading and investing in digital assets involves significant risks including price volatility and illiquidity and may not be suitable for all investors. The Firm is not liable whatsoever for any direct or consequential loss arising from the use of this material. Copyright of this material belongs to GSR. Neither this material nor any copy thereof may be taken, reproduced or redistributed, directly or indirectly, without prior written permission of GSR.

Sources

CoinGecko	Santiment	DefiPulse	WoldCoinIndex.com	Yahoo
CoinMarketCon	Skow	Trading\/iow	Investing com	Cooglo

DefiLlama

investing.com