

October 24, 2022

	Crypto Leaderboard										
Rank	Name	Ticker	Price	24h	7d	30d	24h Vol \$m	MC \$m	1-Year Chart		
1	Bitcoin	ВТС	\$19,370	1%	1%	2%	30,773	371,515	~~~~		
2	Ethereum	ETH	\$1,348	3%	3%	2%	11,479	162,530	~~~~		
3	Tether	USDT	\$1.00	0%	0%	0%	39,560	68,500			
4	BNB	BNB	\$274.00	1%	1%	-1%	417	44,735	~~~~~		
5	USD Coin	USDC	\$1.00	0%	0%	0%	2,952	43,910	m		
6	Ripple	XRP	\$0.46	0%	-4%	-7%	1,394	22,773	~~~~		
7	Binance	BUSD	\$1.00	0%	0%	0%	6,589	21,762	www.hym		
8	Cardano	ADA	\$0.36	2%	-3%	-21%	415	12,612	~~~~		
9	Solana	SOL	\$28.78	3%	-5%	-14%	788	10,335	~~~		
10	Dogecoin	DOGE	\$0.06	0%	1%	-6%	233	8,148	~~~		

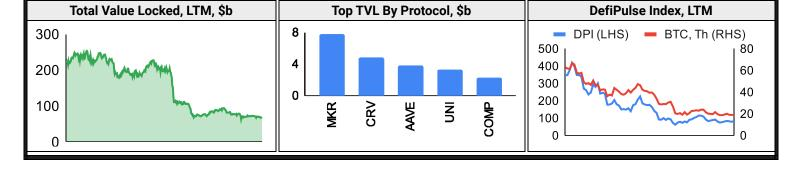
Top & Bottom Performers - Top 100 Tokens

24h		7 Days		30 [30 Days		ays	365 Days	
KLAY	20%	EVMOS	32%	HT	93%	LUNC	152%	LEO	25%
TKX	13%	KLAY	30%	CSPR	64%	HT	101%	CUSDC	3%
LDO	8%	HT	27%	QNT	53%	QNT	89%	CDAI	2%
MATIC	7%	LDO	17%	FXS	41%	CHZ	77%	TWT	%
XCN	-2%	LUNC	-12%	XCN	-27%	SAND	-37%	FIL	-92%
AR	-2%	XCN	-12%	CHZ	-31%	RUNE	-38%	FTM	-92%
MKR	-2%	ENS	-12%	AXS	-32%	AXS	-43%	AXS	-93%
TWT	-4%	AXS	-22%	ETHW	-43%	HNT	-52%	LUNC	-100%

Category Performance

Category	7d	30d	90d	180d	365d	Ecosystem	7d	30d	90d	180d	365d
CEXs	-3%	11%	9%	-35%	-30%	Tron	-2%	14%	1%	-38%	-61%
DEX	-2%	-1%	-16%	-64%	-80%	Polkadot	-7%	2%	0%	-59%	-80%
Scaling	-1%	-3%	-6%	-61%	-70%	Polygon	-3%	-3%	-8%	-56%	-70%
Other DeFi	-5%	-4%	8%	-52%	-71%	Gnosis Chain	-3%	-3%	-9%	-63%	-80%
Privacy	-3%	-5%	-9%	-60%	-78%	Avalanche	-4%	-4%	-7%	-57%	-76%
Lending	-4%	-7%	8%	-59%	-72%	BSC	-6%	-4%	1%	-53%	-77%
Currency	-3%	-8%	1%	-47%	-73%	Cosmos	-5%	-7%	-4%	-68%	-79%
Meme	-4%	-8%	-15%	-61%	-64%	Solana	-6%	-12%	-22%	-70%	-86%
IoT/Data/Comp.	-5%	-9%	-14%	-62%	-72%	70%			1-Year E	TC Domin	ance
Smart Contract	-4%	-12%	-18%	-61%	-78%	50%					
Gaming/Entertaiı	-6%	-15%	-20%	-67%	-53%	30%					

DeFi

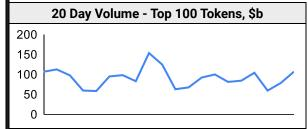




October 24, 2022

Trading Volume

Aggrega	ate Volume	es by Pro	oduct, \$b		Top Derivatives Exchanges, \$m and bps					Top Spot Exchanges, \$m		
Product	1d	7d	30d	0/I	Exchange	1d Vol	O/I	Mkr	Tkr	Exchange	Score	1d Vol
Spot	23	138	773	n/a	Binance	35,588	31,334	2.0	4.0	Binance	9.9	13,068
Perpetuals	51	302	1,570	20	FTX	4,318	4,353	2.0	7.0	Coinbase	8.0	1,363
Futures	0	1	10	1	Bybit	6,561	3,708	1.0	6.0	FTX	7.8	1,086
Options	0	0	0	0	BitMart	24,253	424	0.0	0.0	Kraken	7.5	512

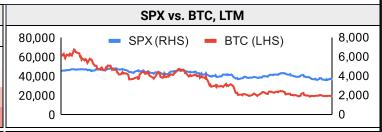


Top Volu	me, 1d, \$m	Top Volume, %20d Avg				
USDT	42,575	KLAY	515%			
BTC	32,023	FRAX	428%			
ETH	13,689	NEO	301%			
BUSD	5,985	XTZ	224%			
USDC	3,045	MATIC	172%			

Low Volume	e, %20d Avg
USDP	23%
BTSE	24%
HNT	24%
XEC	54%
HBAR	56%

Traditional Finance

Global Equity Markets*									
	US	US Grwth	UK	Germany	Japan	HK			
1D	2%	2%	2%	2%	2%	-1%			
7D	2%	2%	1%	2%	1%	-2%			
90D	-4%	-6%	-9%	-5%	-9%	-17%			
365D	-18%	-27%	-19%	-37%	-28%	-29%			

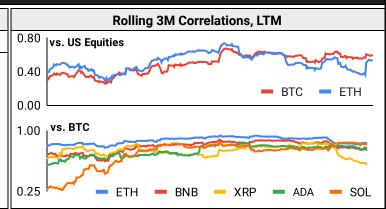


10-Year Treasury Yields									
	US	Brazil	UK	Germany	Japan	HK			
Last	4.23%	11.89%	3.81%	2.33%	0.25%	4.10%			
1d Chg	0.02	-0.05	-0.24	-0.11	-0.01	-0.07			

Commodities & FX									
	WTI	Gas	Gold	USD/EUR	USD/JPY				
Last	84.9	5.72	1,652	1.01	149.0				
1d % Chg	-0.2%	4.6%	-0.3%	0.0%	1.0%				

Correlations

	Intra-Crypto Correlations, LTM										
	втс	ETH	BNB	XRP	ADA	SOL					
втс											
ETH	0.88										
BNB	0.81	0.84									
XRP	0.72	0.73	0.73								
BTC ETH BNB XRP ADA SOL	0.76	0.75	0.74	0.73							
SOL	0.77	0.82	0.78	0.71	0.76						



Crypto News

Hong Kong Presents Digital Currency Prototype, Project Aurum - Finance Bitcoin News - Bitcoin News

SBF Addresses Backlash, Revises His Crypto Standards Proposal - Decrypt

Fireblocks expands digital asset payments engine product after settling \$1 billion with Checkout.com - The Block

Crypto platform Freeway announces services halt, token tumbles - The Block

Aptos surges more than 30% following wave of short liquidations - The Block

Azuki NFT project sets record for eight most expensive skateboards ever sold - The Block

FTX to give a 'one-time' \$6M compensation to phishing victims - Cointelegraph

Mango Market exploiter brags after rug pulling Mango Inu 'shitcoin' - Cointelegraph



October 24, 2022

About GSR

GSR is a global leader in digital asset trading, market making, OTC derivatives, and investments. We operate in a culture of excellence and leverage our first-rate reputation, deep relationships and proprietary trading technology to move swiftly and capitalize on market opportunities.

GSR's experienced team brings together decades of institutional trading expertise, while our industry-leading proprietary technology stack anchors everything we do.

Our main service areas are: market making; proprietary and algorithmic trading; client execution; structured products; risk management solutions; and portfolio investments.

For more information or if we can help with anything, please see gsr.io or contact us at gsr@gsr.io.

Follow GSR for more content: <u>Twitter</u> <u>Telegram</u> <u>LinkedIn</u>

Authors

Matt Kunke, Junior Strategist

Twitter

<u>Telegram</u>

Linkedin

Brian Rudick, Senior Strategist

Telegram LinkedIn

Required Disclosures

*Based on price returns for the following ETFs: VOO, QQQ, EWU, EWG, EWJ, and EWH.

This material is provided by GSR (the "Firm") solely for informational purposes, is intended only for sophisticated, institutional investors and does not constitute an offer or commitment, a solicitation of an offer or commitment, or any advice or recommendation, to enter into or conclude any transaction (whether on the terms shown or otherwise), or to provide investment services in any state or country where such an offer or solicitation or provision would be illegal. The Firm is not and does not act as an advisor or fiduciary in providing this material.

This material is not a research report, and not subject to any of the independence and disclosure standards applicable to research reports prepared pursuant to FINRA or CFTC research rules. This material is not independent of the Firm's proprietary interests, which may conflict with the interests of any counterparty of the Firm. The Firm trades instruments discussed in this material for its own account, may trade contrary to the views expressed in this material, and may have positions in other related instruments.

Information contained herein is based on sources considered to be reliable, but is not guaranteed to be accurate or complete. Any opinions or estimates expressed herein reflect a judgment made by the author(s) as of the date of publication, and are subject to change without notice. Trading and investing in digital assets involves significant risks including price volatility and illiquidity and may not be suitable for all investors. The Firm is not liable whatsoever for any direct or consequential loss arising from the use of this material. Copyright of this material belongs to GSR. Neither this material nor any copy thereof may be taken, reproduced or redistributed, directly or indirectly, without prior written permission of GSR.

		Sources		
CoinGecko	Santiment	DefiPulse	WoldCoinIndex.com	Yahoo
CoinMarketCap	Skew	TradingView	Investing.com	Google
		DefiLlama		