

October 26, 2022

	Crypto Leaderboard											
Rank	Name	Ticker	Price	24h	7d	30d	24h Vol \$m	MC \$m	1-Year Chart			
1	Bitcoin	ВТС	\$20,537	6%	6%	7%	54,961	394,261	~~~~			
2	Ethereum	ETH	\$1,521	12%	16%	14%	27,449	183,607	~~~~			
3	Tether	USDT	\$1.00	0%	0%	0%	72,258	68,521	~~~~			
4	BNB	BNB	\$287.84	5%	5%	4%	1,082	46,957	~~~~~			
5	USD Coin	USDC	\$1.00	0%	0%	0%	5,618	43,851	man			
6	Ripple	XRP	\$0.46	4%	0%	-1%	1,812	23,250	~~~~			
7	Binance	BUSD	\$1.00	0%	0%	0%	11,933	21,575	www.hy			
8	Cardano	ADA	\$0.40	10%	11%	-10%	1,390	14,033	~~~~			
9	Solana	SOL	\$30.90	9%	2%	-9%	1,713	11,099	~~~			
10	Dogecoin	DOGE	\$0.07	11%	12%	9%	919	9,156	~~~			

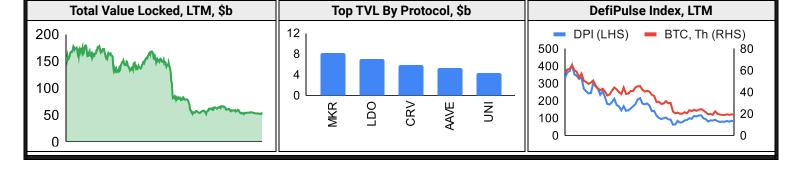
Top & Bottom Performers - Top 100 Tokens

24h		7 Days		30 [30 Days		90 Days		365 Days	
TKX	15%	TKX	49%	HT	106%	LUNC	144%	LEO	25%	
RPL	14%	EVMOS	41%	CSPR	71%	HT	104%	CUSDC	10%	
CETH	12%	KLAY	38%	QNT	45%	QNT	67%	TWT	7%	
STETH	12%	HT	17%	MKR	32%	CHZ	65%	CDAI	2%	
AAVE	0%	XCN	-9%	XCN	-22%	SAND	-43%	GRT	-92%	
EGLD	0%	MKR	-14%	CHZ	-22%	RUNE	-47%	AXS	-93%	
QNT	-3%	AXS	-17%	AXS	-27%	AXS	-47%	FTM	-93%	
APT	-4%	APT	-35%	ETHW	-39%	HNT	-55%	LUNC	-100%	

Category Performance

Category	7d	30d	90d	180d	365d	Ecosystem	7d	30d	90d	180d	365d
CEXs	6%	16%	6%	-32%	-28%	Tron	-3%	15%	-5%	-36%	-62%
Scaling	13%	4%	-21%	-55%	-71%	Polkadot	0%	5%	-9%	-54%	-80%
DEX	5%	3%	-26%	-59%	-80%	Polygon	4%	2%	-15%	-51%	-70%
Meme	8%	1%	-17%	-55%	-68%	Gnosis Chain	5%	1%	-19%	-59%	-81%
Other DeFi	6%	1%	-6%	-46%	-71%	Avalanche	3%	0%	-19%	-52%	-76%
Privacy	4%	-2%	-17%	-56%	-77%	BSC	2%	0%	-7%	-48%	-76%
Currency	5%	-3%	-11%	-43%	-72%	Cosmos	5%	-4%	-13%	-64%	-79%
Lending	1%	-6%	-6%	-57%	-73%	Solana	3%	-10%	-28%	-68%	-86%
Smart Contract	8%	-6%	-25%	-56%	-78%	70%			1-Year E	BTC Domin	ance
IoT/Data/Comp.	4%	-6%	-21%	-58%	-72%	50%					
Gaming/Entertaiı	7%	-10%	-26%	-62%	-53%	30%					

DeFi

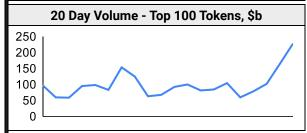




October 26, 2022

Trading Volume

Aggrega	Aggregate Volumes by Product, \$b					Top Derivatives Exchanges, \$m and bps					Top Spot Exchanges, \$m		
Product	1d	7d	30d	0/I	Exchange	1d Vol	O/I	Mkr	Tkr	Exchange	Score	1d Vol	
Spot	47	146	796	n/a	Binance	74,911	30,185	2.0	4.0	Binance	9.9	23,453	
Perpetuals	103	335	1,630	23	FTX	13,457	4,631	2.0	7.0	Coinbase	8.2	3,518	
Futures	1	2	10	1	Bybit	15,477	3,945	1.0	6.0	FTX	8.1	2,887	
Options	0	0	0	0	KuCoin	5,265	2,280	2.0	6.0	Kraken	7.6	946	

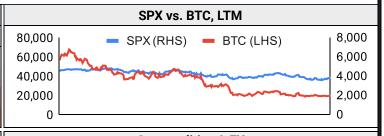


Top Volur	me, 1d, \$m	Top Volume	, %20d Avg
USDT	87,809	STETH	1891%
BTC	65,291	XMR	836%
ETH	39,176	UNI	666%
BUSD	10,407	ETH	333%
USDC	5,566	DOGE	323%

Low Volume	, %20d Avg
BTSE	25%
USDP	32%
USDD	58%
TUSD	67%
CSPR	70%

Traditional Finance

	Global Equity Markets*											
	US	US Grwth	UK	Germany	Japan	HK						
1D	2%	2%	1%	2%	2%	-1%						
7D	4%	5%	3%	5%	3%	-7%						
90D	-5%	-8%	-9%	-5%	-10%	-23%						
365D	-16%	-25%	-19%	-36%	-27%	-33%						

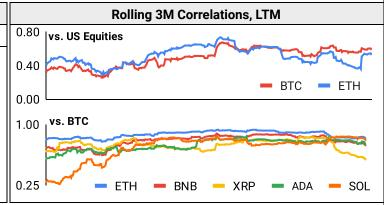


	10-Year Treasury Yields											
	US	Brazil	UK	Germany	Japan	HK						
Last	4.07%	12.07%	3.68%	2.17%	0.25%	4.05%						
1d Chg	-0.04	-0.05	0.05	0.00	0.00	-0.07						

Commodities & FX										
	WTI	Gas	Gold	USD/EUR	USD/JPY	_				
Last	86.3	5.86	1,668	1.00	147.3					
1d % Chg	1.1%	-4.9%	0.6%	-0.4%	-0.4%					

Correlations

	Intra-Crypto Correlations, LTM												
	втс	ETH	BNB	XRP	ADA	SOL							
втс													
ETH	0.88												
BNB	0.81	0.84											
XRP	0.73	0.73	0.73										
ADA	0.76	0.75	0.74	0.73									
SOL	0.77	0.82	0.78	0.71	0.76								



Crypto News

Cash App Users Can Now Send and Receive Bitcoin via Lightning - Decrypt

A16z's flagship crypto fund dropped 40% in value: WSJ - The Block

Singapore regulator proposes banning crypto trading with borrowed capital - The Block

Merit Circle burning \$147 million of native tokens to 'get it over with' - The Block

EU Commissioner calls for industry recommendations on DeFi regulation - The Block

Bitcoin liquidates over \$1 billion as BTC price hits 6-week highs - Cointelegraph

Freeway's withdrawal halt blamed on 'failed' trading strategy - Cointelegraph

MakerDAO community votes to approve custody of \$1.6B in USDC with Coinbase - Cointelegraph



October 26, 2022

About GSR

GSR is a global leader in digital asset trading, market making, OTC derivatives, and investments. We operate in a culture of excellence and leverage our first-rate reputation, deep relationships and proprietary trading technology to move swiftly and capitalize on market opportunities.

GSR's experienced team brings together decades of institutional trading expertise, while our industry-leading proprietary technology stack anchors everything we do.

Our main service areas are: market making; proprietary and algorithmic trading; client execution; structured products; risk management solutions; and portfolio investments.

For more information or if we can help with anything, please see gsr.io or contact us at gsr@gsr.io.

Follow GSR for more content: <u>Twitter</u> <u>Telegram</u> <u>LinkedIn</u>

Authors

Matt Kunke, Junior Strategist

<u>Twitter Telegram Linkedin</u>

Brian Rudick, Senior Strategist

Telegram LinkedIn

Required Disclosures

*Based on price returns for the following ETFs: VOO, QQQ, EWU, EWG, EWJ, and EWH.

This material is provided by GSR (the "Firm") solely for informational purposes, is intended only for sophisticated, institutional investors and does not constitute an offer or commitment, a solicitation of an offer or commitment, or any advice or recommendation, to enter into or conclude any transaction (whether on the terms shown or otherwise), or to provide investment services in any state or country where such an offer or solicitation or provision would be illegal. The Firm is not and does not act as an advisor or fiduciary in providing this material.

This material is not a research report, and not subject to any of the independence and disclosure standards applicable to research reports prepared pursuant to FINRA or CFTC research rules. This material is not independent of the Firm's proprietary interests, which may conflict with the interests of any counterparty of the Firm. The Firm trades instruments discussed in this material for its own account, may trade contrary to the views expressed in this material, and may have positions in other related instruments.

Information contained herein is based on sources considered to be reliable, but is not guaranteed to be accurate or complete. Any opinions or estimates expressed herein reflect a judgment made by the author(s) as of the date of publication, and are subject to change without notice. Trading and investing in digital assets involves significant risks including price volatility and illiquidity and may not be suitable for all investors. The Firm is not liable whatsoever for any direct or consequential loss arising from the use of this material. Copyright of this material belongs to GSR. Neither this material nor any copy thereof may be taken, reproduced or redistributed, directly or indirectly, without prior written permission of GSR.

		Sources			
CoinGecko	Santiment	DefiPulse	WoldCoinIndex.com	Yahoo	
CoinMarketCap	Skew	TradingView	Investing.com	Google	
		DefiLlama			