

October 27, 2022

	Crypto Leaderboard										
Rank	Name	Ticker	Price	24h	7d	30d	24h Vol \$m	MC \$m	1-Year Chart		
1	Bitcoin	BTC	\$20,654	1%	8%	8%	46,923	396,488			
2	Ethereum	ETH	\$1,563	3%	22%	18%	21,990	188,476	~~~~		
3	Tether	USDT	\$1.00	0%	0%	0%	64,207	68,458	~~~~		
4	BNB	BNB	\$288.62	1%	6%	6%	1,126	47,146	~~~~		
5	USD Coin	USDC	\$1.00	0%	0%	0%	4,742	43,796	mar		
6	Ripple	XRP	\$0.47	1%	4%	5%	1,966	23,584	~~~~		
7	Binance	BUSD	\$1.00	0%	0%	0%	9,655	21,458	~~~~~~~~~~~~~~~~~~~~~~~~~~~~~~~~~~~~~~		
8	Cardano	ADA	\$0.41	1%	16%	-8%	727	14,235	~~~~		
9	Solana	SOL	\$31.72	3%	10%	-3%	1,314	11,379	~~~~		
10	Dogecoin	DOGE	\$0.08	17%	33%	29%	2,621	10,665			

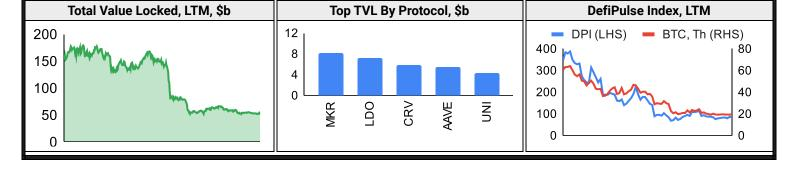
Top & Bottom Performers - Top 100 Tokens

24h		7 Days	5	30 Days		90 D	ays	365 Days	
KLAY	32%	KLAY	92%	HT	105%	LUNC	147%	LEO	37%
WBT	20%	TKX	39%	CSPR	59%	HT	104%	TWT	11%
DOGE	17%	EVMOS	34%	QNT	30%	QNT	63%	SAND	4%
MINA	10%	DOGE	33%	DOGE	29%	CHZ	55%	CDAI	2%
CSPR	-5%	BTSE	-5%	CHZ	-20%	RUNE	-42%	GRT	-91%
TKX	-8%	AXS	-9%	AXS	-25%	XCN	-44%	AXS	-92%
XCN	-8%	MKR	-14%	XCN	-27%	AXS	-49%	FTM	-93%
EVMOS	-10%	XCN	-15%	ETHW	-35%	HNT	-54%	LUNC	-100%

Category Performance

	Category 1 critorinance										
Category	7d	30d	90d	180d	365d	Ecosystem	7d	30d	90d	180d	365d
CEXs	7%	18%	4%	-29%	-22%	Tron	-2%	17%	-3%	-33%	-56%
Meme	16%	8%	-11%	-48%	-71%	Polkadot	2%	6%	-10%	-50%	-78%
Scaling	20%	8%	-22%	-49%	-69%	Polygon	8%	5%	-14%	-45%	-67%
DEX	10%	7%	-23%	-53%	-78%	Gnosis Chain	9%	4%	-18%	-54%	-79%
Other DeFi	9%	3%	-8%	-42%	-67%	Avalanche	8%	2%	-20%	-47%	-73%
Currency	5%	1%	-11%	-39%	-69%	BSC	6%	1%	-12%	-42%	-74%
Privacy	7%	0%	-16%	-53%	-74%	Cosmos	8%	0%	-12%	-60%	-77%
Smart Contract	11%	-4%	-24%	-51%	-75%	Solana	7%	-7%	-27%	-64%	-84%
IoT/Data/Comp.	7%	-4%	-20%	-53%	-69%	70%			1-Year E	BTC Domin	ance
Lending	4%	-5%	-6%	-54%	-70%	50%					
Gaming/Entertaiı	11%	-8%	-25%	-56%	-47%	30%					

DeFi

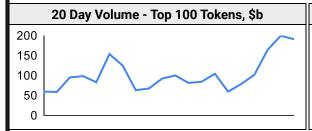




October 27, 2022

Trading Volume

Aggrega	Aggregate Volumes by Product, \$b					Top Derivatives Exchanges, \$m and bps					Top Spot Exchanges, \$m		
Product	1d	7d	30d	O/I	Exchange	1d Vol	O/I	Mkr	Tkr	Exchange	Score	1d Vol	
Spot	39	159	813	n/a	Binance	60,182	31,621	2.0	4.0	Binance	9.9	19,425	
Perpetuals	78	361	1,680	22	FTX	9,709	4,331	2.0	7.0	Coinbase	8.2	2,772	
Futures	0	2	10	1	Bybit	12,024	3,893	1.0	6.0	FTX	8.0	2,232	
Options	0	0	0	0	MEXC	23,512	3,356	2.0	6.0	Kraken	7.5	665	



-				
	Top Volu	me, 1d, \$m	Top Volume	, %20d Avg
	USDT	76,464	DOGE	572%
	BTC	55,565	MINA	374%
	ETH	28,235	KLAY	353%
	BUSD	8,652	SHIB	345%
	USDC	4,579	FLOW	264%

Low Volume	e, %20d Avg
STETH	13%
BTSE	23%
USDP	31%
FRAX	50%
HNT	54%

Traditional Finance

	Global Equity Markets*										
	US	US Grwth	UK	Germany	Japan	HK					
1D	-1%	-2%	2%	1%	1%	2%					
7D	5%	3%	5%	7%	4%	-6%					
90D	-7%	-12%	-9%	-6%	-10%	-21%					
365D	-16%	-27%	-17%	-34%	-26%	-32%					

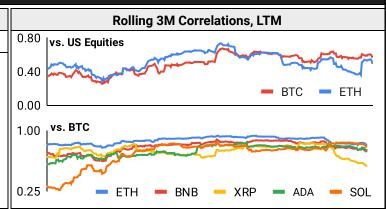


	10-Year Treasury Yields											
	US	Brazil	UK	Germany	Japan	HK						
Last	3.99%	12.11%	3.56%	2.02%	0.25%	3.99%						
1d Chg	-0.03	-0.05	-0.02	-0.09	-0.01	-0.07						

Commodities & FX										
	WTI	Gas	Gold	USD/EUR	USD/JPY					
Last	89.5	6.00	1,664	1.00	146.2					
1d % Chg	1.8%	-2.0%	-0.3%	0.6%	-0.1%					

Correlations

	Intra-Crypto Correlations, LTM											
	втс	ETH	BNB	XRP	ADA	SOL						
BTC ETH												
ETH	0.88											
BNB	0.81	0.84										
XRP	0.73	0.73	0.73									
BNB XRP ADA SOL	0.76	0.75	0.74	0.72								
SOL	0.77	0.82	0.78	0.71	0.76							



Crypto News

Bitcoin Miner Core Scientific Says It May Seek Bankruptcy - Bloomberg

Derivatives exchange Kollider launches publicly after a \$2.4 million seed round - The Block

Solana projects reopen after getting funds back from Mango Markets - The Block

Kazakhstan to build central bank digital currency on BNB Chain - Cointelegraph

Asset management firm launches BTC Lightning Network startup accelerator - Cointelegraph

Hong Kong could be key for China's crypto comeback: Arthur Hayes - Cointelegraph

Metaverse losses top \$3.6B for Meta with spending set to increase - Cointelegraph

SushiSwap to create three DAOs in Panama and Cayman in business restructuring - Cointelegraph



October 27, 2022

About GSR

GSR is a global leader in digital asset trading, market making, OTC derivatives, and investments. We operate in a culture of excellence and leverage our first-rate reputation, deep relationships and proprietary trading technology to move swiftly and capitalize on market opportunities.

GSR's experienced team brings together decades of institutional trading expertise, while our industry-leading proprietary technology stack anchors everything we do.

Our main service areas are: market making; proprietary and algorithmic trading; client execution; structured products; risk management solutions; and portfolio investments.

For more information or if we can help with anything, please see gsr.io or contact us at gsr@gsr.io.

Follow GSR for more content: <u>Twitter Telegram LinkedIn</u>

Authors

Matt Kunke, Junior Strategist Brian Rudick, Senior Strategist <u>Twitter</u> <u>Telegram</u> <u>Linkedin</u>

<u>Telegram</u> <u>LinkedIn</u>

Required Disclosures

*Based on price returns for the following ETFs: VOO, QQQ, EWU, EWG, EWJ, and EWH.

This material is provided by GSR (the "Firm") solely for informational purposes, is intended only for sophisticated, institutional investors and does not constitute an offer or commitment, a solicitation of an offer or commitment, or any advice or recommendation, to enter into or conclude any transaction (whether on the terms shown or otherwise), or to provide investment services in any state or country where such an offer or solicitation or provision would be illegal. The Firm is not and does not act as an advisor or fiduciary in providing this material.

This material is not a research report, and not subject to any of the independence and disclosure standards applicable to research reports prepared pursuant to FINRA or CFTC research rules. This material is not independent of the Firm's proprietary interests, which may conflict with the interests of any counterparty of the Firm. The Firm trades instruments discussed in this material for its own account, may trade contrary to the views expressed in this material, and may have positions in other related instruments.

Information contained herein is based on sources considered to be reliable, but is not guaranteed to be accurate or complete. Any opinions or estimates expressed herein reflect a judgment made by the author(s) as of the date of publication, and are subject to change without notice. Trading and investing in digital assets involves significant risks including price volatility and illiquidity and may not be suitable for all investors. The Firm is not liable whatsoever for any direct or consequential loss arising from the use of this material. Copyright of this material belongs to GSR. Neither this material nor any copy thereof may be taken, reproduced or redistributed, directly or indirectly, without prior written permission of GSR.

		Sources			
CoinGecko CoinMarketCap	Santiment Skew	DefiPulse TradingView DefiLlama	WoldCoinIndex.com Investing.com	Yahoo Google	