

October 13, 2022

				Cryp	oto Leade	rboard			
Rank	Name	Ticker	Price	24h	7d	30d	24h Vol \$m	MC \$m	1-Year Chart
1	Bitcoin	ВТС	\$18,769	-2%	-7%	-7%	24,783	359,943	~~~~
2	Ethereum	ETH	\$1,243	-4%	-8%	-21%	9,800	150,351	~~~~
3	Tether	USDT	\$1.00	0%	0%	0%	33,048	68,408	~~~~
4	USD Coin	USDC	\$1.00	0%	0%	0%	3,057	45,777	m
5	BNB	BNB	\$263	-3%	-11%	-5%	491	42,875	~~~~
6	Ripple	XRP	\$0.46	-7%	-7%	38%	1,888	22,910	~~~~
7	Binance	BUSD	\$1.00	0%	0%	0%	6,319	21,163	~~~~~~~~~~~~~~~~~~~~~~~~~~~~~~~~~~~~~~
8	Cardano	ADA	\$0.36	-8%	-16%	-22%	665	12,224	
9	Solana	SOL	\$28.84	-8%	-15%	-13%	765	10,320	~~~
10	Dogecoin	DOGE	\$0.06	-5%	-12%	-5%	274	7,779	~~~

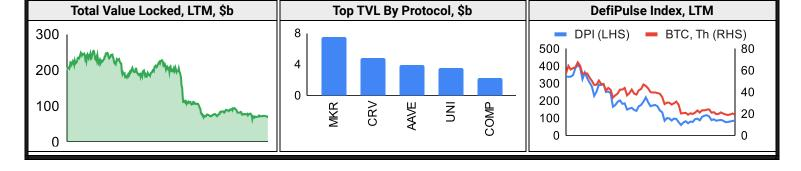
Top & Bottom Performers - Top 100 Tokens

24h		7 Days		30 Days		90 Days		365 I	365 Days	
HT	12%	HT	69%	HT	53%	LUNC	147%	LEO	50%	
BSV	3%	USTC	65%	QNT	48%	RPL	93%	GT	4%	
AR	3%	MKR	8%	XRP	38%	ENS	82%	CUSDT	3%	
KCS	3%	TKX	7%	MKR	30%	CHZ	60%	CUSDC	2%	
CHZ	-11%	KLAY	-23%	LUNA	-39%	AR	-36%	FLOW	-92%	
LDO	-12%	LDO	-24%	ETC	-39%	DFI	-37%	FIL	-93%	
KLAY	-13%	ETHW	-25%	EVMOS	-47%	SAND	-41%	USTC	-95%	
ETHW	-13%	CEL	-32%	ETHW	-77%	HNT	-49%	LUNC	-100%	

Category Performance

Category	7d	30d	90d	180d	365d	Ecosystem	7d	30d	90d	180d	365d
CEXs	6%	2%	5%	-41%	-16%	Tron	-7%	-5%	-10%	-45%	-63%
Currency	-8%	-8%	4%	-53%	-73%	BSC	-10%	-12%	-3%	-59%	-78%
IoT/Data/Comp.	-10%	-12%	-18%	-66%	-70%	Avalanche	-11%	-14%	-12%	-63%	-75%
Meme	-11%	-13%	-10%	-68%	-54%	Solana	-11%	-16%	-25%	-72%	-85%
DEX	-10%	-13%	-22%	-69%	-80%	Cosmos	-10%	-17%	-8%	-73%	-80%
Other DeFi	-13%	-14%	12%	-58%	-72%	Polygon	-11%	-17%	-12%	-63%	-71%
Lending	-10%	-14%	4%	-65%	-73%	Polkadot	-11%	-17%	-12%	-66%	-82%
Privacy	-10%	-15%	-13%	-64%	-71%	Gnosis Chain	-14%	-20%	-16%	-69%	-79%
Gaming/Entertaiı	-13%	-18%	-20%	-69%	-52%	70%			1-Year E	BTC Domin	ance
Smart Contract	-13%	-19%	-14%	-66%	-77%	50%					
Scaling	-15%	-23%	-6%	-70%	-69%	30%					

DeFi

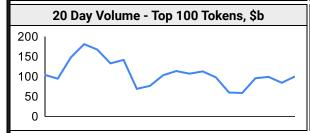




October 13, 2022

Trading Volume

Aggregate Volumes by Product, \$b					Top Derivatives Exchanges, \$m and bps					Top Spot Exchanges, \$m		
Product	1d	7d	30d	0/I	Exchange	1d Vol	O/I	Mkr	Tkr	Exchange	Score	1d Vol
Spot	25	145	888	n/a	Binance	37,823	29,426	2.0	4.0	Binance	9.9	12,344
Perpetuals	56	311	1,770	21	FTX	4,511	4,202	2.0	7.0	Coinbase	8.0	1,460
Futures	0	2	13	1	KuCoin	2,401	2,040	2.0	6.0	FTX	7.9	1,107
Options	0	0	0	0	окх	9,434	4,078	2.0	5.0	KuCoin	7.5	2,537



-				
	Top Volu	me, 1d, \$m	Top Volume	, %20d Avg
	USDT	39,592	HBAR	333%
	BTC	27,601	USTC	305%
	ETH	10,610	HT	253%
	BUSD	6,046	KLAY	237%
	USDC	3,276	KCS	199%

Low Volume	, %20d Avg
HNT	43%
ETHW	43%
STETH	50%
MIOTA	52%
NEXO	54%

Traditional Finance

	Global Equity Markets*										
	US	US Grwth	UK	Germany	Japan	HK					
1D	0%	0%	0%	0%	-1%	-1%					
7D	-4%	-6%	-3%	-4%	-3%	-5%					
90D	-7%	-10%	-10%	-10%	-8%	-14%					
365D	-18%	-27%	-22%	-40%	-28%	-25%					

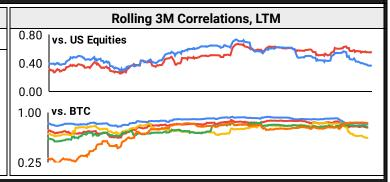


	10-Year Treasury Yields										
	US	US Brazil UK Germany Japan HK									
Last	3.87%	11.81%	4.23%	2.24%	0.24%	3.79%					
1d Chg	1d Chg -0.03 -0.06 -0.20 -0.10 -0.01 -0.06										

Commodities & FX								
	WTI	Gas	Gold	USD/EUR	USD/JPY			
Last	87.4	6.45	1,683	1.03	146.8			
1d % Chg	0.2%	0.2%	0.3%	-0.3%	-0.1%			

Correlations

	l	ntra-Cry	pto Corre	elations, I	LTM	
	втс	ETH	BNB	XRP	ADA	SOL
втс						
ETH	0.86					
BNB	0.79	0.82				
XRP	0.71	0.72	0.72			
ADA	0.72	0.73	0.73	0.73		
SOL	0.64	0.71	0.65	0.59	0.65	



Crypto News

Despite European Recession, Bitcoin Amsterdam Inspires Hope - Bitcoin Magazine

SEC's Hester Peirce voices support for new crypto laws in Congress citing agency focus on enforcement - The Block

Crypto custodial firm Copper raises \$196 million in Series C round - The Block

Coin Center sues Treasury over Tornado Cash sanctions - The Block

Core Scientific wants Celsius to pay its mining bills amid bankruptcy process - The Block

Blockchain venture funding falls for second consecutive quarter - The Block

Binance exchange burns \$547M worth of BNB tokens - Cointelegraph

Crypto markets to see 'explosive volatility' soon: Arcane Research - Cointelegraph

Barely halfway and October's the 'biggest month' in crypto hacks: Chainalysis - Cointelegraph



October 13, 2022

About GSR

GSR is a global leader in digital asset trading, market making, OTC derivatives, and investments. We operate in a culture of excellence and leverage our first-rate reputation, deep relationships and proprietary trading technology to move swiftly and capitalize on market opportunities.

GSR's experienced team brings together decades of institutional trading expertise, while our industry-leading proprietary technology stack anchors everything we do.

Our main service areas are: market making; proprietary and algorithmic trading; client execution; structured products; risk management solutions; and portfolio investments.

For more information or if we can help with anything, please see gsr.io or contact us at gsr@gsr.io.

Follow GSR for more content:	<u>Twitter</u>	<u>Telegram</u>	LinkedIn
	Author	'S	
Matt Kunke, Junior Strategist	<u>Twitter</u>	<u>Telegram</u>	<u>Linkedin</u>
Brian Rudick, Senior Strategist	<u>Telegram</u>	<u>LinkedIn</u>	

Required Disclosures

*Based on price returns for the following ETFs: VOO, QQQ, EWU, EWG, EWJ, and EWH.

This material is provided by GSR (the "Firm") solely for informational purposes, is intended only for sophisticated, institutional investors and does not constitute an offer or commitment, a solicitation of an offer or commitment, or any advice or recommendation, to enter into or conclude any transaction (whether on the terms shown or otherwise), or to provide investment services in any state or country where such an offer or solicitation or provision would be illegal. The Firm is not and does not act as an advisor or fiduciary in providing this material.

This material is not a research report, and not subject to any of the independence and disclosure standards applicable to research reports prepared pursuant to FINRA or CFTC research rules. This material is not independent of the Firm's proprietary interests, which may conflict with the interests of any counterparty of the Firm. The Firm trades instruments discussed in this material for its own account, may trade contrary to the views expressed in this material, and may have positions in other related instruments.

Information contained herein is based on sources considered to be reliable, but is not guaranteed to be accurate or complete. Any opinions or estimates expressed herein reflect a judgment made by the author(s) as of the date of publication, and are subject to change without notice. Trading and investing in digital assets involves significant risks including price volatility and illiquidity and may not be suitable for all investors. The Firm is not liable whatsoever for any direct or consequential loss arising from the use of this material. Copyright of this material belongs to GSR. Neither this material nor any copy thereof may be taken, reproduced or redistributed, directly or indirectly, without prior written permission of GSR.

		Sources		
CoinGecko	Santiment	DefiPulse	WoldCoinIndex.com	Yahoo
CoinMarketCap	Skew	TradingView	Investing.com	Google
		DefiLlama		
		DefiLlama		