

October 14, 2022

	Crypto Leaderboard										
Rank	Name	Ticker	Price	24h	7d	30d	24h Vol \$m	MC \$m	1-Year Chart		
1	Bitcoin	ВТС	\$19,836	8%	-1%	-3%	40,594	377,476	~~~~		
2	Ethereum	ETH	\$1,342	10%	-1%	-18%	14,028	160,958	~~~~		
3	Tether	USDT	\$1.00	0%	0%	0%	48,087	68,230	~~~~		
4	USD Coin	USDC	\$1.00	0%	0%	0%	4,416	45,069	m		
5	BNB	BNB	\$275	6%	-3%	-2%	728	44,670	~~~~~		
6	Ripple	XRP	\$0.51	9%	3%	49%	2,268	25,055	~~~~		
7	Binance	BUSD	\$1.00	0%	0%	0%	8,329	21,136	~~~~~~~~~~~~~~~~~~~~~~~~~~~~~~~~~~~~~~		
8	Cardano	ADA	\$0.38	6%	-11%	-20%	613	12,882			
9	Solana	SOL	\$31.76	11%	-5%	-7%	989	11,262	~~~		
10	Dogecoin	DOGE	\$0.06	8%	-4%	-1%	313	8,237	^		

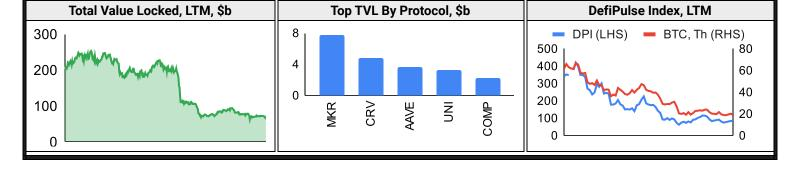
Top & Bottom Performers - Top 100 Tokens

24h	24h		7 Days		30 Days		ays	365 Days	
ENS	19%	HT	88%	QNT	69%	LUNC	165%	LEO	65%
LDO	16%	USTC	68%	HT	68%	ENS	105%	GT	8%
OSMO	15%	QNT	20%	XRP	49%	RPL	89%	OKB	7%
QNT	14%	ENS	17%	ENS	36%	CHZ	72%	HT	3%
USTC	0%	ETC	-12%	ETC	-38%	SAND	-37%	FLOW	-92%
MKR	-1%	NEAR	-13%	EVMOS	-42%	DFI	-37%	FIL	-93%
HNT	-1%	ICP	-13%	CEL	-43%	AR	-40%	USTC	-95%
XCN	-4%	KLAY	-20%	ETHW	-79%	HNT	-49%	LUNC	-100%

Category Performance

Category	7d	30d	90d	180d	365d	Ecosystem	7d	30d	90d	180d	365d
CEXs	12%	8%	9%	-36%	-10%	Tron	10%	8%	3%	-36%	-58%
Currency	-3%	-4%	7%	-48%	-71%	BSC	-4%	-5%	1%	-55%	-77%
DEX	-2%	-7%	-19%	-64%	-79%	Avalanche	-4%	-9%	-8%	-59%	-74%
IoT/Data/Comp.	-3%	-7%	-15%	-62%	-69%	Polygon	-4%	-10%	-10%	-58%	-69%
Meme	-4%	-9%	-6%	-64%	-54%	Polkadot	-3%	-10%	-7%	-62%	-81%
Other DeFi	-7%	-10%	13%	-54%	-72%	Cosmos	-3%	-10%	-3%	-69%	-78%
Privacy	-3%	-11%	-10%	-61%	-70%	Solana	-6%	-13%	-23%	-70%	-85%
Lending	-3%	-12%	9%	-61%	-71%	Gnosis Chain	-5%	-13%	-12%	-65%	-78%
Gaming/Entertaiı	-8%	-13%	-16%	-65%	-50%	70% _I			1-Year E	TC Domin	ance
Smart Contract	-5%	-15%	-11%	-62%	-76%	50%					
Scaling	-7%	-16%	-2%	-65%	-67%	30%					

DeFi

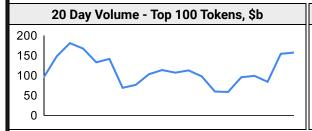




October 14, 2022

Trading Volume

Aggregate Volumes by Product, \$b					Top Derivatives Exchanges, \$m and bps				ps	Top Spot Exchanges, \$m		
Product	1d	7d	30d	O/I	Exchange	1d Vol	O/I	Mkr	Tkr	Exchange	Score	1d Vol
Spot	35	146	917	n/a	Binance	56,854	31,187	2.0	4.0	Binance	9.9	18,358
Perpetuals	75	310	1,830	22	FTX	7,968	4,375	2.0	7.0	Coinbase	8.2	2,386
Futures	0	2	14	1	окх	14,992	4,105	2.0	5.0	FTX	8.0	1,798
Options	0	0	0	0	KuCoin	3,580	2,118	2.0	6.0	Kraken	7.6	661

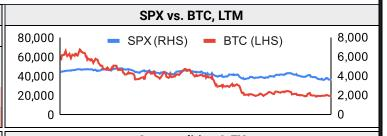


Top Volu	me, 1d, \$m	Top Volume	, %20d Avg
USDT	61,546	XAUT	296%
BTC	48,515	HT	265%
ETH	17,613	ENS	253%
BUSD	8,668	KCS	225%
USDC	5,021	XTZ	207%

	0.00.1.4
Low Volume	e, %20d Avg
MIOTA	45%
HNT	56%
XEC	58%
ETHW	59%
LUNC	60%

Traditional Finance

	Global Equity Markets*									
	US	US Grwth	UK	Germany	Japan	HK				
1D	3%	2%	3%	3%	1%	0%				
7D	1%	0%	1%	2%	-1%	-3%				
90D	-4%	-7%	-8%	-8%	-7%	-15%				
365D	-17%	-27%	-20%	-39%	-28%	-24%				

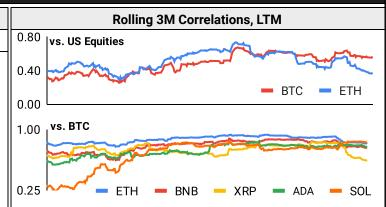


10-Year Treasury Yields									
	US	Brazil	UK	Germany	Japan	HK			
Last	3.86%	11.83%	4.06%	2.18%	0.24%	3.78%			
1d Chg	-0.10	-0.06	-0.13	-0.11	-0.01	-0.06			

Commodities & FX									
	WTI	Gas	Gold	USD/EUR	USD/JPY				
Last	88.1	6.64	1,667	1.02	147.7				
1d % Chg	-1.2%	-1.6%	-0.6%	0.0%	0.4%				

Correlations

	Intra-Crypto Correlations, LTM										
	втс	ETH	BNB	XRP	ADA	SOL					
BTC ETH											
ETH	0.86										
BNB	0.78	0.82									
XRP	0.71	0.72	0.71								
BNB XRP ADA SOL	0.72	0.73	0.73	0.73							
SOL	0.64	0.71	0.65	0.59	0.65						



Crypto News

Binance launches \$500 million fund to provide loans to Bitcoin miners - The Block

NYDIG laid off one-third of staff in September: WSJ - The Block

Decentralized exchange protocol Uniswap V3 is deploying on zkSync 2.0 - The Block

Mining hardware startup raises \$13 million as it develops new liquid-cooled ASIC - The Block

BlockTower launches \$150 million fund backed by BPI France and Mass Mutual - The Block

How does zero-knowledge proof authentication help create a portable digital identity solution? - Cointelegraph

Rep. McHenry gives progress report on stablecoin legislation, says it's an 'ugly baby' - Cointelegraph

New crypto accounting guidelines could 'smooth the way' for adoption - Cointelegraph



October 14, 2022

About GSR

GSR is a global leader in digital asset trading, market making, OTC derivatives, and investments. We operate in a culture of excellence and leverage our first-rate reputation, deep relationships and proprietary trading technology to move swiftly and capitalize on market opportunities.

GSR's experienced team brings together decades of institutional trading expertise, while our industry-leading proprietary technology stack anchors everything we do.

Our main service areas are: market making; proprietary and algorithmic trading; client execution; structured products; risk management solutions; and portfolio investments.

For more information or if we can help with anything, please see gsr.io or contact us at gsr@gsr.io.

Follow GSR for more content: <u>Twitter</u> **Telegram** LinkedIn

Authors

Matt Kunke, Junior Strategist

Twitter

<u>Telegram</u>

Linkedin

Brian Rudick, Senior Strategist

Telegram LinkedIn

Required Disclosures

*Based on price returns for the following ETFs: VOO, QQQ, EWU, EWG, EWJ, and EWH.

This material is provided by GSR (the "Firm") solely for informational purposes, is intended only for sophisticated, institutional investors and does not constitute an offer or commitment, a solicitation of an offer or commitment, or any advice or recommendation, to enter into or conclude any transaction (whether on the terms shown or otherwise), or to provide investment services in any state or country where such an offer or solicitation or provision would be illegal. The Firm is not and does not act as an advisor or fiduciary in providing this material.

This material is not a research report, and not subject to any of the independence and disclosure standards applicable to research reports prepared pursuant to FINRA or CFTC research rules. This material is not independent of the Firm's proprietary interests, which may conflict with the interests of any counterparty of the Firm. The Firm trades instruments discussed in this material for its own account, may trade contrary to the views expressed in this material, and may have positions in other related instruments.

Information contained herein is based on sources considered to be reliable, but is not guaranteed to be accurate or complete. Any opinions or estimates expressed herein reflect a judgment made by the author(s) as of the date of publication, and are subject to change without notice. Trading and investing in digital assets involves significant risks including price volatility and illiquidity and may not be suitable for all investors. The Firm is not liable whatsoever for any direct or consequential loss arising from the use of this material. Copyright of this material belongs to GSR. Neither this material nor any copy thereof may be taken, reproduced or redistributed, directly or indirectly, without prior written permission of GSR.

Sources

CoinGecko	Santiment	DefiPulse	WoldCoinIndex.com	Yahoo
CoinMarketCan	Skow	TradingView	Investing com	Google

DefiLlama