

December 16, 2022

	Crypto Leaderboard										
Rank	Name	Ticker	Price	24h	7d	30d	24h Vol \$m	MC \$m	1-Year Chart		
1	Bitcoin	ВТС	\$16,946	-3%	-2%	2%	24,099	326,049	~~~~		
2	Ethereum	ETH	\$1,208	-5%	-6%	0%	6,950	145,620	~~~~~~		
3	Tether	USDT	\$1.00	0%	0%	0%	29,484	66,029			
4	USD Coin	USDC	\$1.00	0%	0%	0%	2,549	44,892	~~~~~		
5	BNB	BNB	\$249	-6%	-14%	-8%	676	40,635	m		
6	Binance	BUSD	\$1.00	0%	0%	0%	6,488	18,636	~~~~~~~		
7	Ripple	XRP	\$0.36	-4%	-8%	-3%	973	18,349	~~~~~~~~~~~~~~~~~~~~~~~~~~~~~~~~~~~~~~		
8	Dogecoin	DOGE	\$0.08	-6%	-17%	-4%	628	11,278	~~~~~~~~~~~~~~~~~~~~~~~~~~~~~~~~~~~~~~		
9	Cardano	ADA	\$0.28	-6%	-10%	-14%	307	9,972	~~~		
10	Polygon	MATIC	\$0.85	-4%	-8%	-5%	308	7,624	~~~~~~~~~~~~~~~~~~~~~~~~~~~~~~~~~~~~~~		

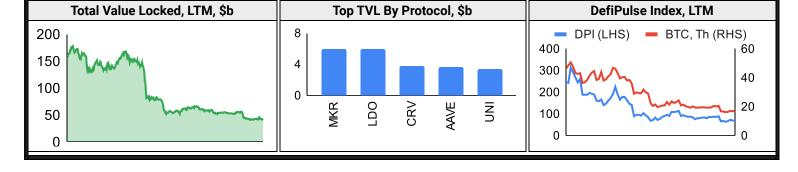
Top & Bottom Performers - Top 100 Tokens

24h		7 Days		30 [30 Days		ays	365 Days	
OKB	6%	OKT	51%	DASH	32%	TWT	90%	TWT	166%
OKT	1%	TON	31%	APE	27%	OKB	52%	LEO	4%
PAXG	0%	OKB	15%	HT	27%	DOGE	32%	CDAI	2%
TUSD	0%	BSV	13%	BSV	25%	HT	29%	GUSD	1%
FTM	-8%	DOGE	-17%	FLOW	-30%	FLOW	-54%	IMX	-91%
SNX	-9%	FLOW	-19%	BTSE	-35%	SOL	-61%	SOL	-92%
ALGO	-11%	XRD	-21%	XCN	-36%	ETHW	-61%	AXS	-93%
TWT	-11%	TWT	-28%	CHZ	-41%	NEAR	-66%	LUNC	-100%

Category Performance

Category	7d	30d	90d	180d	365d	Ecosystem	7d	30d	90d	180d	365d
Currency	-3%	7%	-16%	-6%	-67%	Tron	-4%	5%	-14%	-14%	-59%
Privacy	-4%	6%	-22%	-16%	-70%	Polkadot	-6%	-1%	-25%	-18%	-77%
Meme	-8%	2%	2%	20%	-67%	Cosmos	-8%	-2%	-22%	-6%	-77%
CEXs	-5%	-2%	-18%	-8%	-51%	Polygon	-7%	-3%	-22%	-3%	-67%
Other DeFi	-7%	-3%	-27%	19%	-73%	Gnosis Chain	-7%	-5%	-32%	-19%	-82%
Smart Contract	-7%	-3%	-36%	-28%	-77%	Avalanche	-9%	-7%	-31%	-12%	-75%
Scaling	-8%	-4%	-29%	13%	-79%	Solana	-10%	-7%	-51%	-49%	-88%
IoT/Data/Comp.	-5%	-7%	-33%	-29%	-77%	BSC	-11%	-8%	-22%	-6%	-62%
DEX	-8%	-9%	-31%	-20%	-81%	70%			1-Year E	BTC Domin	ance
Gaming/Entertaiı	-10%	-10%	-44%	-35%	-85%	50%	~				
Lending	-8%	-12%	-44%	-19%	-79%	30%					

DeFi

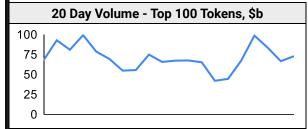




December 16, 2022

Trading Volume

Aggrega	Aggregate Volumes by Product, \$b					Top Derivatives Exchanges, \$m and bps					Top Spot Exchanges, \$m		
Product	1d	7d	30d	O/I	Exchange	1d Vol	O/I	Mkr	Tkr	Exchange	Score	1d Vol	
Spot	17	112	546	n/a	Binance	30,630	30,711	2.0	4.0	Binance	9.9	11,104	
Perpetuals	32	195	930	11	Bybit	6,746	3,095	1.0	6.0	Coinbase	8.3	1,684	
Futures	0	3	48	0	окх	8,050	943	2.0	5.0	Kraken	7.7	629	
Options	0	0	0	0	KuCoin	1,703	1,384	2.0	6.0	KuCoin	6.8	361	

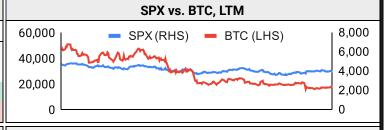


Top Volu	me, 1d, \$m	Top Volume, %20d Avg				
USDT	27,324	TON	232%			
BTC	22,562	BSV	211%			
ETH	6,915	MIOTA	199%			
BUSD	5,756	OKB	186%			
USDC	2,645	ALGO	183%			

Low Volum	e, %20d Avg
BTSE	3%
AXS	43%
USDD	43%
XRD	49%
STX	57%

Traditional Finance

	Global Equity Markets*									
	US	US Grwth	UK	Germany	Japan	HK				
1D	-2%	-3%	-2%	-3%	-2%	-1%				
7D	-1%	-2%	-2%	-2%	-1%	-1%				
90D	0%	-5%	8%	14%	5%	5%				
365D	-16%	-28%	-4%	-24%	-20%	-10%				

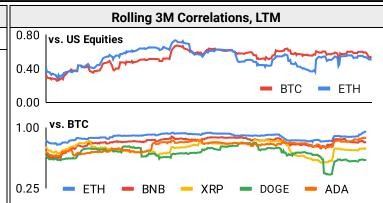


	10-Year Treasury Yields									
	US	Brazil	UK	Germany	Japan	HK				
Last	3.52%	13.35%	3.40%	2.17%	0.25%	3.28%				
1d Chg	0.07	-0.06	0.16	0.09	0.00	-0.06				

Commodities & FX										
	WTI	Gas	Gold	USD/EUR	USD/JPY					
Last	73.7	6.45	1,795	0.94	137.0					
1d % Chg	-3.2%	-7.4%	0.4%	-0.1%	-0.5%					

Correlations

	Intra-Crypto Correlations, LTM										
	BTC	ETH	BNB	XRP	DOGE	ADA					
втс											
ETH	0.89										
BNB	0.83	0.84									
XRP	0.74	0.75	0.74								
DOGE	0.65	0.67	0.66	0.61							
ADA	0.78	0.78	0.77	0.74	0.64						



Crypto News

Binance Proof-of-Reserves Auditor Mazars Pauses All Work for Crypto Clients - CoinDesk

SEC reiterates decision to reject Grayscale bitcoin spot ETF - Fox Business

It's official: The United States is developing a bank-to-bank digital currency - Atlantic Council

Stock price for troubled Bitcoin miner Core Scientific surges 200% - Cointelegraph

Donald Trump NFT collection sells out within hours - The Block

EU financial regulator braces up for tokenized securities pilot - The Block

Jefferies sees recovery rate of up to 40% for FTX creditors: Exclusive - The Block

FTX asks court permission to sell off four businesses, including LedgerX - The Block



December 16, 2022

About GSR

GSR is a global leader in digital asset trading, market making, OTC derivatives, and investments. We operate in a culture of excellence and leverage our first-rate reputation, deep relationships and proprietary trading technology to move swiftly and capitalize on market opportunities.

GSR's experienced team brings together decades of institutional trading expertise, while our industry-leading proprietary technology stack anchors everything we do.

Our main service areas are: market making; proprietary and algorithmic trading; client execution; structured products; risk management solutions; and portfolio investments.

For more information or if we can help with anything, please see gsr.io or contact us at gsr@gsr.io.

Follow GSR for more content: <u>Twitter</u> <u>Telegram</u> <u>LinkedIn</u>

Authors

Matt Kunke, Junior Strategist

<u>Twitter</u> <u>Telegram</u> <u>Linkedin</u>

Brian Rudick, Senior Strategist <u>Telegra</u>

Telegram LinkedIn

Required Disclosures

*Based on price returns for the following ETFs: VOO, QQQ, EWU, EWG, EWJ, and EWH.

This material is provided by GSR (the "Firm") solely for informational purposes, is intended only for sophisticated, institutional investors and does not constitute an offer or commitment, a solicitation of an offer or commitment, or any advice or recommendation, to enter into or conclude any transaction (whether on the terms shown or otherwise), or to provide investment services in any state or country where such an offer or solicitation or provision would be illegal. The Firm is not and does not act as an advisor or fiduciary in providing this material.

This material is not a research report, and not subject to any of the independence and disclosure standards applicable to research reports prepared pursuant to FINRA or CFTC research rules. This material is not independent of the Firm's proprietary interests, which may conflict with the interests of any counterparty of the Firm. The Firm trades instruments discussed in this material for its own account, may trade contrary to the views expressed in this material, and may have positions in other related instruments.

Information contained herein is based on sources considered to be reliable, but is not guaranteed to be accurate or complete. Any opinions or estimates expressed herein reflect a judgment made by the author(s) as of the date of publication, and are subject to change without notice. Trading and investing in digital assets involves significant risks including price volatility and illiquidity and may not be suitable for all investors. The Firm is not liable whatsoever for any direct or consequential loss arising from the use of this material. Copyright of this material belongs to GSR. Neither this material nor any copy thereof may be taken, reproduced or redistributed, directly or indirectly, without prior written permission of GSR.

Sources

		0041000		
CoinGecko	Santiment	DefiPulse	WoldCoinIndex.com	Yahoo
CoinMarketCap	Skew	TradingView	Investing.com	Google
		DefiLlama		