

December 20, 2022

Crypto Leaderboard									
Rank	Name	Ticker	Price	24h	7d	30d	24h Vol \$m	MC \$m	1-Year Chart
1	Bitcoin	ВТС	\$16,949	2%	-1%	4%	25,155	327,121	~~~~
2	Ethereum	ETH	\$1,220	3%	-4%	7%	6,589	147,767	~~~~~
3	Tether	USDT	\$1.00	0%	0%	0%	29,815	66,559	
4	USD Coin	USDC	\$1.00	0%	0%	0%	2,422	44,813	produce of the same of the sam
5	BNB	BNB	\$252	2%	-9%	-5%	794	41,065	m
6	Binance	BUSD	\$1.01	1%	1%	0%	6,638	18,461	~~~~~~~~~~~~~~~~~~~~~~~~~~~~~~~~~~~~~~
7	Ripple	XRP	\$0.35	2%	-10%	-4%	1,141	17,561	~~~~~~~~~~~~~~~~~~~~~~~~~~~~~~~~~~~~~~
8	Dogecoin	DOGE	\$0.07	-3%	-17%	-4%	873	10,264	~~~~~~~~~~~~~~~~~~~~~~~~~~~~~~~~~~~~~~
9	Cardano	ADA	\$0.26	-2%	-15%	-17%	267	9,142	~~~
10	Polygon	MATIC	\$0.81	2%	-12%	0%	430	7,229	~~~~~

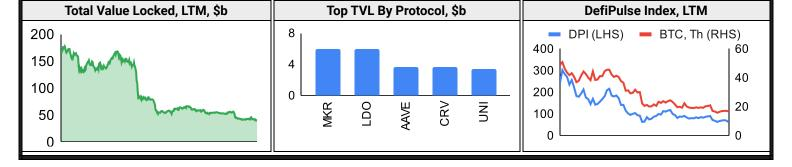
Top & Bottom Performers - Top 100 Tokens

24h		7 Days		30 [30 Days		90 Days		365 Days	
OKT	9%	XDC	24%	HT	25%	TWT	80%	TWT	141%	
XDC	5%	OKT	17%	DASH	23%	OKB	55%	LEO	4%	
OKB	5%	TON	12%	BSV	22%	DOGE	30%	CDAI	1%	
IMX	5%	OKB	8%	RPL	21%	LTC	27%	CUSDC	1%	
CRV	-5%	STX	-25%	ALGO	-30%	MANA	-54%	FIL	-91%	
TKX	-5%	FIL	-29%	FLOW	-32%	SOL	-60%	AXS	-93%	
TON	-6%	TWT	-31%	CHZ	-44%	NEAR	-64%	SOL	-93%	
EGLD	-8%	XCN	-36%	XCN	-57%	XCN	-69%	LUNC	-100%	

Category Performance

Category	7d	30d	90d	180d	365d	Ecosystem	7d	30d	90d	180d	365d
Privacy	-7%	8%	-17%	-23%	-71%	Tron	-4%	6%	-6%	-20%	-56%
Currency	-9%	4%	-12%	-13%	-68%	Solana	-12%	1%	-49%	-57%	-88%
Meme	-12%	0%	7%	3%	-73%	Cosmos	-11%	-2%	-17%	-22%	-78%
Scaling	-12%	-3%	-21%	-7%	-80%	Gnosis Chain	-14%	-4%	-27%	-34%	-83%
CEXs	-10%	-4%	-16%	-17%	-53%	Polkadot	-13%	-4%	-23%	-32%	-78%
Smart Contract	-14%	-5%	-34%	-37%	-78%	Avalanche	-12%	-6%	-25%	-28%	-77%
Other DeFi	-13%	-5%	-23%	-1%	-75%	Polygon	-14%	-6%	-18%	-23%	-70%
DEX	-14%	-9%	-26%	-36%	-81%	BSC	-17%	-14%	-21%	-24%	-64%
IoT/Data/Comp.	-17%	-11%	-32%	-42%	-80%	70%			1-Year E	3TC Domin	ance
Lending	-11%	-14%	-42%	-36%	-80%	50%					
Gaming/Entertaii	-17%	-14%	-44%	-47%	-87%	30%					

DeFi

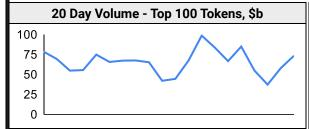




December 20, 2022

Trading Volume

Aggregate Volumes by Product, \$b					Top Derivatives Exchanges, \$m and bps					Top Spot Exchanges, \$m		
Product	1d	7d	30d	0/I	Exchange	1d Vol	O/I	Mkr	Tkr	Exchange	Score	1d Vol
Spot	18	117	521	n/a	Binance	31,981	26,942	2.0	4.0	Binance	9.9	11,037
Perpetuals	36	217	904	11	Bybit	6,742	3,037	1.0	6.0	Coinbase	8.2	1,696
Futures	0	5	47	0	окх	8,001	918	2.0	5.0	Kraken	7.7	545
Options	0	0	0	0	KuCoin	1,901	1,450	2.0	6.0	KuCoin	6.7	385

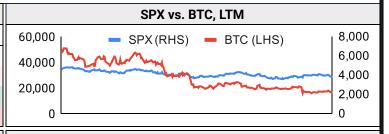


Top Volu	me, 1d, \$m	Top Volume	, %20d Avg
USDT	27,357	IMX	200%
BTC	22,984	TON	182%
ETH	6,901	XAUT	176%
BUSD	5,886	EGLD	173%
USDC	2,689	MINA	151%
	USDT BTC ETH BUSD	BTC 22,984 ETH 6,901 BUSD 5,886	USDT 27,357 IMX BTC 22,984 TON ETH 6,901 XAUT BUSD 5,886 EGLD

Low Volume	Low Volume, %20d Avg							
BTSE	2%							
USDD	18%							
STX	23%							
XCN	33%							
NEXO	42%							

Traditional Finance

	Global Equity Markets*									
	US	US Grwth	UK	Germany	Japan	HK				
1D	-1%	-2%	0%	-1%	-1%	-1%				
7D	-5%	-7%	-3%	-4%	-3%	-3%				
90D	1%	-5%	9%	17%	7%	5%				
1D 7D 90D 365D	-16%	-29%	-4%	-23%	-19%	-9%				

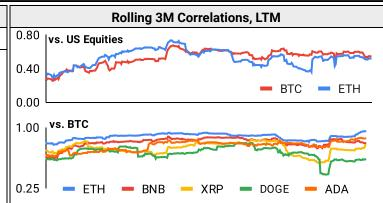


	10-Year Treasury Yields									
	US	Brazil	UK	Germany	Japan	HK				
Last	3.70%	13.39%	3.66%	2.30%	0.39%	3.34%				
1d Chg	1d Chg 0.11 -0.06 0.17 0.10 -0.03 -0.06									

Commodities & FX										
	WTI Gas Gold USD/EUR USD/JPY									
Last	76.2	5.35	1,824	0.94	132.2					
1d % Chg	1.1%	-8.5%	1.5%	-0.3%	-3.4%					

Correlations

	Intra-Crypto Correlations, LTM										
	втс	ETH	BNB	XRP	DOGE	ADA					
BTC ETH											
ETH	0.89										
BNB	0.83	0.84									
XRP	0.75	0.75	0.74								
DOGE	0.65	0.68	0.66	0.61							
BNB XRP DOGE	0.78	0.78	0.77	0.74	0.65						



Crypto News

Silvergate shares slide after lawsuit accuses the bank of playing an 'integral' role in FTX fraud - The Block

Sushi DAO votes to send all fees to treasury but it was a fight between whales - The Block

CME Group, CF Benchmarks launch new DeFi reference rates for Aave, Curve and Synthetix - The Block

Sango Coin listing postponed by Central African Republic - Cointelegraph

BlockFi files motion to return frozen crypto to wallet users - Cointelegraph

Gate.io closer to launching US services after receiving local licenses - Cointelegraph

Visa dreams up plans to let you auto-pay bills from your crypto wallet - Cointelegraph

FTX warns it will claw back political donations and contributions - Cointelegraph



December 20, 2022

About GSR

GSR is a global leader in digital asset trading, market making, OTC derivatives, and investments. We operate in a culture of excellence and leverage our first-rate reputation, deep relationships and proprietary trading technology to move swiftly and capitalize on market opportunities.

GSR's experienced team brings together decades of institutional trading expertise, while our industry-leading proprietary technology stack anchors everything we do.

Our main service areas are: market making; proprietary and algorithmic trading; client execution; structured products; risk management solutions; and portfolio investments.

For more information or if we can help with anything, please see gsr.io or contact us at gsr@gsr.io.

Follow GSR for more content: <u>Twitter</u> <u>Telegram</u> <u>LinkedIn</u>

Authors

Matt Kunke, Junior Strategist

<u>Twitter</u> <u>Telegram</u> <u>Linkedin</u>

Brian Rudick, Senior Strategist

Telegram LinkedIn

Required Disclosures

*Based on price returns for the following ETFs: VOO, QQQ, EWU, EWG, EWJ, and EWH.

This material is provided by GSR (the "Firm") solely for informational purposes, is intended only for sophisticated, institutional investors and does not constitute an offer or commitment, a solicitation of an offer or commitment, or any advice or recommendation, to enter into or conclude any transaction (whether on the terms shown or otherwise), or to provide investment services in any state or country where such an offer or solicitation or provision would be illegal. The Firm is not and does not act as an advisor or fiduciary in providing this material.

This material is not a research report, and not subject to any of the independence and disclosure standards applicable to research reports prepared pursuant to FINRA or CFTC research rules. This material is not independent of the Firm's proprietary interests, which may conflict with the interests of any counterparty of the Firm. The Firm trades instruments discussed in this material for its own account, may trade contrary to the views expressed in this material, and may have positions in other related instruments.

Information contained herein is based on sources considered to be reliable, but is not guaranteed to be accurate or complete. Any opinions or estimates expressed herein reflect a judgment made by the author(s) as of the date of publication, and are subject to change without notice. Trading and investing in digital assets involves significant risks including price volatility and illiquidity and may not be suitable for all investors. The Firm is not liable whatsoever for any direct or consequential loss arising from the use of this material. Copyright of this material belongs to GSR. Neither this material nor any copy thereof may be taken, reproduced or redistributed, directly or indirectly, without prior written permission of GSR.

		Sources		
CoinGecko	Santiment	DefiPulse	WoldCoinIndex.com	Yahoo
CoinMarketCap	Skew	TradingView	Investing.com	Google
		DefiLlama		