

December 21, 2022

	Crypto Leaderboard										
Rank	Name	Ticker	Price	24h	7d	30d	24h Vol \$m	MC \$m	1-Year Chart		
1	Bitcoin	ВТС	\$16,879	0%	-5%	7%	18,547	324,922	my my		
2	Ethereum	ETH	\$1,218	1%	-8%	10%	4,997	146,849	~~~~~		
3	Tether	USDT	\$1.00	0%	0%	0%	22,154	66,304			
4	USD Coin	USDC	\$1.00	0%	0%	0%	2,017	44,514	produce of the same of the sam		
5	BNB	BNB	\$249	0%	-8%	-2%	453	40,751	m		
6	Binance	BUSD	\$1.00	0%	0%	0%	4,946	18,072	~~~~~~~~~~~~~~~~~~~~~~~~~~~~~~~~~~~~~~		
7	Ripple	XRP	\$0.34	0%	-13%	-6%	927	17,358	~~~~~~~~~~~~~~~~~~~~~~~~~~~~~~~~~~~~~~		
8	Dogecoin	DOGE	\$0.07	0%	-19%	-1%	529	10,153	~~~~~~~~~~~~~~~~~~~~~~~~~~~~~~~~~~~~~~		
9	Cardano	ADA	\$0.25	-2%	-19%	-17%	220	8,895	~~~		
10	Polygon	MATIC	\$0.80	0%	-14%	0%	248	7,134	~~~~~~~~~~~~~~~~~~~~~~~~~~~~~~~~~~~~~~		

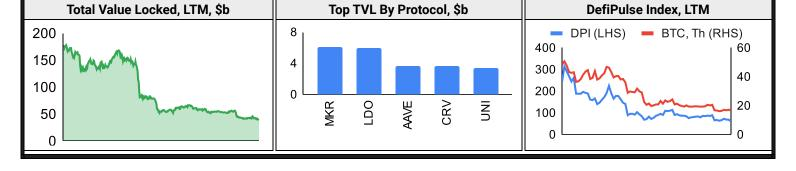
Top & Bottom Performers - Top 100 Tokens

24h		7 Day	'S	30 Days		90 D	ays	365	Days
TON	14%	XDC	21%	RPL	26%	TWT	66%	TWT	115%
TKX	9%	TON	10%	DASH	25%	OKB	52%	LEO	2%
ETC	6%	IMX	5%	RUNE	24%	DOGE	24%	PAXG	1%
OKT	4%	XAUT	2%	BSV	21%	LTC	23%	CDAI	1%
MINA	-3%	STX	-24%	FIL	-30%	CHZ	-59%	GRT	-92%
BSV	-3%	TWT	-31%	FLOW	-32%	SOL	-63%	AXS	-93%
LDO	-4%	FIL	-32%	CHZ	-41%	NEAR	-66%	SOL	-93%
XCN	-9%	XCN	-40%	XCN	-53%	XCN	-73%	LUNC	-100%

Category Performance

Category	7d	30d	90d	180d	365d	Ecosystem	7d	30d	90d	180d	365d
Privacy	-9%	10%	-22%	-27%	-71%	Tron	-5%	4%	-8%	-22%	-57%
Currency	-8%	5%	-18%	-16%	-69%	Solana	-14%	-1%	-52%	-59%	-89%
Meme	-11%	1%	1%	-8%	-75%	Cosmos	-12%	-1%	-22%	-26%	-79%
Scaling	-12%	-2%	-26%	-16%	-81%	Gnosis Chain	-13%	-2%	-31%	-36%	-84%
CEXs	-10%	-3%	-20%	-21%	-54%	Polkadot	-13%	-3%	-27%	-35%	-79%
Other DeFi	-13%	-4%	-28%	-14%	-76%	Avalanche	-12%	-4%	-30%	-33%	-78%
Smart Contract	-13%	-5%	-38%	-40%	-78%	Polygon	-14%	-5%	-23%	-27%	-72%
DEX	-14%	-9%	-31%	-40%	-82%	BSC	-17%	-11%	-25%	-28%	-67%
IoT/Data/Comp.	-15%	-10%	-35%	-45%	-81%	70%			1-Year E	BTC Domin	ance
Lending	-10%	-11%	-45%	-38%	-80%	50%					
Gaming/Entertaiı	-17%	-13%	-48%	-50%	-87%	30%					



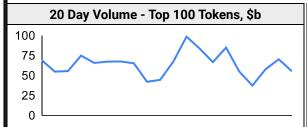




December 21, 2022

Trading Volume

Aggregate Volumes by Product, \$b					Top Deriv	erivatives Exchanges, \$m and bps				Top Spot Exchanges, \$m		
Product	1d	7d	30d	0/I	Exchange	1d Vol	O/I	Mkr	Tkr	Exchange	Score	1d Vol
Spot	13	115	520	n/a	Binance	22,026	27,645	2.0	4.0	Binance	9.9	8,137
Perpetuals	25	217	908	11	OKX	7,863	912	2.0	5.0	Coinbase	8.1	1,076
Futures	0	7	48	0	Bybit	4,416	3,104	1.0	6.0	Kraken	7.7	451
Options	0	0	0	0	KuCoin	1,235	1,416	2.0	6.0	KuCoin	6.7	256

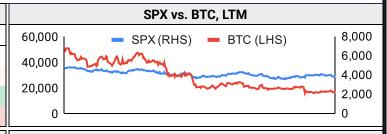


Top Volui	me, 1d, \$m	Top Volume, %20d Avg				
USDT	20,878	XAUT	380%			
BTC	17,268	STETH	154%			
ETH	5,082	WBTC	143%			
BUSD	4,267	ETC	141%			
USDC	2,109	XDC	131%			

Low Volume	e, %20d Avg
BTSE	3%
STX	14%
USDD	33%
AXS	38%
ETHW	40%

Traditional Finance

	Global Equity Markets*									
	US	US Grwth	UK	Germany	Japan	HK				
1D	0%	0%	0%	0%	1%	0%				
7D	-5%	-6%	-3%	-4%	-2%	-2%				
90D	1%	-4%	10%	18%	8%	7%				
365D	-18%	-31%	-5%	-24%	-18%	-9%				

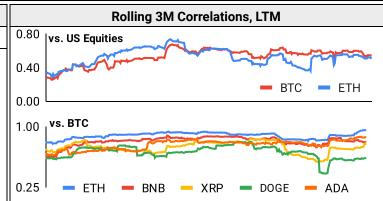


10-Year Treasury Yields									
	US	Brazil	UK	Germany	Japan	HK			
Last	3.65%	13.13%	3.60%	2.29%	0.48%	3.35%			
1d Chg	-0.04	-0.06	0.00	0.00	-0.01	-0.06			

Commodities & FX										
	WTI	Gas	Gold	USD/EUR	USD/JPY					
Last	77.9	5.47	1,829	0.94	132.2					
1d % Chg 2.1% 2.7% 0.2% 0.2% 0.49										

Correlations

	Intra-Crypto Correlations, LTM										
	втс	ETH	BNB	XRP	DOGE	ADA					
втс											
ETH	0.90										
BNB	0.83	0.84									
XRP	0.74	0.75	0.75								
DOGE	0.65	0.68	0.66	0.61							
ADA	0.78	0.78	0.77	0.74	0.65						



Crypto News

2023 Digital Assets Outlook - The Block

UK advertising regulator bans Crypto.com, Turtle United NFT promotions - The Block

Coinbase hit an all-time low yesterday but says it's not all bad news. Mostly. - The Block

Greenidge deal with lender NYDIG would see miner shift to hosting - The Block

Bitcoin miner Core Scientific reportedly filing for Chapter 11 bankruptcy - Cointelegraph

Celsius amasses 30 potential bidders for its assets, withdrawal motion approved - Cointelegraph

SBF signs extradition papers, set to return to face charges in the US - Cointelegraph

Uniswap to allow users to buy cryptocurrency using debit and credit cards - Cointelegraph



December 21, 2022

About GSR

GSR is a global leader in digital asset trading, market making, OTC derivatives, and investments. We operate in a culture of excellence and leverage our first-rate reputation, deep relationships and proprietary trading technology to move swiftly and capitalize on market opportunities.

GSR's experienced team brings together decades of institutional trading expertise, while our industry-leading proprietary technology stack anchors everything we do.

Our main service areas are: market making; proprietary and algorithmic trading; client execution; structured products; risk management solutions; and portfolio investments.

For more information or if we can help with anything, please see gsr.io or contact us at gsr@gsr.io.

Follow GSR for more content: <u>Twitter</u> <u>Telegram</u> <u>LinkedIn</u>

Authors

Matt Kunke, Junior Strategist

<u>Twitter</u> <u>Telegram</u> <u>Linkedin</u>

Brian Rudick, Senior Strategist

Telegram LinkedIn

Required Disclosures

*Based on price returns for the following ETFs: VOO, QQQ, EWU, EWG, EWJ, and EWH.

This material is provided by GSR (the "Firm") solely for informational purposes, is intended only for sophisticated, institutional investors and does not constitute an offer or commitment, a solicitation of an offer or commitment, or any advice or recommendation, to enter into or conclude any transaction (whether on the terms shown or otherwise), or to provide investment services in any state or country where such an offer or solicitation or provision would be illegal. The Firm is not and does not act as an advisor or fiduciary in providing this material.

This material is not a research report, and not subject to any of the independence and disclosure standards applicable to research reports prepared pursuant to FINRA or CFTC research rules. This material is not independent of the Firm's proprietary interests, which may conflict with the interests of any counterparty of the Firm. The Firm trades instruments discussed in this material for its own account, may trade contrary to the views expressed in this material, and may have positions in other related instruments.

Information contained herein is based on sources considered to be reliable, but is not guaranteed to be accurate or complete. Any opinions or estimates expressed herein reflect a judgment made by the author(s) as of the date of publication, and are subject to change without notice. Trading and investing in digital assets involves significant risks including price volatility and illiquidity and may not be suitable for all investors. The Firm is not liable whatsoever for any direct or consequential loss arising from the use of this material. Copyright of this material belongs to GSR. Neither this material nor any copy thereof may be taken, reproduced or redistributed, directly or indirectly, without prior written permission of GSR.

Sources

DefiLlama

CoinGecko	Santiment	DefiPulse	WoldCoinIndex.com	Yahoo
CoinMarketCap	Skew	TradingView	Investing.com	Google