

December 27, 2022

	Crypto Leaderboard										
Rank	Name	Ticker	Price	24h	7d	30d	24h Vol \$m	MC \$m	1-Year Chart		
1	Bitcoin	ВТС	\$16,799	0%	2%	2%	14,374	323,160	~~~~		
2	Ethereum	ETH	\$1,214	0%	4%	1%	3,578	146,249	~~~~~~~~~~~~~~~~~~~~~~~~~~~~~~~~~~~~~~		
3	Tether	USDT	\$1.00	0%	0%	0%	17,094	66,323			
4	USD Coin	USDC	\$1.00	0%	0%	0%	1,613	44,713	~~~~~~~~~~~~~~~~~~~~~~~~~~~~~~~~~~~~~~		
5	BNB	BNB	\$243	0%	1%	-21%	304	39,722	m		
6	Ripple	XRP	\$0.37	3%	8%	-8%	1,219	18,457	~~~~		
7	Binance	BUSD	\$1.00	0%	0%	0%	4,094	17,270	~~~~~~~~~~~~~~~~~~~~~~~~~~~~~~~~~~~~~~		
8	Dogecoin	DOGE	\$0.07	-2%	4%	-25%	346	10,218	~~~~~~~~~~~~~~~~~~~~~~~~~~~~~~~~~~~~~~		
9	Cardano	ADA	\$0.26	0%	3%	-17%	136	9,154	man and a second		
10	Polygon	MATIC	\$0.81	1%	5%	-4%	194	7,246	~~~~~~~~~~~~~~~~~~~~~~~~~~~~~~~~~~~~~~		

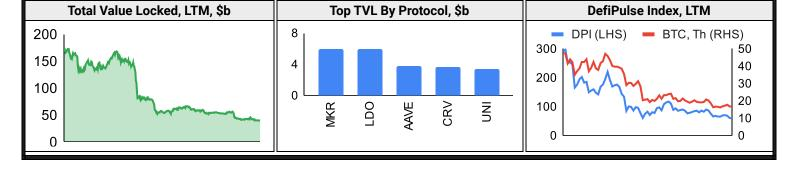
Top & Bottom Performers - Top 100 Tokens

24h		7 Day	'S	30 [Days	90 D	ays	365	Days
LUNC	14%	LUNC	37%	RUNE	17%	OKB	56%	TWT	69%
QNT	8%	OKT	20%	RPL	17%	TWT	48%	LEO	3%
FIL	6%	OKB	13%	XDC	17%	LTC	31%	CDAI	2%
OKB	5%	FIL	12%	OKB	15%	DOGE	22%	BUSD	0%
FXS	-4%	SOL	-8%	TWT	-33%	NEAR	-63%	SAND	-93%
IMX	-4%	FXS	-9%	FLOW	-34%	SOL	-67%	AXS	-94%
XCN	-5%	AR	-10%	CHZ	-37%	ETHW	-72%	SOL	-94%
TON	-5%	XCN	-32%	XCN	-64%	XCN	-80%	LUNC	-100%

Category Performance

	outsgory i chromiumos										
Category	7d	30d	90d	180d	365d	Ecosystem	7d	30d	90d	180d	365d
Privacy	-2%	-3%	-22%	-17%	-75%	Tron	-2%	-3%	-9%	-17%	-59%
Currency	-1%	-8%	-14%	-8%	-71%	Cosmos	4%	-3%	-18%	-10%	-82%
Scaling	-2%	-9%	-25%	-3%	-85%	Polkadot	0%	-12%	-25%	-26%	-82%
Other DeFi	-3%	-11%	-31%	5%	-77%	Avalanche	-2%	-12%	-31%	-24%	-81%
Meme	-2%	-12%	0%	-2%	-79%	Polygon	-1%	-14%	-23%	-17%	-76%
CEXs	0%	-12%	-18%	-15%	-54%	Gnosis Chain	-1%	-14%	-31%	-24%	-86%
Smart Contract	-3%	-14%	-37%	-33%	-81%	BSC	-7%	-20%	-29%	-23%	-72%
IoT/Data/Comp.	1%	-15%	-36%	-37%	-83%	Solana	-4%	-24%	-52%	-54%	-90%
Lending	-2%	-17%	-46%	-27%	-83%	70%			1-Year E	BTC Domin	ance
DEX	-3%	-17%	-33%	-32%	-85%	50%					
Gaming/Entertaiı	-2%	-20%	-47%	-49%	-90%	30%		_			

DeFi

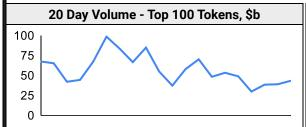




December 27, 2022

Trading Volume

Aggrega	ate Volume	Top Derivatives Exchanges, \$m and bps				Top Spot Exchanges, \$m						
Product	1d	7d	30d	0/I	Exchange	1d Vol	O/I	Mkr	Tkr	Exchange	Score	1d Vol
Spot	10	81	455	n/a	Binance	14,633	30,392	2.0	4.0	Binance	9.9	6,535
Perpetuals	19	154	813	12	окх	7,793	906	2.0	5.0	Coinbase	8.0	661
Futures	0	4	24	0	Bybit	2,948	3,255	1.0	6.0	Kraken	7.5	300
Options	0	0	0	0	KuCoin	805	1,530	2.0	6.0	KuCoin	6.7	266

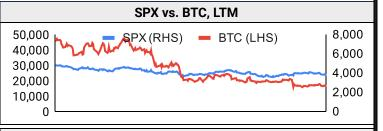


Top Volu	me, 1d, \$m	Top Volume	, %20d Avg
USDT	16,171	BTSE	405%
BTC	13,352	LUNC	297%
BUSD	3,741	LDO	209%
ETH	3,518	FRAX	172%
USDC	1,671	QNT	162%

Low Volum	e, %20d Avg
STX	9%
USDD	17%
XAUT	34%
OSMO	35%
GMX	36%

Traditional Finance

Global Equity Markets*									
	US	US Grwth	UK	Germany	Japan	HK			
1D	1%	0%	1%	0%	0%	1%			
7D	1%	-1%	1%	0%	0%	1%			
90D	3%	-4%	17%	23%	10%	13%			
365D	-20%	-34%	-8%	-25%	-19%	-10%			

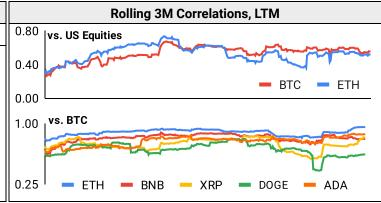


10-Year Treasury Yields									
US Brazil UK Germany Japan HK									
Last	3.81%	12.88%	3.67%	2.50%	0.46%	3.42%			
1d Chg 0.06 -0.06 0.03 0.11 -0.01 -0.									

Commodities & FX										
WTI Gas Gold USD/EUR USD/JPY										
Last	80.1	5.03	1,816	0.94	133.4					
1d % Chg	0.7%	1.0%	0.7%	0.1%	0.4%					

Correlations

	Intra-Crypto Correlations, LTM										
	втс	ETH	BNB	XRP	DOGE	ADA					
втс											
ETH	0.90										
BNB	0.83	0.84									
XRP	0.75	0.75	0.75								
DOGE	0.65	0.67	0.66	0.61							
ADA	0.78	0.79	0.78	0.74	0.65						



Crypto News

Larry Cermak unpacks The Block Research's 2023 Digital Asset Outlook Report - The Block

Bitcoin mining companies close out year \$4 billion in debt: Report - The Block

Judge withdraws from Bankman-Fried case, citing potential conflict of interest - The Block

DeGods and Y00ts NFTs are bridging off Solana: Here's why - Cointelegraph

Near Project's Octopus Network lays off 40% of its staff amid crypto winter - Cointelegraph

BitKeep exploiter used phishing sites to lure in users: Report - Cointelegraph

SBF stays at parents' house on a \$250 million bail: Law Decoded, Dec. 19-26 - Cointelegraph

Project Hamilton has concluded, weeks after legislators' enquiry, according to Boston Fed - Cointelegraph



December 27, 2022

About GSR

GSR is a global leader in digital asset trading, market making, OTC derivatives, and investments. We operate in a culture of excellence and leverage our first-rate reputation, deep relationships and proprietary trading technology to move swiftly and capitalize on market opportunities.

GSR's experienced team brings together decades of institutional trading expertise, while our industry-leading proprietary technology stack anchors everything we do.

Our main service areas are: market making; proprietary and algorithmic trading; client execution; structured products; risk management solutions; and portfolio investments.

For more information or if we can help with anything, please see gsr.io or contact us at gsr@gsr.io.

Follow GSR for more content: <u>Twitter Telegram LinkedIn</u>

Authors

Matt Kunke, Junior Strategist

<u>Twitter</u> <u>Telegram</u> <u>Linkedin</u>

Brian Rudick, Senior Strategist

Telegram LinkedIn

Required Disclosures

*Based on price returns for the following ETFs: VOO, QQQ, EWU, EWG, EWJ, and EWH.

This material is provided by GSR (the "Firm") solely for informational purposes, is intended only for sophisticated, institutional investors and does not constitute an offer or commitment, a solicitation of an offer or commitment, or any advice or recommendation, to enter into or conclude any transaction (whether on the terms shown or otherwise), or to provide investment services in any state or country where such an offer or solicitation or provision would be illegal. The Firm is not and does not act as an advisor or fiduciary in providing this material.

This material is not a research report, and not subject to any of the independence and disclosure standards applicable to research reports prepared pursuant to FINRA or CFTC research rules. This material is not independent of the Firm's proprietary interests, which may conflict with the interests of any counterparty of the Firm. The Firm trades instruments discussed in this material for its own account, may trade contrary to the views expressed in this material, and may have positions in other related instruments.

Information contained herein is based on sources considered to be reliable, but is not guaranteed to be accurate or complete. Any opinions or estimates expressed herein reflect a judgment made by the author(s) as of the date of publication, and are subject to change without notice. Trading and investing in digital assets involves significant risks including price volatility and illiquidity and may not be suitable for all investors. The Firm is not liable whatsoever for any direct or consequential loss arising from the use of this material. Copyright of this material belongs to GSR. Neither this material nor any copy thereof may be taken, reproduced or redistributed, directly or indirectly, without prior written permission of GSR.

		Sources		
CoinGecko	Santiment	DefiPulse	WoldCoinIndex.com	Yahoo
CoinMarketCap	Skew	TradingView	Investing.com	Google
		DefiLlama		