

December 28, 2022

	Crypto Leaderboard										
Rank	Name	Ticker	Price	24h	7d	30d	24h Vol \$m	MC \$m	1-Year Chart		
1	Bitcoin	BTC	\$16,796	0%	-1%	3%	18,478	321,705	~~~~~		
2	Ethereum	ETH	\$1,209	0%	-1%	3%	4,692	145,001	~~~~~~~~~~~~~~~~~~~~~~~~~~~~~~~~~~~~~~		
3	Tether	USDT	\$1.00	0%	0%	0%	22,259	66,167			
4	USD Coin	USDC	\$1.00	0%	0%	0%	1,997	44,381	~~~~~		
5	BNB	BNB	\$245	1%	-3%	-17%	578	39,921	mh		
6	Ripple	XRP	\$0.36	-1%	4%	-7%	1,043	18,191	~~~~		
7	Binance	BUSD	\$1.00	0%	0%	0%	5,429	17,118	~~~~~~~~~~~~~~~~~~~~~~~~~~~~~~~~~~~~~~		
8	Dogecoin	DOGE	\$0.07	-2%	-3%	-24%	618	9,932	~~~~~~~~~~~~~~~~~~~~~~~~~~~~~~~~~~~~~~		
9	Cardano	ADA	\$0.26	-2%	-2%	-17%	205	8,914	man and a second		
10	Polygon	MATIC	\$0.79	-2%	-1%	-4%	242	7,101	~~~~~~~~~~~~~~~~~~~~~~~~~~~~~~~~~~~~~~		

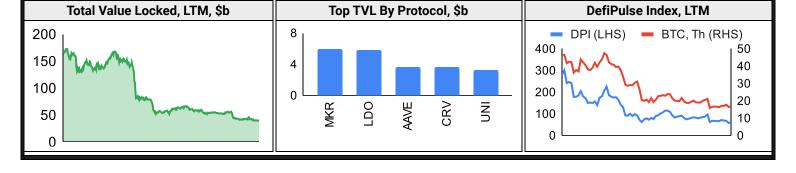
Top & Bottom Performers - Top 100 Tokens

24h		7 Days		30 Days		90 Days		365 Days	
XAUT	4%	LUNC	19%	RPL	18%	OKB	51%	TWT	83%
ICP	2%	CSPR	8%	OKB	17%	TWT	45%	CDAI	2%
FTM	1%	ICP	6%	RUNE	16%	LTC	26%	CUSDC	1%
CSPR	1%	OKB	6%	XDC	15%	DOGE	19%	FRAX	0%
TKX	-7%	APT	-15%	TWT	-35%	NEAR	-63%	SAND	-93%
TON	-9%	SOL	-16%	FLOW	-35%	SOL	-70%	AXS	-94%
LUNC	-9%	TWT	-19%	CHZ	-37%	ETHW	-75%	SOL	-94%
XCN	-10%	XCN	-38%	XCN	-65%	XCN	-82%	LUNC	-100%

Category Performance

Category	7d	30d	90d	180d	365d	Ecosystem	7d	30d	90d	180d	365d
Privacy	-2%	-3%	-24%	-18%	-73%	Tron	-2%	-3%	-11%	-17%	-57%
Currency	-1%	-8%	-18%	-7%	-69%	Cosmos	1%	-5%	-19%	-12%	-82%
CEXs	1%	-9%	-20%	-12%	-53%	Polkadot	-3%	-13%	-27%	-27%	-81%
Scaling	-2%	-9%	-27%	-3%	-84%	Avalanche	-2%	-13%	-33%	-23%	-80%
Meme	-2%	-12%	-2%	-4%	-77%	Gnosis Chain	-1%	-14%	-33%	-25%	-85%
Other DeFi	-3%	-12%	-32%	2%	-76%	Polygon	-3%	-16%	-26%	-17%	-74%
Smart Contract	-3%	-14%	-39%	-33%	-80%	BSC	-7%	-21%	-30%	-22%	-70%
IoT/Data/Comp.	-2%	-15%	-37%	-38%	-81%	Solana	-5%	-25%	-53%	-55%	-89%
DEX	-3%	-16%	-35%	-32%	-84%	70%			1-Year E	TC Domin	ance
Lending	-5%	-18%	-48%	-28%	-83%	50%					
Gaming/Entertaiı	-4%	-21%	-49%	-48%	-89%	30%					

DeFi

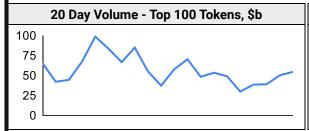




December 28, 2022

Trading Volume

Aggreg	Aggregate Volumes by Product, \$b					Top Derivatives Exchanges, \$m and bps					Top Spot Exchanges, \$m		
Product	1d	7d	30d	0/I	Exchange	1d Vol	O/I	Mkr	Tkr	Exchange	Score	1d Vol	
Spot	14	76	448	n/a	Binance	22,157	30,661	2.0	4.0	Binance	9.9	8,715	
Perpetuals	25	143	803	12	окх	7,896	913	2.0	5.0	Coinbase	8.1	1,053	
Futures	1	2	23	0	Bybit	4,858	3,259	1.0	6.0	Kraken	7.7	429	
Options	0	0	0	0	KuCoin	1,171	1,526	2.0	6.0	KuCoin	6.7	311	



Top Volu	me, 1d, \$m	Top Volume	, %20d Avg
USDT	20,140	LUNC	240%
BTC	16,459	XAUT	238%
BUSD	4,826	SOL	188%
ETH	4,551	LDO	185%
USDC	2,036	DAI	180%

Low Volume	e, %20d Avg
BTSE	8%
STX	15%
USDD	22%
TWT	37%
OSMO	43%

Traditional Finance

	Global Equity Markets*										
	US	US Grwth	UK	Germany	Japan	HK					
1D 7D 90D 365D	0%	-1%	0%	0%	0%	2%					
7D	-1%	-4%	0%	0%	-1%	3%					
90D	5%	-3%	18%	26%	11%	18%					
365D	-20%	-34%	-7%	-25%	-19%	-8%					

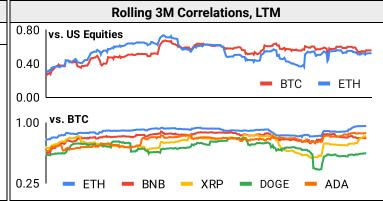
SPX vs. BTC, LTM										
50,000	SPX (RHS) BTC (LHS)	8,000								
40,000	was will	6,000								
30,000	The state of the s	4,000								
20,000 10,000		2,000								
0		0								

10-Year Treasury Yields											
	US	Brazil	UK	Germany	Japan	HK					
Last	3.84%	12.99%	3.71%	2.50%	0.45%	3.54%					
1d Chg	-0.02	-0.06	0.07	-0.02	-0.01	-0.06					

Commodities & FX										
	WTI	Gas	Gold	USD/EUR	USD/JPY					
Last	78.1	4.55	1,811	0.94	134.0					
1d % Chg	-0.1%	0.4%								

Correlations

	Intra-Crypto Correlations, LTM											
	втс	ETH	BNB	XRP	DOGE	ADA						
втс												
ETH	0.90											
BNB	0.83	0.83										
XRP	0.74	0.75	0.74									
DOGE	0.65	0.67	0.66	0.61								
ADA	0.78	0.79	0.77	0.74	0.65							



Crypto News

Bitcoin Miner Argo Blockchain Sells Texas Facility to Galaxy Digital for \$65M - Decrypt

Pudgy Penguins floor price jumps 25%. Why? Because, penguins. - The Block

Nexo writes open letter to Vauld's creditors, presents final proposal - The Block

Crypto investors sue Winklevoss twins over interest accounts on Gemini - Cointelegraph

Midas Investments close down amid \$63M DeFi portfolio deficit - Cointelegraph

Kraken quits Japan for the second time, blaming a 'weak crypto market' - Cointelegraph

SBF borrowed \$546M from Alameda to fund Robinhood share purchase - Cointelegraph

Mango Markets exploiter arrested on fraud charges — Maybe it was illegal - Cointelegraph



December 28, 2022

About GSR

GSR is a global leader in digital asset trading, market making, OTC derivatives, and investments. We operate in a culture of excellence and leverage our first-rate reputation, deep relationships and proprietary trading technology to move swiftly and capitalize on market opportunities.

GSR's experienced team brings together decades of institutional trading expertise, while our industry-leading proprietary technology stack anchors everything we do.

Our main service areas are: market making; proprietary and algorithmic trading; client execution; structured products; risk management solutions; and portfolio investments.

For more information or if we can help with anything, please see gsr.io or contact us at gsr@gsr.io.

Follow GSR for more content: <u>Twitter Telegram LinkedIn</u>

Authors

Matt Kunke, Junior Strategist

<u>Twitter</u> <u>Telegram</u> <u>Linkedin</u>

Brian Rudick, Senior Strategist

Telegram LinkedIn

Required Disclosures

*Based on price returns for the following ETFs: VOO, QQQ, EWU, EWG, EWJ, and EWH.

This material is provided by GSR (the "Firm") solely for informational purposes, is intended only for sophisticated, institutional investors and does not constitute an offer or commitment, a solicitation of an offer or commitment, or any advice or recommendation, to enter into or conclude any transaction (whether on the terms shown or otherwise), or to provide investment services in any state or country where such an offer or solicitation or provision would be illegal. The Firm is not and does not act as an advisor or fiduciary in providing this material.

This material is not a research report, and not subject to any of the independence and disclosure standards applicable to research reports prepared pursuant to FINRA or CFTC research rules. This material is not independent of the Firm's proprietary interests, which may conflict with the interests of any counterparty of the Firm. The Firm trades instruments discussed in this material for its own account, may trade contrary to the views expressed in this material, and may have positions in other related instruments.

Information contained herein is based on sources considered to be reliable, but is not guaranteed to be accurate or complete. Any opinions or estimates expressed herein reflect a judgment made by the author(s) as of the date of publication, and are subject to change without notice. Trading and investing in digital assets involves significant risks including price volatility and illiquidity and may not be suitable for all investors. The Firm is not liable whatsoever for any direct or consequential loss arising from the use of this material. Copyright of this material belongs to GSR. Neither this material nor any copy thereof may be taken, reproduced or redistributed, directly or indirectly, without prior written permission of GSR.

Sources

		Courses		
CoinGecko	Santiment	DefiPulse	WoldCoinIndex.com	Yahoo
CoinMarketCap	Skew	TradingView	Investing.com	Google
		DefiLlama		