

# December 5, 2022

	Crypto Leaderboard										
Rank	Name	Ticker	Price	24h	7d	30d	24h Vol \$m	MC \$m	1-Year Chart		
1	Bitcoin	ВТС	\$17,229	2%	5%	-19%	22,752	331,190	~~~~		
2	Ethereum	ETH	\$1,287	3%	8%	-21%	5,536	155,136	~~~~~		
3	Tether	USDT	\$1.00	0%	0%	0%	28,058	65,544			
4	BNB	BNB	\$293	1%	-5%	-16%	489	47,856	man and a second		
5	USD Coin	USDC	\$1.00	0%	0%	0%	1,905	43,405	~~~~~~		
6	Binance	BUSD	\$1.00	0%	0%	0%	6,067	22,095	mmhymm		
7	Ripple	XRP	\$0.39	1%	-1%	-20%	848	19,790	~~~~		
8	Dogecoin	DOGE	\$0.11	1%	6%	-16%	1,295	14,428	~~~~~		
9	Cardano	ADA	\$0.33	2%	4%	-24%	183	11,438	~~~~		
10	Polygon	MATIC	\$0.93	2%	10%	-22%	286	8,244	~~~		

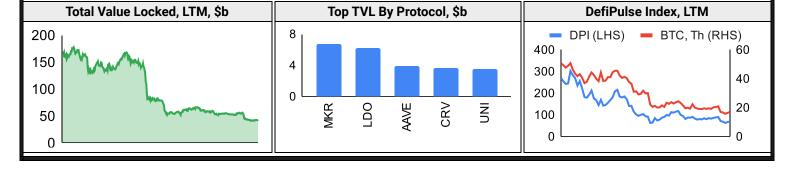
### Top & Bottom Performers - Top 100 Tokens

24h		7 Day	s	30 [	Days	90 D	ays	365 Days	
AXS	23%	FTM	35%	TWT	99%	TWT	155%	TWT	207%
CRO	11%	GMX	26%	GMX	33%	DOGE	77%	LEO	8%
LTC	10%	AXS	24%	LTC	20%	LTC	53%	CDAI	2%
FXS	7%	RPL	21%	PAXG	7%	OKB	53%	PAXG	0%
GUSD	0%	THETA	-6%	CRO	-42%	LUNC	-54%	IMX	-91%
IMX	0%	LEO	-8%	ALGO	-43%	SOL	-55%	AXS	-92%
TWT	0%	XCN	-11%	NEAR	-47%	NEAR	-57%	SOL	-93%
BTSE	-8%	BTSE	-14%	SOL	-62%	ETHW	-91%	LUNC	-100%

#### **Category Performance**

	outegory i errormanoc												
Category	7d	30d	90d	180d	365d	Ecosystem	7d	30d	90d	180d	365d		
Currency	4%	-11%	-1%	-20%	-66%	BSC	6%	-13%	-1%	-9%	-58%		
Privacy	11%	-16%	-16%	-37%	-72%	Tron	4%	-18%	-8%	-41%	-59%		
Meme	10%	-17%	20%	9%	-60%	Polkadot	6%	-20%	-10%	-32%	-78%		
Other DeFi	9%	-24%	-14%	-17%	-72%	Polygon	5%	-20%	-7%	-16%	-65%		
Smart Contract	7%	-27%	-27%	-43%	-76%	Cosmos	6%	-23%	-9%	-26%	-77%		
Scaling	8%	-28%	-18%	-16%	-77%	Gnosis Chain	7%	-24%	-19%	-38%	-80%		
DEX	7%	-28%	-18%	-37%	-79%	Avalanche	6%	-25%	-17%	-30%	-73%		
IoT/Data/Comp.	3%	-29%	-20%	-39%	-76%	Solana	3%	-40%	-38%	-56%	-87%		
CEXs	5%	-31%	-10%	-24%	-46%	70%			1-Year E	BTC Domin	ance		
Gaming/Entertaiı	8%	-32%	-30%	-44%	-85%	50%			~				
Lending	3%	-36%	-35%	-40%	-78%	30%			• -				

#### DeFi

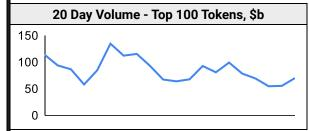




## December 5, 2022

#### **Trading Volume**

Aggregate Volumes by Product, \$b					Top Derivatives Exchanges, \$m and bps					Top Spot Exchanges, \$m		
Product	1d	7d	30d	0/I	Exchange	1d Vol	O/I	Mkr	Tkr	Exchange	Score	1d Vol
Spot	18	128	823	n/a	Binance	29,552	33,582	2.0	4.0	Binance	9.9	10,665
Perpetuals	31	225	1,440	13	Bybit	5,396	2,997	1.0	6.0	Coinbase	8.1	1,273
Futures	1	9	47	0	OKX	7,981	950	2.0	5.0	Kraken	7.6	538
Options	0	0	0	0	KuCoin	1,320	1,530	2.0	6.0	KuCoin	6.8	403

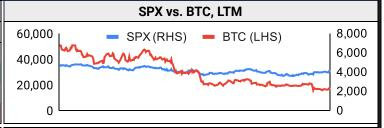


Top Volui	me, 1d, \$m	Top Volume, %20d Avg				
USDT	26,876	AXS	595%			
BTC	21,553	CRO	496%			
ETH	5,839	IMX	169%			
BUSD	5,421	ETHW	161%			
USDC	2,269	FXS	152%			

Low Volume,	%20d Avg
GUSD	12%
BTSE	16%
RPL	22%
CRV	35%
CHZ	39%

#### **Traditional Finance**

Global Equity Markets*									
	US	US Grwth	UK	Germany	Japan	HK			
1D	0%	0%	0%	1%	0%	1%			
7D	3%	3%	4%	4%	1%	8%			
90D	4%	0%	11%	20%	8%	2%			
365D	-11%	-24%	-3%	-20%	-17%	-14%			

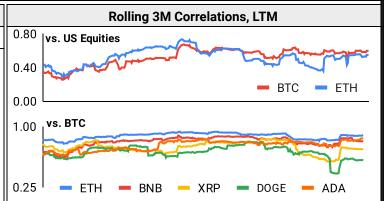


10-Year Treasury Yields									
	US	Brazil	UK	Germany	Japan	HK			
Last	3.56%	12.51%	3.14%	1.88%	0.25%	3.39%			
1d Chg	0.06	-0.06	0.00	0.03	0.00	-0.06			

Commodities & FX										
	WTI	Gas	Gold	USD/EUR	USD/JPY					
Last	81.9	5.77	1,799	0.95	135.8					
1d % Chg	2.5%	-8.1%	-0.6%	-0.2%	1.1%					

#### **Correlations**

	Intra-Crypto Correlations, LTM										
	втс	ETH	BNB	XRP	DOGE	ADA					
втс											
ETH	0.89										
BNB	0.83	0.84									
XRP	0.74	0.75	0.74								
DOGE	0.65	0.67	0.65	0.60							
ADA	0.78	0.79	0.77	0.74	0.63						



#### **Crypto News**

Bybit reducing workforce as bear market deepens - The Block

Genesis owes \$900 million to Gemini customers: Financial Times - The Block

Seoul court rejects prosecution's move to detain Terraform Labs execs: Yonhap - The Block

Bitcoin's mining difficulty set for largest single drop of 2022 - The Block

Swyftx cuts 35% of staff as it braces against 'worst-case scenario' - Cointelegraph

Alameda ex-CEO Caroline Ellison spotted in New York, Twitter users claim - Cointelegraph

Despite endless media appearances, SBF unlikely to testify on Dec. 13 - Cointelegraph

AAX clients storm exchange's office in Lagos following operations halt - Cointelegraph



### December 5, 2022

#### **About GSR**

GSR is a global leader in digital asset trading, market making, OTC derivatives, and investments. We operate in a culture of excellence and leverage our first-rate reputation, deep relationships and proprietary trading technology to move swiftly and capitalize on market opportunities.

GSR's experienced team brings together decades of institutional trading expertise, while our industry-leading proprietary technology stack anchors everything we do.

Our main service areas are: market making; proprietary and algorithmic trading; client execution; structured products; risk management solutions; and portfolio investments.

For more information or if we can help with anything, please see <u>gsr.io</u> or contact us at gsr@gsr.io.

Follow GSR for more content: <u>Twitter Telegram LinkedIn</u>

#### **Authors**

Matt Kunke, Junior Strategist <u>Twi</u>

<u>Twitter</u> <u>Telegram</u> <u>Linkedin</u>

Brian Rudick, Senior Strategist

Telegram LinkedIn

#### **Required Disclosures**

\*Based on price returns for the following ETFs: VOO, QQQ, EWU, EWG, EWJ, and EWH.

This material is provided by GSR (the "Firm") solely for informational purposes, is intended only for sophisticated, institutional investors and does not constitute an offer or commitment, a solicitation of an offer or commitment, or any advice or recommendation, to enter into or conclude any transaction (whether on the terms shown or otherwise), or to provide investment services in any state or country where such an offer or solicitation or provision would be illegal. The Firm is not and does not act as an advisor or fiduciary in providing this material.

This material is not a research report, and not subject to any of the independence and disclosure standards applicable to research reports prepared pursuant to FINRA or CFTC research rules. This material is not independent of the Firm's proprietary interests, which may conflict with the interests of any counterparty of the Firm. The Firm trades instruments discussed in this material for its own account, may trade contrary to the views expressed in this material, and may have positions in other related instruments.

Information contained herein is based on sources considered to be reliable, but is not guaranteed to be accurate or complete. Any opinions or estimates expressed herein reflect a judgment made by the author(s) as of the date of publication, and are subject to change without notice. Trading and investing in digital assets involves significant risks including price volatility and illiquidity and may not be suitable for all investors. The Firm is not liable whatsoever for any direct or consequential loss arising from the use of this material. Copyright of this material belongs to GSR. Neither this material nor any copy thereof may be taken, reproduced or redistributed, directly or indirectly, without prior written permission of GSR.

**Sources** 

DefiLlama

CoinGecko	Santiment	DefiPulse	WoldCoinIndex.com	Yahoo
Combecko	Santiment	Delir dise	WoldCollindex.com	I allou
CoinMarketCap	Skew	TradingView	Invecting com	Cooglo
CollivialKetCap	Skew	rradingview	Investing.com	Google