

November 28, 2022

	Crypto Leaderboard									
Rank	Name	Ticker	Price	24h	7d	30d	24h Vol \$m	MC \$m	1-Year Chart	
1	Bitcoin	ВТС	\$16,291	-2%	0%	-22%	20,789	311,983	~~~~	
2	Ethereum	ETH	\$1,179	-3%	3%	-27%	5,711	141,585	~~~~~	
3	Tether	USDT	\$1.00	0%	0%	0%	29,402	65,340	~~~~~	
4	BNB	BNB	\$296.39	-5%	12%	-3%	1,105	48,146	~~~~~~~~~~~~~~~~~~~~~~~~~~~~~~~~~~~~~~	
5	USD Coin	USDC	\$1.00	0%	0%	0%	2,139	44,241	pur municipal de la company de	
6	Binance	BUSD	\$1.00	0%	0%	0%	7,125	22,397	my home	
7	Ripple	XRP	\$0.38	-6%	5%	-19%	1,198	19,212	~~~~~~~~~~~~~~~~~~~~~~~~~~~~~~~~~~~~~~	
8	Dogecoin	DOGE	\$0.10	-7%	23%	-22%	2,076	13,090	~~~~~~~~~~~~~~~~~~~~~~~~~~~~~~~~~~~~~~	
9	Cardano	ADA	\$0.31	-3%	-2%	-27%	276	10,768	~~~~~	
10	Polygon	MATIC	\$0.83	-4%	2%	-12%	303	7,302	~~~~	

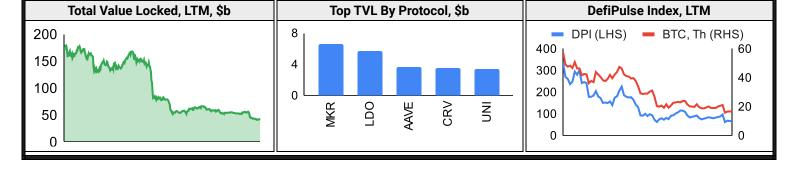
Top & Bottom Performers - Top 100 Tokens

24h		7 Day	s	30 [Days	90 D	ays	365	Days
STX	8%	HT	42%	TWT	81%	TWT	116%	TWT	94%
BSV	7%	APE	29%	LTC	28%	DOGE	55%	LEO	12%
FTM	5%	CRV	27%	OKB	26%	LTC	36%	CDAI	2%
TWT	4%	DOGE	23%	PAXG	7%	OKB	34%	GUSD	1%
CHZ	-7%	LEO	-12%	KLAY	-44%	HNT	-56%	GRT	-94%
CRV	-8%	XRD	-17%	NEAR	-50%	SOL	-57%	HNT	-94%
LEO	-9%	XCN	-18%	ETHW	-53%	NEAR	-63%	AXS	-95%
HT	-9%	CHZ	-19%	SOL	-59%	ETHW	-94%	LUNC	-100%

Category Performance

outegory i enormance											
Category	7d	30d	90d	180d	365d	Ecosystem	7d	30d	90d	180d	365d
Currency	11%	-11%	-5%	-23%	-73%	BSC	5%	-13%	-12%	-14%	-70%
Privacy	10%	-22%	-28%	-47%	-80%	Cosmos	8%	-14%	-15%	-32%	-84%
IoT/Data/Comp.	5%	-24%	-28%	-40%	-81%	Polygon	11%	-15%	-14%	-20%	-75%
Meme	13%	-25%	1%	-9%	-70%	Polkadot	10%	-18%	-17%	-30%	-83%
Other DeFi	5%	-26%	-23%	-24%	-79%	Tron	5%	-21%	-16%	-44%	-66%
Scaling	5%	-26%	-27%	-27%	-81%	Gnosis Chain	12%	-25%	-24%	-41%	-85%
CEXs	8%	-27%	-17%	-26%	-49%	Avalanche	8%	-25%	-25%	-35%	-81%
Smart Contract	7%	-28%	-34%	-47%	-81%	Solana	34%	-33%	-41%	-55%	-90%
DEX	4%	-29%	-27%	-44%	-85%	70%		<u> </u>	1-Year E	BTC Domin	ance
Gaming/Entertaiı	5%	-30%	-39%	-47%	-90%	50%					
Lending	3%	-35%	-38%	-46%	-79%	30%					

DeFi

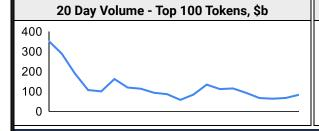




November 28, 2022

Trading Volume

Aggrega	ate Volume	es by Pr	Top Derivatives Exchanges, \$m and bps					Top Spot Exchanges, \$m				
Product	1d	7d	30d	0/I	Exchange	1d Vol	O/I	Mkr	Tkr	Exchange	Score	1d Vol
Spot	18	142	837	n/a	Binance	30,150	28,505	2.0	4.0	Binance	9.9	11,277
Perpetuals	32	238	1,510	11	OKX	7,895	934	2.0	5.0	Coinbase	8.1	1,205
Futures	3	26	37	0	Bybit	5,076	2,675	1.0	6.0	Kraken	7.9	731
Options	0	0	0	0	KuCoin	1,384	1,346	2.0	6.0	KuCoin	7.0	469

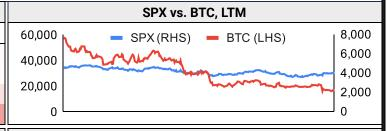


Top Volu	ıme, 1d, \$m	Top Volume	, %20d Avg
USDT	34,054	STX	391%
BTC	25,092	BTSE	219%
ETH	6,235	HT	181%
BUSD	6,226	MINA	168%
USDC	2,421	DOGE	142%

Low Volume,	%20d Avg
GUSD	21%
CRO	25%
USDP	25%
PAXG	27%
STETH	30%

Traditional Finance

	Global Equity Markets*									
	US	US Grwth	UK	Germany	Japan	HK				
1D	0%	-1%	0%	1%	1%	-1%				
7D	2%	2%	3%	2%	4%	-1%				
90D	1%	-5%	6%	15%	4%	-6%				
1D 7D 90D 365D	-13%	-28%	-4%	-21%	-17%	-20%				

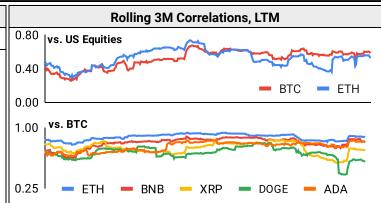


10-Year Treasury Yields									
	US	Brazil	UK	Germany	Japan	HK			
Last	3.69%	13.59%	3.16%	2.00%	0.25%	3.56%			
1d Chg -0.02 -0.07 0.04 0.03 0.00									

Commodities & FX									
	WTI	Gas	Gold	USD/EUR	USD/JPY				
Last	74.8	7.11	1,749	0.96	138.5				
1d % Chg -2.0% -3.0% -0.3% -0.4% -0.5%									

Correlations

	Intra-Crypto Correlations, LTM										
	втс	ETH	BNB	XRP	DOGE	ADA					
втс											
ETH	0.89										
BNB	0.83	0.84									
XRP	0.74	0.75	0.75								
DOGE	0.66	0.66	0.65	0.61							
ADA	0.78	0.77	0.77	0.73	0.63						



Crypto News

A 'false messiah' captivated crypto, Jump's Kariya says in FTX tweetstorm - The Block

Solana's flagship gaming and social media funds have been only partially deployed - The Block

Aragon Project adds \$20 million in ether to treasury for safety amid FTX collapse - The Block

Argentina's Ripio sets up shop in Florida in first U.S. move - The Block

Genesis Global Capital investigated by U.S. regulators: Barron's - The Block

Aave temporarily freezes lending markets to fend off further attacks - Cointelegraph

AAX exec leaves the crypto exchange amid ongoing operational halt - Cointelegraph

Three Arrow's Su Zhu reveals latest attempts at a comeback post-FTX - Cointelegraph



November 28, 2022

About GSR

GSR is a global leader in digital asset trading, market making, OTC derivatives, and investments. We operate in a culture of excellence and leverage our first-rate reputation, deep relationships and proprietary trading technology to move swiftly and capitalize on market opportunities.

GSR's experienced team brings together decades of institutional trading expertise, while our industry-leading proprietary technology stack anchors everything we do.

Our main service areas are: market making; proprietary and algorithmic trading; client execution; structured products; risk management solutions; and portfolio investments.

For more information or if we can help with anything, please see gsr.io or contact us at gsr@gsr.io.

Follow GSR for more content: <u>Twitter Telegram LinkedIn</u>

Authors

Matt Kunke, Junior Strategist

<u>Twitter</u> <u>Telegram</u> <u>Linkedin</u>

Brian Rudick, Senior Strategist

Telegram LinkedIn

Required Disclosures

*Based on price returns for the following ETFs: VOO, QQQ, EWU, EWG, EWJ, and EWH.

This material is provided by GSR (the "Firm") solely for informational purposes, is intended only for sophisticated, institutional investors and does not constitute an offer or commitment, a solicitation of an offer or commitment, or any advice or recommendation, to enter into or conclude any transaction (whether on the terms shown or otherwise), or to provide investment services in any state or country where such an offer or solicitation or provision would be illegal. The Firm is not and does not act as an advisor or fiduciary in providing this material.

This material is not a research report, and not subject to any of the independence and disclosure standards applicable to research reports prepared pursuant to FINRA or CFTC research rules. This material is not independent of the Firm's proprietary interests, which may conflict with the interests of any counterparty of the Firm. The Firm trades instruments discussed in this material for its own account, may trade contrary to the views expressed in this material, and may have positions in other related instruments.

Information contained herein is based on sources considered to be reliable, but is not guaranteed to be accurate or complete. Any opinions or estimates expressed herein reflect a judgment made by the author(s) as of the date of publication, and are subject to change without notice. Trading and investing in digital assets involves significant risks including price volatility and illiquidity and may not be suitable for all investors. The Firm is not liable whatsoever for any direct or consequential loss arising from the use of this material. Copyright of this material belongs to GSR. Neither this material nor any copy thereof may be taken, reproduced or redistributed, directly or indirectly, without prior written permission of GSR.

		Sources		
CoinGecko	Santiment	DefiPulse	WoldCoinIndex.com	Yahoo
CoinMarketCap	Skew	TradingView	Investing.com	Google
		DefiLlama		