

# January 11, 2023

Crypto Leaderboard									
Rank	Name	Ticker	Price	24h	7d	30d	24h Vol \$m	MC \$m	1-Year Chart
1	Bitcoin	BTC	\$17,381	1%	4%	1%	22,057	335,270	~~~~
2	Ethereum	ETH	\$1,330	0%	10%	4%	5,616	160,566	~~~~~~~~~~~~~~~~~~~~~~~~~~~~~~~~~~~~~~
3	Tether	USDT	\$1.00	0%	0%	0%	28,878	66,354	~~~~
4	BNB	BNB	\$277	1%	12%	0%	485	45,207	mh
5	USD Coin	USDC	\$1.00	0%	0%	0%	2,537	43,824	~~~~~~~~~~~~~~~~~~~~~~~~~~~~~~~~~~~~~~
6	Ripple	XRP	\$0.37	5%	6%	-6%	1,337	18,562	~~~~~~~~~~~~~~~~~~~~~~~~~~~~~~~~~~~~~~
7	Binance	BUSD	\$1.00	0%	0%	0%	6,852	16,423	~~~~~~~~~~~~~~~~~~~~~~~~~~~~~~~~~~~~~~
8	Cardano	ADA	\$0.31	-2%	23%	1%	342	10,887	~~~
9	Dogecoin	DOGE	\$0.08	-1%	8%	-16%	495	10,471	~~~
10	Polygon	MATIC	\$0.85	1%	9%	-6%	249	7,658	m

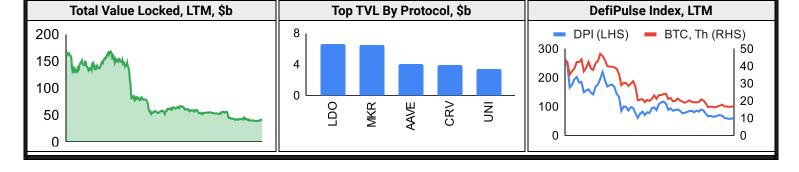
## **Top & Bottom Performers - Top 100 Tokens**

24h		7 Days		30 Days		90 Days		365 Days	
FLR	19%	LDO	49%	LDO	69%	OKB	65%	TWT	123%
MINA	8%	ZIL	36%	BIT	42%	LTC	59%	OKB	10%
XRP	5%	APT	34%	OKB	29%	TWT	50%	XAUT	3%
CRV	2%	CRV	24%	RPL	26%	LDO	42%	PAXG	3%
BSV	-7%	BSV	-2%	HT	-23%	NEAR	-48%	FTM	-91%
ZIL	-8%	OKB	-4%	STX	-25%	SOL	-49%	NEAR	-91%
APT	-10%	TON	-5%	GMX	-25%	FLOW	-49%	OSMO	-92%
LDO	-10%	HT	-8%	TWT	-38%	ETHW	-55%	LUNC	-100%

## **Category Performance**

Category	7d	30d	90d	180d	365d	Ecosystem	7d	30d	90d	180d	365d
Lending	19%	5%	-35%	-29%	-76%	Cosmos	9%	2%	-1%	-6%	-79%
Other DeFi	10%	4%	-11%	5%	-69%	Tron	2%	-3%	-11%	-18%	-48%
Scaling	10%	0%	-7%	1%	-82%	Gnosis Chain	10%	-4%	-19%	-29%	-83%
CEXs	6%	-1%	-21%	-10%	-48%	Avalanche	8%	-5%	-22%	-27%	-76%
Currency	5%	-3%	-7%	-3%	-63%	Polygon	10%	-6%	-12%	-19%	-69%
Smart Contract	8%	-3%	-23%	-30%	-74%	Solana	9%	-7%	-43%	-55%	-88%
Privacy	4%	-4%	-12%	-20%	-68%	Polkadot	7%	-8%	-14%	-24%	-78%
Gaming/Entertaiı	19%	-5%	-30%	-41%	-84%	BSC	5%	-15%	-20%	-21%	-63%
IoT/Data/Comp.	8%	-8%	-26%	-35%	-78%	70%			1-Year E	BTC Domin	ance
DEX	7%	-8%	-25%	-37%	-80%	50%					
Meme	5%	-9%	6%	0%	-71%	30%					

### DeFi

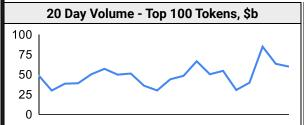




## January 11, 2023

### **Trading Volume**

Aggregate Volumes by Product, \$b					Top Derivatives Exchanges, \$m and bps					Top Spot Exchanges, \$m		
Product	1d	7d	30d	0/I	Exchange	1d Vol	O/I	Mkr	Tkr	Exchange	Score	1d Vol
Spot	17	100	406	n/a	Binance	25,351	32,091	2.0	4.0	Binance	9.9	11,013
Perpetuals	30	201	770	13	Bybit	5,816	3,679	1.0	6.0	Coinbase	8.1	1,345
Futures	0	2	15	0	окх	7,834	511	2.0	5.0	Kraken	7.6	525
Options	0	0	0	0	KuCoin	1,285	1,596	2.0	6.0	KuCoin	6.7	363

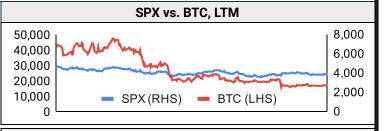


Top Volume,	%20d Avg
MINA	428%
APT	291%
BIT	290%
IMX	236%
SHIB	195%
	APT BIT IMX

Low Volume, %20d Avg							
GT	42%						
BTSE	59%						
FXS	73%						
NEXO	75%						
LUNC	78%						

#### **Traditional Finance**

Global Equity Markets*									
	US	US Grwth	UK	Germany	Japan	HK			
1D 7D 90D 365D	1%	1%	0%	1%	0%	0%			
7D	2%	3%	2%	4%	1%	-1%			
90D	7%	1%	19%	33%	11%	21%			
365D	-17%	-29%	-7%	-19%	-18%	-6%			

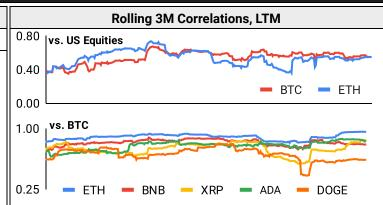


10-Year Treasury Yields									
	US Brazil UK Germany Japan HK								
Last	3.58%	12.70%	3.42%	2.20%	0.50%	3.29%			
1d Chg	-0.04	-0.04	-0.14	-0.10	0.00	-0.06			

Commodities & FX										
	WTI	Gas	Gold	USD/EUR	USD/JPY					
Last	76.7	3.67	1,881	0.93	132.6					
1d % Chg	<b>% Chg</b> 2.1% 0.8% 0.3% -0.2% 0.2%									

#### **Correlations**

	Intra-Crypto Correlations, LTM										
	втс	ETH	BNB	XRP	ADA	DOGE					
втс											
ETH	0.90										
BNB	0.83	0.83									
XRP	0.74	0.75	0.74								
ADA	0.78	0.79	0.77	0.73							
DOGE	0.65	0.67	0.66	0.60	0.64						



#### **Crypto News**

ConsenSys to lay off 100 or more employees: Coindesk - The Block

Ondo Finance launches three tokenized U.S. Treasuries and bonds - The Block

Gemini head Winklevoss escalates DCG spat, demands removal of Silbert - The Block

DCG chief Barry Silbert pens letter to shareholders, community reacts - Cointelegraph

Huobi clarifies Korean operations: Two separate entities aiming at same market - Cointelegraph

USDC transfer volume hit 5X USDT's in fallout from FTX collapse - Cointelegraph

Optimism and Arbitrum flip Ethereum in combined transaction volume - Cointelegraph

Voyager and Binance.US deal given initial nod amid national security probe - Cointelegraph



## January 11, 2023

#### **About GSR**

GSR is a global leader in digital asset trading, market making, OTC derivatives, and investments. We operate in a culture of excellence and leverage our first-rate reputation, deep relationships and proprietary trading technology to move swiftly and capitalize on market opportunities.

GSR's experienced team brings together decades of institutional trading expertise, while our industry-leading proprietary technology stack anchors everything we do.

Our main service areas are: market making; proprietary and algorithmic trading; client execution; structured products; risk management solutions; and portfolio investments.

For more information or if we can help with anything, please see gsr.io or contact us at gsr@gsr.io.

Follow GSR for more content: <u>Twitter</u> <u>Telegram</u> <u>LinkedIn</u>

#### **Authors**

Matt Kunke, Junior Strategist <u>Twitter Telegram Linkedin</u>
Brian Rudick, Senior Strategist <u>Twitter Telegram LinkedIn</u>

#### **Required Disclosures**

\*Based on price returns for the following ETFs: VOO, QQQ, EWU, EWG, EWJ, and EWH.

This material is provided by GSR (the "Firm") solely for informational purposes, is intended only for sophisticated, institutional investors and does not constitute an offer or commitment, a solicitation of an offer or commitment, or any advice or recommendation, to enter into or conclude any transaction (whether on the terms shown or otherwise), or to provide investment services in any state or country where such an offer or solicitation or provision would be illegal. The Firm is not and does not act as an advisor or fiduciary in providing this material.

This material is not a research report, and not subject to any of the independence and disclosure standards applicable to research reports prepared pursuant to FINRA or CFTC research rules. This material is not independent of the Firm's proprietary interests, which may conflict with the interests of any counterparty of the Firm. The Firm trades instruments discussed in this material for its own account, may trade contrary to the views expressed in this material, and may have positions in other related instruments.

Information contained herein is based on sources considered to be reliable, but is not guaranteed to be accurate or complete. Any opinions or estimates expressed herein reflect a judgment made by the author(s) as of the date of publication, and are subject to change without notice. Trading and investing in digital assets involves significant risks including price volatility and illiquidity and may not be suitable for all investors. The Firm is not liable whatsoever for any direct or consequential loss arising from the use of this material. Copyright of this material belongs to GSR. Neither this material nor any copy thereof may be taken, reproduced or redistributed, directly or indirectly, without prior written permission of GSR.

**Sources** 

DefiLlama

CoinGecko	Santiment	DefiPulse	WoldCoinIndex.com	Yahoo
CoinMarketCap	Skew	TradingView	Investing.com	Google