

January 13, 2023

	Crypto Leaderboard										
Rank	Name	Ticker	Price	24h	7d	30d	24h Vol \$m	MC \$m	1-Year Chart		
1	Bitcoin	BTC	\$18,955	5%	13%	6%	38,485	365,391	~~~		
2	Ethereum	ETH	\$1,409	2%	13%	8%	8,602	170,041	~~~~~~~~~~~~~~~~~~~~~~~~~~~~~~~~~~~~~~		
3	Tether	USDT	\$1.00	0%	0%	0%	46,821	66,357			
4	BNB	BNB	\$287	2%	12%	7%	272	46,827	mh		
5	USD Coin	USDC	\$1.00	0%	0%	0%	4,062	44,142	www		
6	Ripple	XRP	\$0.37	1%	10%	-4%	1,114	18,821	~~~~~~~~~~~~~~~~~~~~~~~~~~~~~~~~~~~~~~		
7	Binance	BUSD	\$1.00	0%	0%	0%	10,142	16,327	~~~~~~~~~~~~~~~~~~~~~~~~~~~~~~~~~~~~~~		
8	Cardano	ADA	\$0.33	1%	22%	6%	389	11,489	m		
9	Dogecoin	DOGE	\$0.08	3%	11%	-10%	764	10,959	~~~~~~~~~~~~~~~~~~~~~~~~~~~~~~~~~~~~~~		
10	Polygon	MATIC	\$0.90	3%	14%	0%	537	8,090	M		

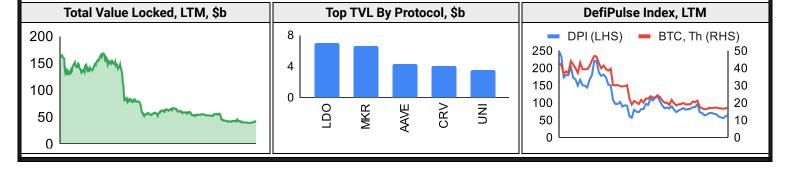
Top & Bottom Performers - Top 100 Tokens

24h		7 Days		30 Days		90 Days		365 Days	
APT	31%	APT	82%	LDO	71%	OKB	76%	TWT	121%
FTM	14%	LDO	45%	BIT	43%	LTC	66%	OKB	15%
FXS	14%	ZIL	44%	APT	43%	TWT	49%	XAUT	4%
XRD	13%	MANA	38%	RPL	31%	LDO	45%	PAXG	4%
FLR	0%	USDP	0%	GMX	-12%	FLOW	-39%	FTM	-90%
XMR	0%	TON	0%	EGLD	-13%	BTSE	-39%	NEAR	-91%
USDP	-1%	LEO	-2%	HT	-19%	SOL	-44%	OSMO	-91%
RPL	-3%	BSV	-2%	TWT	-33%	ETHW	-51%	LUNC	-100%

Category Performance

Category	7d	30d	90d	180d	365d	Ecosystem	7d	30d	90d	180d	365d
Other DeFi	14%	9%	-6%	0%	-66%	Cosmos	17%	12%	9%	4%	-77%
Scaling	18%	7%	5%	3%	-81%	Avalanche	14%	2%	-16%	-23%	-74%
Lending	19%	6%	-32%	-28%	-75%	Polygon	16%	0%	-8%	-18%	-68%
Gaming/Entertaiı	25%	5%	-23%	-37%	-83%	Gnosis Chain	15%	0%	-18%	-27%	-82%
Smart Contract	17%	5%	-15%	-27%	-73%	Tron	8%	-1%	-15%	-15%	-47%
CEXs	14%	3%	-18%	-7%	-47%	Solana	16%	-1%	-38%	-52%	-87%
Currency	9%	2%	-1%	-1%	-62%	Polkadot	13%	-2%	-18%	-20%	-76%
Privacy	9%	-2%	-9%	-19%	-69%	BSC	9%	-9%	-17%	-18%	-63%
IoT/Data/Comp.	13%	-2%	-21%	-33%	-77%	70%			1-Year E	BTC Domir	ance
DEX	13%	-3%	-20%	-34%	-79%	50%					
Meme	11%	-3%	12%	6%	-71%	30%					

DeFi

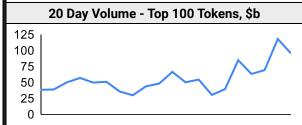




January 13, 2023

Trading Volume

Aggreg	ate Volume	es by Pro		Top Derivatives Exchanges, \$m and bps					Top Spot Exchanges, \$m			
Product	1d	7d	30d	0/I	Exchange	1d Vol	O/I	Mkr	Tkr	Exchange	Score	1d Vol
Spot	27	119	453	n/a	Binance	48,858	31,947	2.0	4.0	Binance	9.9	18,213
Perpetuals	54	228	866	14	Bybit	10,773	3,644	1.0	6.0	Coinbase	8.1	2,246
Futures	0	3	18	0	KuCoin	2,446	1,564	2.0	6.0	Kraken	7.6	790
Options	0	0	0	0	OKX	8,230	541	2.0	5.0	KuCoin	6.9	630

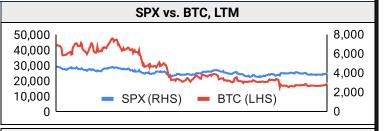


Top Volur	me, 1d, \$m	Top Volume, %20d Avg				
USDT	34,853	NEXO	407%			
BTC	28,455	FXS	360%			
BUSD	9,105	APT	354%			
ETH	8,035	FTM	301%			
USDC	3,431	MANA	271%			

Low Volume,	%20d Avg
BTSE	61%
XAUT	63%
USDD	69%
LEO	82%
GT	85%

Traditional Finance

Global Equity Markets*									
	US	US Grwth	UK	Germany	Japan	HK			
1D	0%	1%	1%	2%	2%	1%			
7D	2%	4%	2%	5%	3%	0%			
90D	8%	4%	20%	33%	15%	22%			
1D 7D 90D 365D	-15%	-26%	-6%	-17%	-16%	-6%			

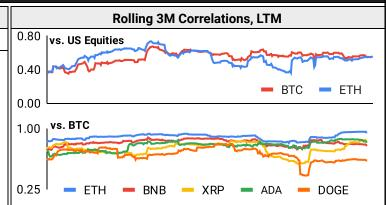


10-Year Treasury Yields									
	US	Brazil	UK	Germany	Japan	HK			
Last	3.45%	12.28%	3.32%	2.12%	0.50%	3.17%			
1d Chg	0.00	-0.04	-0.01	-0.05	-0.01	-0.06			

Commodities & FX										
	WTI	Gas	Gold	USD/EUR	USD/JPY					
Last	78.9	3.56	1,910	0.93	127.9					
1d % Chg	0.6%	-3.8%	0.6%	0.4%	-1.0%					

Correlations

	Intra-Crypto Correlations, LTM										
	BTC	ETH	BNB	XRP	ADA	DOGE					
втс											
ETH	0.90										
BNB	0.82	0.83									
XRP	0.74	0.75	0.74								
BTC ETH BNB XRP ADA DOGE	0.78	0.79	0.77	0.73							
DOGE	0.65	0.67	0.66	0.61	0.65						



Crypto News

SEC charges Gemini and Genesis with unregistered securities offering - The Block

Alameda liquidators get liquidated on Aave as they try to consolidate funds - The Block

FTX allowed by bankruptcy judge to sell LedgerX, other assets - Cointelegraph

Hodinaut creditors reject the restructuring plan, prefer liquidation - Cointelegraph

Crypto.com CEO announces 20% staff cut, 'did not account' for FTX collapse - Cointelegraph

Crypto payments platform Wyre lifts 90% withdrawal cap - Cointelegraph

Crypto exchange WonderFi confirms merger talks with Coinsquare - Cointelegraph

Winklevoss slams SEC charges against Gemini as a 'super lame ... manufactured parking ticket' - Cointelegraph



January 13, 2023

About GSR

GSR is a global leader in digital asset trading, market making, OTC derivatives, and investments. We operate in a culture of excellence and leverage our first-rate reputation, deep relationships and proprietary trading technology to move swiftly and capitalize on market opportunities.

GSR's experienced team brings together decades of institutional trading expertise, while our industry-leading proprietary technology stack anchors everything we do.

Our main service areas are: market making; proprietary and algorithmic trading; client execution; structured products; risk management solutions; and portfolio investments.

For more information or if we can help with anything, please see gsr.io or contact us at gsr@gsr.io.

Follow GSR for more content: <u>Twitter</u> <u>Telegram</u> <u>LinkedIn</u>

Authors

Matt Kunke, Junior Strategist <u>Twitter Telegram Linkedin</u>
Brian Rudick, Senior Strategist <u>Twitter Telegram LinkedIn</u>

Required Disclosures

*Based on price returns for the following ETFs: VOO, QQQ, EWU, EWG, EWJ, and EWH.

This material is provided by GSR (the "Firm") solely for informational purposes, is intended only for sophisticated, institutional investors and does not constitute an offer or commitment, a solicitation of an offer or commitment, or any advice or recommendation, to enter into or conclude any transaction (whether on the terms shown or otherwise), or to provide investment services in any state or country where such an offer or solicitation or provision would be illegal. The Firm is not and does not act as an advisor or fiduciary in providing this material.

This material is not a research report, and not subject to any of the independence and disclosure standards applicable to research reports prepared pursuant to FINRA or CFTC research rules. This material is not independent of the Firm's proprietary interests, which may conflict with the interests of any counterparty of the Firm. The Firm trades instruments discussed in this material for its own account, may trade contrary to the views expressed in this material, and may have positions in other related instruments.

Information contained herein is based on sources considered to be reliable, but is not guaranteed to be accurate or complete. Any opinions or estimates expressed herein reflect a judgment made by the author(s) as of the date of publication, and are subject to change without notice. Trading and investing in digital assets involves significant risks including price volatility and illiquidity and may not be suitable for all investors. The Firm is not liable whatsoever for any direct or consequential loss arising from the use of this material. Copyright of this material belongs to GSR. Neither this material nor any copy thereof may be taken, reproduced or redistributed, directly or indirectly, without prior written permission of GSR.

Sources

		oodices		
CoinGecko	Santiment	DefiPulse	WoldCoinIndex.com	Yahoo
CoinMarketCap	Skew	TradingView	Investing.com	Google
		DefiLlama		
		Dentama		