

January 18, 2023

	Crypto Leaderboard									
Rank	Name	Ticker	Price	24h	7d	30d	24h Vol \$m	MC \$m	1-Year Chart	
1	Bitcoin	ВТС	\$21,549	1%	24%	31%	32,898	415,410	~~~~	
2	Ethereum	ETH	\$1,602	1%	20%	37%	8,779	193,581	~~~~~~~~~~~~~~~~~~~~~~~~~~~~~~~~~~~~~~	
3	Tether	USDT	\$1.00	1%	0%	0%	41,094	66,633	~~~~	
4	USD Coin	USDC	\$1.00	0%	0%	0%	2,992	43,662	W/M	
5	BNB	BNB	\$304	0%	10%	26%	425	40,949	mh	
6	Ripple	XRP	\$0.40	1%	12%	16%	1,240	20,082	~~~~~~~~~~~~~~~~~~~~~~~~~~~~~~~~~~~~~~~	
7	Binance	BUSD	\$1.00	0%	0%	0%	8,893	16,076	~~~~~~~~~~~~~~~~~~~~~~~~~~~~~~~~~~~~~~	
8	Cardano	ADA	\$0.35	0%	10%	40%	302	12,384	m	
9	Dogecoin	DOGE	\$0.09	4%	13%	22%	920	12,037	~~~~~~~~~~~~~~~~~~~~~~~~~~~~~~~~~~~~~~	
10	Polygon	MATIC	\$1.02	-1%	18%	31%	399	9,089	M	

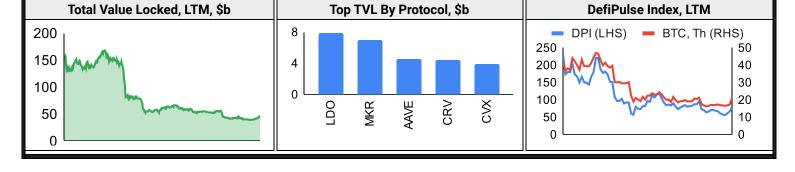
Top & Bottom Performers - Top 100 Tokens

24h		7 Days		30 🛭	30 Days		90 Days		365 Days	
SHIB	17%	MANA	74%	GALA	178%	OKB	108%	TWT	126%	
ENJ	11%	FXS	67%	MANA	130%	LTC	71%	OKB	29%	
HBAR	10%	HNT	64%	LDO	126%	FTM	69%	XAUT	4%	
RPL	9%	CRV	45%	APT	105%	RPL	63%	PAXG	4%	
GRT	-4%	CDAI	0%	USDD	-1%	EGLD	-28%	FTM	-89%	
ZIL	-5%	CUSDC	0%	HT	-2%	MKR	-34%	HNT	-89%	
GALA	-5%	USDD	-1%	CUSDC	-2%	HT	-34%	OSMO	-91%	
FXS	-7%	FLR	-1%	LEO	-8%	ETHW	-34%	LUNC	-100%	

Category Performance

					<u> </u>						1
Category	7d	30d	90d	180d	365d	Ecosystem	7d	30d	90d	180d	365d
Gaming/Entertaiı	29%	63%	0%	-29%	-79%	Solana	39%	53%	-21%	-43%	-83%
Other DeFi	17%	47%	5%	9%	-59%	Cosmos	17%	46%	24%	7%	-73%
Lending	18%	46%	-21%	-22%	-71%	Avalanche	18%	39%	-2%	-15%	-70%
Smart Contract	18%	45%	0%	-25%	-70%	Polygon	19%	39%	4%	-12%	-64%
DEX	27%	45%	-7%	-29%	-74%	Gnosis Chain	18%	37%	-4%	-22%	-78%
Scaling	16%	41%	19%	-3%	-79%	Polkadot	17%	30%	-7%	-17%	-73%
IoT/Data/Comp.	19%	39%	-7%	-26%	-76%	BSC	14%	22%	-7%	-13%	-60%
CEXs	17%	34%	-9%	-7%	-43%	Tron	11%	19%	-10%	-10%	-43%
Meme	21%	28%	34%	6%	-64%	70%			1-Year E	TC Domin	ance
Privacy	13%	25%	1%	-15%	-65%	50%					
Currency	10%	22%	7%	-1%	-59%	30%					

DeFi

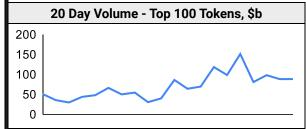




January 18, 2023

Trading Volume

	Aggregat	e Volume	es by Pr	oduct, \$b		Top Deriv	atives Exch	anges, \$ı	n and b	ps	Top Spot	Exchan	ges, \$m
Produc	ct	1d	7d	30d	O/I	Exchange	1d Vol	O/I	Mkr	Tkr	Exchange	Score	1d Vol
Spot		26	218	567	n/a	Binance	41,345	28,208	2.0	4.0	Binance	9.9	16,487
Perpet	uals	52	436	1,110	16	Bybit	10,023	3,541	1.0	6.0	Coinbase	8.1	1,821
Future	s	0	9	22	0	OKX	8,076	571	2.0	5.0	Kraken	7.6	689
Option	ıs	0	0	0	0	KuCoin	2,254	1,568	2.0	6.0	KuCoin	6.9	727



Top Volu	me, 1d, \$m	Top Volume	, %20d Avg
USDT	32,190	RPL	1240%
BTC	24,654	ENJ	401%
BUSD	8,143	SHIB	399%
ETH	7,670	XEC	371%
USDC	3,093	CSPR	310%

Low Volume, %20d Avg							
TWT	65%						
NEXO	70%						
BIT	71%						
ZIL	72%						
APE	80%						

Traditional Finance

	Global Equity Markets*										
	US	US Grwth	UK	Germany	Japan	HK					
1D	0%	0%	0%	0%	1%	-1%					
7D	1%	1%	2%	2%	4%	0%					
90D	9%	5%	22%	34%	18%	23%					
365D	-13%	-24%	-5%	-15%	-13%	-7%					

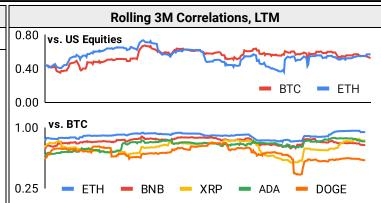
SPX vs. BTC, LTM								
50,000		8,000						
40,000	The Mary Mill	6,000						
30,000		4,000						
20,000		2,000						
10,000 0	SPX (RHS) BTC (LHS)	0						
0		o						

	10-Year Treasury Yields										
US Brazil UK Germany Japan HK						HK					
Last	3.40%	12.52%	3.26%	1.99%	0.42%	3.08%					
1d Chg	-0.13	-0.04	-0.06	-0.10	0.00	-0.06					

	Commodities & FX									
	WTI	Gas Gold USD/EUR USD/JPY								
Last	82.0	3.43	1,925	0.92	127.8					
1d % Chg	1.9%	-4.4%	0.8%	-0.9%	-0.3%					

Correlations

	Intra-Crypto Correlations, LTM									
	втс	ETH	BNB	XRP	ADA	DOGE				
втс										
ETH	0.90									
BNB	0.82	0.83								
XRP	0.74	0.75	0.74							
ADA	0.80	0.81	0.79	0.75						
DOGE	0.65	0.67	0.66	0.61	0.67					



Crypto News

Japanese yen weakens as Bank of Japan makes no changes to yield curve range - CNBC

Polkadot enhances cross-chain abilities between its blockchains - The Block

Ethereum Layer 2 protocol Optimism surpasses Arbitrum in transaction volume - The Block

Bit Mining up 51% after launch of new Litecoin, Dogecoin mining machine - The Block

Pantera and Archetype co-lead \$12.5 million Series A funding round for Obol Labs - The Block

Coinshares sees first inflow of ETH after two months; AUM up most since 2021 - The Block

Digital Currency Group halts dividends in an effort to preserve liquidity - Cointelegraph

Crypto recruitment execs reveal the safest jobs amid layoff season - Cointelegraph



January 18, 2023

About GSR

GSR is a global leader in digital asset trading, market making, OTC derivatives, and investments. We operate in a culture of excellence and leverage our first-rate reputation, deep relationships and proprietary trading technology to move swiftly and capitalize on market opportunities.

GSR's experienced team brings together decades of institutional trading expertise, while our industry-leading proprietary technology stack anchors everything we do.

Our main service areas are: market making; proprietary and algorithmic trading; client execution; structured products; risk management solutions; and portfolio investments.

For more information or if we can help with anything, please see gsr.io or contact us at gsr@gsr.io.

Follow GSR for more content: <u>Twitter</u> <u>Telegram</u> <u>LinkedIn</u>

Authors

Matt Kunke, Junior Strategist <u>Twitter Telegram Linkedin</u>
Brian Rudick, Senior Strategist <u>Twitter Telegram LinkedIn</u>

Required Disclosures

*Based on price returns for the following ETFs: VOO, QQQ, EWU, EWG, EWJ, and EWH.

This material is provided by GSR (the "Firm") solely for informational purposes, is intended only for sophisticated, institutional investors and does not constitute an offer or commitment, a solicitation of an offer or commitment, or any advice or recommendation, to enter into or conclude any transaction (whether on the terms shown or otherwise), or to provide investment services in any state or country where such an offer or solicitation or provision would be illegal. The Firm is not and does not act as an advisor or fiduciary in providing this material.

This material is not a research report, and not subject to any of the independence and disclosure standards applicable to research reports prepared pursuant to FINRA or CFTC research rules. This material is not independent of the Firm's proprietary interests, which may conflict with the interests of any counterparty of the Firm. The Firm trades instruments discussed in this material for its own account, may trade contrary to the views expressed in this material, and may have positions in other related instruments.

Information contained herein is based on sources considered to be reliable, but is not guaranteed to be accurate or complete. Any opinions or estimates expressed herein reflect a judgment made by the author(s) as of the date of publication, and are subject to change without notice. Trading and investing in digital assets involves significant risks including price volatility and illiquidity and may not be suitable for all investors. The Firm is not liable whatsoever for any direct or consequential loss arising from the use of this material. Copyright of this material belongs to GSR. Neither this material nor any copy thereof may be taken, reproduced or redistributed, directly or indirectly, without prior written permission of GSR.

Sources

CoinGecko	Santiment	DefiPulse	WoldCoinIndex.com	Yahoo
CoinMarketCap	Skew	TradingView	Investing.com	Google
		DefiLlama		