

January 5, 2023

	Crypto Leaderboard								
Rank	Name	Ticker	Price	24h	7d	30d	24h Vol \$m	MC \$m	1-Year Chart
1	Bitcoin	ВТС	\$16,807	0%	2%	-1%	17,891	323,530	~~~~
2	Ethereum	ETH	\$1,249	0%	5%	-2%	5,256	150,588	~~~~~~~~~~~~~~~~~~~~~~~~~~~~~~~~~~~~~~
3	Tether	USDT	\$1.00	0%	0%	0%	23,135	66,232	
4	USD Coin	USDC	\$1.00	0%	0%	0%	2,204	44,254	~~~~~~~~~~~~~~~~~~~~~~~~~~~~~~~~~~~~~~
5	BNB	BNB	\$256	0%	5%	-12%	379	41,845	mh
6	Ripple	XRP	\$0.34	-2%	-4%	-13%	876	17,215	~~~~~~~~~~~~~~~~~~~~~~~~~~~~~~~~~~~~~~
7	Binance	BUSD	\$1.00	0%	0%	0%	5,583	16,619	~~~~~~~~~~~~~~~~~~~~~~~~~~~~~~~~~~~~~~
8	Dogecoin	DOGE	\$0.07	1%	4%	-28%	553	10,023	~~~~~~~~~~~~~~~~~~~~~~~~~~~~~~~~~~~~~~
9	Cardano	ADA	\$0.27	1%	7%	-16%	234	9,345	~~~
10	Polygon	MATIC	\$0.79	-1%	2%	-14%	253	7,125	m

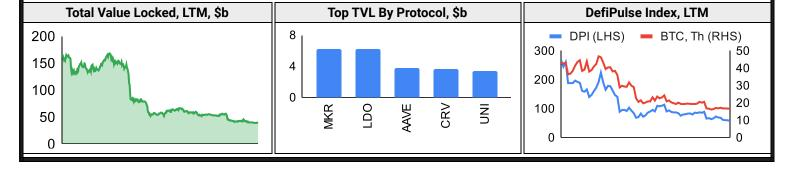
Top & Bottom Performers - Top 100 Tokens

24h		7 Days		30 Days		90 Days		365 Days	
XEC	8%	BIT	47%	BIT	34%	OKB	72%	TWT	117%
CHZ	7%	LDO	45%	LDO	29%	TWT	49%	OKB	2%
ETHW	5%	SOL	35%	OKB	28%	LTC	41%	CDAI	2%
SHIB	4%	ETC	22%	XDC	17%	DOGE	16%	XAUT	1%
MINA	-4%	XDC	-4%	HT	-30%	NEAR	-57%	FLOW	-92%
OKB	-4%	XRP	-4%	CHZ	-31%	FLOW	-58%	AXS	-92%
APT	-6%	HBAR	-6%	FLOW	-36%	SOL	-60%	FTM	-93%
HT	-11%	HT	-11%	TWT	-40%	ETHW	-60%	LUNC	-100%

Category Performance

Category	7d	30d	90d	180d	365d	Ecosystem	7d	30d	90d	180d	365d
Currency	5%	-7%	-16%	-12%	-67%	Tron	1%	-5%	-16%	-23%	-53%
Privacy	3%	-9%	-21%	-25%	-71%	Cosmos	3%	-7%	-17%	-19%	-82%
Other DeFi	11%	-10%	-27%	-1%	-74%	Polkadot	2%	-17%	-27%	-33%	-80%
CEXs	2%	-10%	-18%	-15%	-50%	Avalanche	4%	-17%	-33%	-34%	-79%
Scaling	5%	-13%	-25%	-14%	-84%	Gnosis Chain	4%	-17%	-33%	-36%	-86%
Smart Contract	8%	-15%	-35%	-38%	-78%	Polygon	4%	-18%	-26%	-28%	-73%
IoT/Data/Comp.	3%	-15%	-35%	-43%	-81%	BSC	5%	-22%	-29%	-28%	-66%
Lending	5%	-16%	-45%	-40%	-82%	Solana	8%	-24%	-52%	-59%	-89%
Meme	1%	-17%	-3%	-11%	-74%	70% _I			1-Year E	BTC Domin	ance
DEX	6%	-19%	-34%	-43%	-83%	50%					
Gaming/Entertaiı	6%	-25%	-47%	-52%	-87%	30%					

DeFi

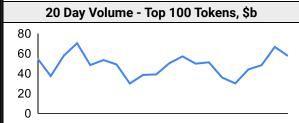




January 5, 2023

Trading Volume

Aggregate Volumes by Product, \$b					Top Derivatives Exchanges, \$m and bps					Top Spot Exchanges, \$m		
Product	1d	7d	30d	O/I	Exchange	1d Vol	O/I	Mkr	Tkr	Exchange	Score	1d Vol
Spot	14	78	401	n/a	Binance	24,703	34,238	2.0	4.0	Binance	9.9	8,993
Perpetuals	28	147	734	12	окх	7,830	496	2.0	5.0	Coinbase	8.1	1,156
Futures	0	4	17	0	Bybit	5,294	3,422	1.0	6.0	Kraken	7.6	462
Options					KuCoin	1,320	1,553	2.0	6.0	KuCoin	6.7	306



%20d Avg
709%
350%
294%
277%
274%
6

Low Volume	e, %20d Avg
GT	28%
STETH	46%
TWT	47%
FRAX	52%
WBTC	61%

Traditional Finance

		Globa	al Equity	Markets*		
	US	US Grwth	UK	Germany	Japan	HK
1D	-1%	-1%	0%	0%	-1%	-1%
7D	-1%	-1%	1%	3%	-3%	3%
90D	5%	-2%	16%	29%	7%	17%
365D	-19%	-32%	-8%	-22%	-21%	-5%

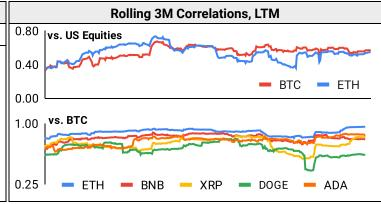


	10-Year Treasury Yields								
	US	Brazil	UK	Germany	Japan	HK			
Last	3.75%	13.24%	3.58%	2.33%	0.42%	3.54%			
1d Chg	0.04	-0.04	0.09	0.05	0.00	-0.07			

	Commodities & FX									
	WTI Gas Gold USD/EUR USD/JPY									
Last	72.8	3.82	1,840	0.95	133.7					
1d % Chg	-0.1%	-8.5%	-1.0%	0.4%	0.8%					

Correlations

	Intra-Crypto Correlations, LTM									
	втс	ETH	BNB	XRP	DOGE	ADA				
втс										
ETH	0.90									
BNB	0.82	0.83								
XRP	0.74	0.75	0.74							
DOGE	0.65	0.67	0.66	0.61						
ADA	0.78	0.79	0.77	0.74	0.64					



Crypto News

Crypto Broker Genesis' CEO Tells Clients It Needs More Time to Sort Out Finances - CoinDesk

LG Electronics' latest partnership seeks to bring interoperable metaverse platforms to TVs - Cointelegraph

Mango Markets exploiter issued order of detention - The Block

Animoca halves fundraising target for web3 fund to \$1 billion: Bloomberg - The Block

Regulators say not so fast to Binance US acquisition of Voyager Digital - The Block

DOJ seizing millions in Robinhood shares linked to FTX, lawyer says - The Block

Coinbase shares jump over 12% following settlement with New York regulator - The Block

Crypto asset funds saw inflows plummet 95% last year to just \$433 million - The Block



January 5, 2023

About GSR

GSR is a global leader in digital asset trading, market making, OTC derivatives, and investments. We operate in a culture of excellence and leverage our first-rate reputation, deep relationships and proprietary trading technology to move swiftly and capitalize on market opportunities.

GSR's experienced team brings together decades of institutional trading expertise, while our industry-leading proprietary technology stack anchors everything we do.

Our main service areas are: market making; proprietary and algorithmic trading; client execution; structured products; risk management solutions; and portfolio investments.

For more information or if we can help with anything, please see gsr.io or contact us at gsr@gsr.io.

Follow GSR for more content: <u>Twitter</u> <u>Telegram</u> <u>LinkedIn</u>

Authors

Matt Kunke, Junior Strategist <u>Twitter Telegram Linkedin</u>
Brian Rudick, Senior Strategist <u>Twitter Telegram LinkedIn</u>

Required Disclosures

*Based on price returns for the following ETFs: VOO, QQQ, EWU, EWG, EWJ, and EWH.

This material is provided by GSR (the "Firm") solely for informational purposes, is intended only for sophisticated, institutional investors and does not constitute an offer or commitment, a solicitation of an offer or commitment, or any advice or recommendation, to enter into or conclude any transaction (whether on the terms shown or otherwise), or to provide investment services in any state or country where such an offer or solicitation or provision would be illegal. The Firm is not and does not act as an advisor or fiduciary in providing this material.

This material is not a research report, and not subject to any of the independence and disclosure standards applicable to research reports prepared pursuant to FINRA or CFTC research rules. This material is not independent of the Firm's proprietary interests, which may conflict with the interests of any counterparty of the Firm. The Firm trades instruments discussed in this material for its own account, may trade contrary to the views expressed in this material, and may have positions in other related instruments.

Information contained herein is based on sources considered to be reliable, but is not guaranteed to be accurate or complete. Any opinions or estimates expressed herein reflect a judgment made by the author(s) as of the date of publication, and are subject to change without notice. Trading and investing in digital assets involves significant risks including price volatility and illiquidity and may not be suitable for all investors. The Firm is not liable whatsoever for any direct or consequential loss arising from the use of this material. Copyright of this material belongs to GSR. Neither this material nor any copy thereof may be taken, reproduced or redistributed, directly or indirectly, without prior written permission of GSR.

		Sources		
CoinGecko	Santiment	DefiPulse	WoldCoinIndex.com	Yahoo
CoinMarketCap	Skew	TradingView DefiLlama	Investing.com	Google