

January 6, 2023

Crypto Leaderboard									
Rank	Name	Ticker	Price	24h	7d	30d	24h Vol \$m	MC \$m	1-Year Chart
1	Bitcoin	ВТС	\$16,780	0%	1%	0%	16,403	322,916	~~~~
2	Ethereum	ETH	\$1,251	0%	4%	1%	4,270	150,806	~~~~~~~~~~~~~~~~~~~~~~~~~~~~~~~~~~~~~~
3	Tether	USDT	\$1.00	0%	0%	0%	22,669	66,274	~~~~
4	USD Coin	USDC	\$1.00	0%	0%	0%	3,088	43,924	~~~~~~~~~~~~~~~~~~~~~~~~~~~~~~~~~~~~~~
5	BNB	BNB	\$257	0%	4%	-10%	425	41,880	mh
6	Ripple	XRP	\$0.34	-1%	-2%	-12%	762	17,040	~~~~~~~~~~~~~~~~~~~~~~~~~~~~~~~~~~~~~~
7	Binance	BUSD	\$1.00	0%	0%	0%	5,063	16,692	~~~~~~~~~~~~~~~~~~~~~~~~~~~~~~~~~~~~~~
8	Dogecoin	DOGE	\$0.07	-2%	0%	-26%	423	9,769	~~~
9	Cardano	ADA	\$0.27	2%	11%	-13%	290	9,500	~~~
10	Polygon	MATIC	\$0.78	-2%	0%	-13%	210	6,990	\\\

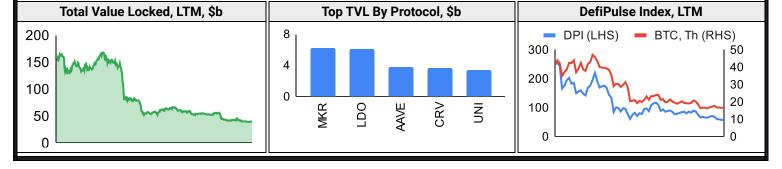
Top & Bottom Performers - Top 100 Tokens

24h		7 Days		30 Г	ays	90 D	90 Days		365 Days	
NEXO	3%	LDO	37%	BIT	41%	OKB	69%	TWT	124%	
BIT	3%	SOL	36%	LDO	31%	TWT	53%	PAXG	2%	
ADA	2%	BIT	26%	OKB	28%	LTC	41%	XAUT	2%	
TWT	2%	NEAR	16%	XDC	21%	DOGE	15%	CDAI	2%	
LDO	-4%	HBAR	-5%	SAND	-29%	NEAR	-57%	FLOW	-92%	
CHZ	-4%	ICP	-5%	CHZ	-30%	FLOW	-60%	SAND	-92%	
QNT	-4%	TRX	-6%	FLOW	-34%	ETHW	-60%	FTM	-93%	
TRX	-7%	HT	-11%	TWT	-42%	SOL	-60%	LUNC	-100%	

Category Performance

Category	7d	30d	90d	180d	365d	Ecosystem	7d	30d	90d	180d	365d
Currency	4%	-6%	-17%	-9%	-67%	Cosmos	4%	-7%	-18%	-17%	-82%
Privacy	2%	-7%	-22%	-24%	-71%	Tron	-4%	-9%	-19%	-24%	-56%
Other DeFi	10%	-7%	-26%	0%	-74%	Polkadot	3%	-14%	-27%	-30%	-80%
CEXs	3%	-8%	-17%	-14%	-51%	Avalanche	4%	-15%	-33%	-32%	-79%
Scaling	5%	-11%	-25%	-10%	-84%	Gnosis Chain	3%	-15%	-34%	-35%	-86%
IoT/Data/Comp.	3%	-13%	-36%	-42%	-82%	Polygon	3%	-15%	-27%	-26%	-73%
Smart Contract	6%	-13%	-35%	-37%	-78%	BSC	5%	-20%	-30%	-26%	-66%
Lending	7%	-15%	-44%	-35%	-81%	Solana	9%	-22%	-53%	-59%	-89%
Meme	1%	-16%	-4%	-9%	-75%	70%			1-Year E	BTC Domir	ance
DEX	4%	-17%	-34%	-41%	-83%	50%					
Gaming/Entertaiı	6%	-23%	-47%	-51%	-88%	30%					

DeFi

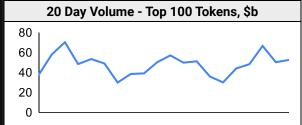




January 6, 2023

Trading Volume

Aggregate Volumes by Product, \$b					Top Derivatives Exchanges, \$m and bps					Top Spot Exchanges, \$m		
Product	1d	7d	30d	0/I	Exchange	1d Vol	O/I	Mkr	Tkr	Exchange	Score	1d Vol
Spot	12	79	396	n/a	Binance	20,669	34,242	2.0	4.0	Binance	9.9	8,025
Perpetuals	24	155	730	12	окх	7,846	493	2.0	5.0	Coinbase	8.1	955
Futures	0	3	16	0	Bybit	4,560	3,352	1.0	6.0	Kraken	7.6	433
Options					KuCoin	1,091	1,573	2.0	6.0	KuCoin	6.6	271

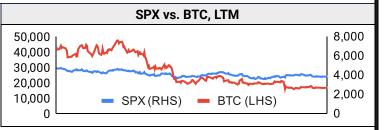


Top Volur	ne, 1d, \$m	Top Volume, %20d Avg				
USDT	20,274	TRX	350%			
BTC	14,894	USDD	248%			
BUSD	4,686	BTSE	228%			
ETH	4,048	HT	202%			
USDC	2,040	ETC	185%			

Low Volume	e, %20d Avg
GT	25%
STETH	27%
WBTC	48%
FXS	60%
TWT	64%

Traditional Finance

	Global Equity Markets*									
	US USGrwth UK Germany Japan HK									
1D	-1%	-2%	0%	-1%	-1%	-1%				
7D	-1%	-2%	1%	4%	-2%	5%				
90D	5%	-2%	17%	28%	8%	19%				
365D	-19%	-32%	-8%	-22%	-20%	-5%				

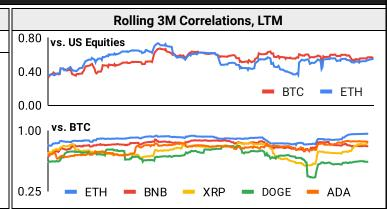


	10-Year Treasury Yields										
	US Brazil UK Germany Japan HK										
Last	3.69%	12.99%	3.57%	2.27%	0.50%	3.52%					
1d Chg	-0.03										

Commodities & FX											
	WTI Gas Gold USD/EUR USD/JPY										
Last	75.1	3.70	1,851	0.95	133.7						
1d % Chg	1d % Chg 2.0% -0.6% 0.6% -0.1% 0.2%										

Correlations

	Intra-Crypto Correlations, LTM										
	втс	ETH	BNB	XRP	DOGE	ADA					
втс											
ETH	0.90										
BNB	0.82	0.83									
XRP	0.74	0.75	0.74								
DOGE	0.65	0.67	0.66	0.61							
ADA	0.78	0.79	0.77	0.74	0.64						



Crypto News

Genesis Parent Company DCG Shutters Its Wealth Management Division - The Information

<u>Huobi confirms 20% layoffs, denies insolvency rumors - Cointelegraph</u>

New York State sues former Celsius CEO over alleged cryptocurrency fraud - Engadget

Mt. Gox repayments timeline pushed back by two months - The Block

Bankman-Fried tells FTX debtors to leave his Robinhood shares alone - The Block

SEC probes FTX investors on due diligence procedures: Reuters - The Block

Nexo says Vauld CEO doesn't have 'best interest' of creditors in mind - The Block

Three Arrows Capital founders subpoenaed by tweet - The Block



January 6, 2023

About GSR

GSR is a global leader in digital asset trading, market making, OTC derivatives, and investments. We operate in a culture of excellence and leverage our first-rate reputation, deep relationships and proprietary trading technology to move swiftly and capitalize on market opportunities.

GSR's experienced team brings together decades of institutional trading expertise, while our industry-leading proprietary technology stack anchors everything we do.

Our main service areas are: market making; proprietary and algorithmic trading; client execution; structured products; risk management solutions; and portfolio investments.

For more information or if we can help with anything, please see gsr.io or contact us at gsr@gsr.io.

Follow GSR for more content: <u>Twitter</u> <u>Telegram</u> <u>LinkedIn</u>

Authors

Matt Kunke, Junior Strategist <u>Twitter Telegram Linkedin</u>
Brian Rudick, Senior Strategist <u>Twitter Telegram LinkedIn</u>

Required Disclosures

*Based on price returns for the following ETFs: VOO, QQQ, EWU, EWG, EWJ, and EWH.

This material is provided by GSR (the "Firm") solely for informational purposes, is intended only for sophisticated, institutional investors and does not constitute an offer or commitment, a solicitation of an offer or commitment, or any advice or recommendation, to enter into or conclude any transaction (whether on the terms shown or otherwise), or to provide investment services in any state or country where such an offer or solicitation or provision would be illegal. The Firm is not and does not act as an advisor or fiduciary in providing this material.

This material is not a research report, and not subject to any of the independence and disclosure standards applicable to research reports prepared pursuant to FINRA or CFTC research rules. This material is not independent of the Firm's proprietary interests, which may conflict with the interests of any counterparty of the Firm. The Firm trades instruments discussed in this material for its own account, may trade contrary to the views expressed in this material, and may have positions in other related instruments.

Information contained herein is based on sources considered to be reliable, but is not guaranteed to be accurate or complete. Any opinions or estimates expressed herein reflect a judgment made by the author(s) as of the date of publication, and are subject to change without notice. Trading and investing in digital assets involves significant risks including price volatility and illiquidity and may not be suitable for all investors. The Firm is not liable whatsoever for any direct or consequential loss arising from the use of this material. Copyright of this material belongs to GSR. Neither this material nor any copy thereof may be taken, reproduced or redistributed, directly or indirectly, without prior written permission of GSR.

		Sources		
CoinGecko	Santiment	DefiPulse	WoldCoinIndex.com	Yahoo
CoinMarketCap	Skew	TradingView DefiLlama	Investing.com	Google