

February 14, 2023

	Crypto Leaderboard										
Rank	Name	Ticker	Price	24h	7d	30d	24h Vol \$m	MC \$m	1-Year Chart		
1	Bitcoin	BTC	\$21,644	0%	-5%	4%	35,002	417,946	~~~~		
2	Ethereum	ETH	\$1,506	2%	-7%	-3%	9,937	181,651	~~~~~		
3	Tether	USDT	\$1.00	0%	0%	0%	49,011	69,191	~~~~		
4	BNB	BNB	\$293	1%	-10%	-3%	1,034	46,391	~~~~~		
5	USD Coin	USDC	\$1.00	0%	0%	0%	3,644	41,007	11 Mm		
6	XRP	XRP	\$0.37	0%	-6%	-4%	1,153	18,782	~~~~~		
7	Binance	BUSD	\$1.00	0%	0%	0%	11,163	15,582	~~~~~~~~~~~~~~~~~~~~~~~~~~~~~~~~~~~~~~		
8	Cardano	ADA	\$0.36	2%	-6%	3%	302	12,597	when the same of t		
9	Dogecoin	DOGE	\$0.08	0%	-9%	-5%	523	11,298	~~~~~		
10	Polygon	MATIC	\$1.18	1%	-1%	20%	619	10,601	~~~		

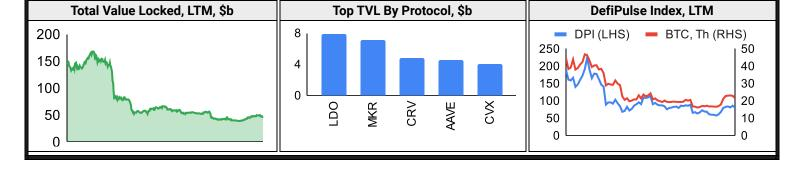
Top & Bottom Performers - Top 100 Tokens

24h		7 Days		30 Days		90 Days		365 Days	
BGB	24%	BGB	87%	BABYDOGE	266%	AGIX	878%	BGB	261%
GMX	15%	HBAR	27%	RNDR	182%	BABYDOGE	250%	AGIX	232%
AGIX	15%	BABYDOGE	25%	AGIX	136%	RNDR	234%	TWT	162%
RNDR	11%	GRT	21%	BGB	109%	APT	209%	OKB	94%
OKT	-3%	SNX	-16%	CHZ	-9%	OSMO	-15%	CRO	-84%
ZIL	-3%	OKT	-16%	MANA	-9%	FLOW	-17%	FLOW	-86%
BABYDOGE	-4%	FXS	-19%	XMR	-11%	TWT	-34%	OSMO	-88%
FXS	-5%	OP	-22%	BSV	-11%	CHZ	-44%	LUNC	-100%

Category Performance

Category	7d	30d	90d	180d	365d	Ecosystem	7d	30d	90d	180d	365d
Meme	-9%	82%	101%	49%	-37%	Cosmos	-12%	25%	76%	27%	-56%
Scaling	-4%	41%	73%	12%	-63%	Gnosis Chain	-13%	20%	40%	-16%	-68%
Other DeFi	-11%	14%	45%	-1%	-42%	BSC	-10%	19%	24%	-7%	-45%
DEX	-13%	12%	25%	-20%	-64%	Solana	-13%	16%	50%	-33%	-75%
IoT/Data/Comp.	-14%	10%	23%	-25%	-67%	Polkadot	-10%	16%	32%	-9%	-61%
Smart Contract	-12%	6%	32%	-26%	-63%	Polygon	-13%	15%	36%	-5%	-51%
Currency	-9%	1%	22%	-5%	-53%	Avalanche	-13%	8%	26%	-19%	-61%
Lending	-13%	1%	9%	-38%	-69%	Tron	-7%	6%	25%	-9%	-36%
Gaming/Entertaiı	-20%	0%	24%	-35%	-75%	70%			1-Year l	BTC Domin	ance
CEXs	-10%	0%	16%	-14%	-38%	50%					
Privacy	-8%	0%	26%	-20%	-59%	30%					

DeFi

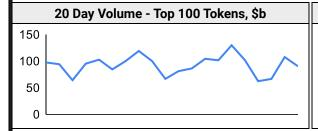




February 14, 2023

Trading Volume

Aggrega	ate Volum	es by Pr	oduct, \$b	Top Derivatives Exchanges, \$m and bps					Top Spot Exchanges, \$m			
Product	1d	7d	30d	0/I	Exchange	1d Vol	O/I	Mkr	Tkr	Exchange	Score	1d Vol
Spot	24	175	771	n/a	Binance	39,877	26,556	2.0	4.0	Binance	9.9	17,306
Perpetuals	52	343	1,530	10	Bybit	8,834	3,577	1.0	6.0	Kraken	7.9	1,055
Futures	0	4	16	1	окх	9,712	2,763	2.0	5.0	Coinbase	7.7	1,223
Options*	1	6	25	n/a	KuCoin	1,880	1,489	2.0	6.0	KuCoin	6.9	766

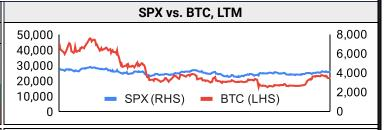


0d Avg
277%
248%
245%
212%
208%
2

Low Volume,	%20d Avg
XEC	18%
LEO	34%
NEO	45%
THETA	51%
MANA	51%

Traditional Finance

	Global Equity Markets*									
	US	US Grwth	UK	Germany	Japan	HK				
1D 7D 90D 365D	1%	2%	1%	1%	0%	0%				
7D	-1%	-2%	2%	0%	0%	0%				
90D	4%	7%	9%	13%	7%	10%				
365D	-6%	-12%	-4%	-10%	-9%	-11%				

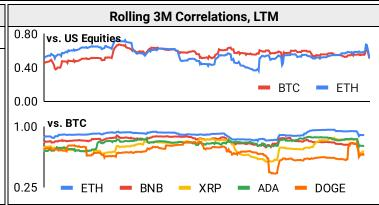


	10-Year Treasury Yields									
	US Brazil UK Germany Japan HK									
Last	3.72%	13.39%	3.54%	2.42%	0.50%	3.52%				
1d Chg	0.00	-0.04	0.14	0.05	0.00	-0.06				

Commodities & FX											
	WTI Gas Gold USD/EUR USD/JPY										
Last	77.8	2.53	1,858	0.93	133.0						
1d % Chg	1d % Chg -2.9% 5.0% -0.3% 0.0% 0.4%										

Correlations

	Intra-Crypto Correlations, LTM										
	втс	BTC ETH BNB XRP ADA DOGE									
втс											
ETH	0.89										
BNB	0.82	0.83									
XRP	0.75	0.76	0.75								
ADA	0.80	0.81	0.80	0.76							
DOGE	0.65	0.67	0.65	0.61	0.66						



Crypto News

Former Jump Trading developers raise \$19 million to build Monad blockchain - The Block

Out of the Ordinal-ry: Bitcoin average block size hits all-time high - Cointelegraph

OFAC-compliant blocks on Ethereum hit three-month low of 47% - Cointelegraph

Binance withdrawals and BUSD redemptions surge post Paxos crackdown - Cointelegraph

CFTC and SEC cases against SBF deferred until after criminal trial - Cointelegraph

Iris Energy to nearly triple hash rate with estimated 44,000 new BTC miners - Cointelegraph

Paxos 'categorically disagrees' with the SEC that BUSD is a security - Cointelegraph

Circle blew the whistle on Binance reserves to NYDFS: Report - Cointelegraph



February 14, 2023

About GSR

GSR is a global leader in digital asset trading, market making, OTC derivatives, and investments. We operate in a culture of excellence and leverage our first-rate reputation, deep relationships and proprietary trading technology to move swiftly and capitalize on market opportunities.

GSR's experienced team brings together decades of institutional trading expertise, while our industry-leading proprietary technology stack anchors everything we do.

Our main service areas are: market making; proprietary and algorithmic trading; client execution; structured products; risk management solutions; and portfolio investments.

For more information or if we can help with anything, please see gsr.io or contact us at gsr@gsr.io.

Follow GSR for more content:	<u>lwitter lelegram Linkedin</u>
	Authors
Matt Kunke, Junior Strategist Brian Rudick, Senior Strategist	Twitter Telegram Linkedin Twitter Telegram LinkedIn

Required Disclosures

*Options volume is based on Deribit's volume in BTC/ETH/SOL and converted to \$ volume based on current prices. Market returns are based on price returns for the following ETFs: VOO, QQQ, EWU, EWG, EWJ, and EWH.

This material is provided by GSR (the "Firm") solely for informational purposes, is intended only for sophisticated, institutional investors and does not constitute an offer or commitment, a solicitation of an offer or commitment, or any advice or recommendation, to enter into or conclude any transaction (whether on the terms shown or otherwise), or to provide investment services in any state or country where such an offer or solicitation or provision would be illegal. The Firm is not and does not act as an advisor or fiduciary in providing this material.

This material is not a research report, and not subject to any of the independence and disclosure standards applicable to research reports prepared pursuant to FINRA or CFTC research rules. This material is not independent of the Firm's proprietary interests, which may conflict with the interests of any counterparty of the Firm. The Firm trades instruments discussed in this material for its own account, may trade contrary to the views expressed in this material, and may have positions in other related instruments.

Information contained herein is based on sources considered to be reliable, but is not guaranteed to be accurate or complete. Any opinions or estimates expressed herein reflect a judgment made by the author(s) as of the date of publication, and are subject to change without notice. Trading and investing in digital assets involves significant risks including price volatility and illiquidity and may not be suitable for all investors. The Firm is not liable whatsoever for any direct or consequential loss arising from the use of this material. Copyright of this material belongs to GSR. Neither this material nor any copy thereof may be taken, reproduced or redistributed, directly or indirectly, without prior written permission of GSR.

		Sources		
CoinGecko	Santiment	DefiPulse	WoldCoinIndex.com	Yahoo
CoinMarketCap	Deribit	TradingView	Investing.com	Google
		DefiLlama		