

# February 24, 2023

	Crypto Leaderboard								
Rank	Name	Ticker	Price	24h	7d	30d	24h Vol \$m	MC \$m	1-Year Chart
1	Bitcoin	BTC	\$23,775	-1%	0%	3%	32,595	458,860	~~~~
2	Ethereum	ETH	\$1,636	-2%	-1%	2%	7,885	196,901	~~~~
3	Tether	USDT	\$1.00	0%	-1%	0%	44,146	70,729	7
4	BNB	BNB	\$308	0%	1%	1%	679	48,711	~h~~~
5	USD Coin	USDC	\$1.00	0%	-1%	0%	7,804	42,458	Mmmm
6	XRP	XRP	\$0.39	-1%	0%	-7%	914	19,664	~~~~
7	Cardano	ADA	\$0.38	-2%	-2%	2%	262	13,371	~~~
8	OKB	OKB	\$50.4	-2%	6%	38%	45	12,408	
9	Polygon	MATIC	\$1.32	-4%	-4%	33%	467	11,894	~~~~
10	Dogecoin	DOGE	\$0.08	-2%	-2%	-3%	349	11,544	~~~~

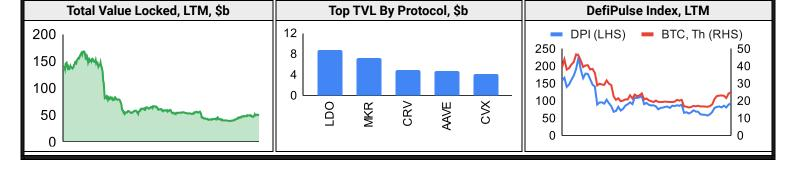
### Top & Bottom Performers - Top 100 Tokens

24h		7 Days		30 Days		90 Days		365 Days	
OKT	11%	STX	130%	CFX	761%	AGIX	908%	AGIX	352%
AGIX	8%	CFX	95%	FLOKI	337%	CFX	902%	TWT	207%
HT	3%	OKT	43%	WEMIX	283%	WEMIX	499%	BGB	201%
GT	3%	FIL	43%	STX	164%	FLOKI	463%	OKB	199%
XTZ	-8%	APT	-10%	AXS	-12%	LEO	-15%	AXS	-79%
NEO	-9%	IMX	-11%	XMR	-12%	CHZ	-19%	CRO	-79%
LDO	-9%	FLOKI	-12%	QNT	-14%	HT	-22%	OSMO	-88%
STX	-15%	BGB	-15%	APT	-28%	TWT	-30%	LUNC	-100%

#### **Category Performance**

outegory i errormance											
Category	7d	30d	90d	180d	365d	Ecosystem	7d	30d	90d	180d	365d
Meme	-9%	103%	143%	128%	-13%	Gnosis Chain	8%	33%	66%	24%	-53%
Scaling	-3%	32%	97%	53%	-46%	Polkadot	4%	22%	47%	23%	-41%
Other DeFi	2%	17%	74%	40%	-17%	Cosmos	-1%	21%	88%	64%	-41%
IoT/Data/Comp.	-2%	16%	37%	2%	-58%	Polygon	2%	21%	50%	28%	-34%
DEX	-1%	15%	39%	5%	-51%	Solana	2%	20%	55%	-10%	-65%
Smart Contract	0%	13%	48%	1%	-52%	BSC	0%	19%	33%	18%	-29%
CEXs	0%	8%	27%	14%	-17%	Tron	3%	16%	32%	16%	-19%
Privacy	-1%	6%	32%	0%	-47%	Avalanche	3%	14%	41%	8%	-49%
Gaming/Entertaiı	1%	5%	45%	-10%	-62%	70%			1-Year E	BTC Domin	ance
Currency	-1%	4%	21%	17%	-41%	50%					
Lending	-2%	-1%	15%	-22%	-63%	30%					

#### DeFi

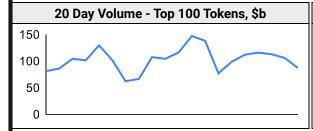




## February 24, 2023

#### **Trading Volume**

Aggregate Volumes by Product, \$b					Top Derivatives Exchanges, \$m and bps				Top Spot Exchanges, \$m			
Product	1d	7d	30d	0/I	Exchange	1d Vol	O/I	Mkr	Tkr	Exchange	Score	1d Vol
Spot	26	235	856	n/a	Binance	40,691	33,859	2.0	4.0	Binance	9.9	17,389
Perpetuals	44	447	1,680	12	Bybit	7,919	4,051	1.0	6.0	Coinbase	7.7	1,218
Futures	0	6	13	1	окх	9,703	3,000	2.0	5.0	Kraken	7.6	793
Options*	1	6	29	n/a	KuCoin	1,682	1,637	2.0	6.0	KuCoin	6.7	633



Top Volu	me, 1d, \$m	Top Volume	, %20d Avg
USDT	33,991	OP	219%
BTC	24,011	SNX	166%
ETH	7,485	STX	157%
BUSD	7,051	ENJ	142%
USDC	3,572	MIOTA	134%

Low Volume,	, %20d Avg
RPL	37%
FRAX	37%
GRT	37%
HBAR	41%
MINA	42%

#### **Traditional Finance**

Global Equity Markets*							
	US	US Grwth	UK	Germany	Japan	HK	
1D	1%	1%	0%	1%	1%	-1%	
7D	-2%	-1%	-1%	-1%	-1%	-2%	
90D	1%	5%	6%	12%	2%	8%	
365D	-7%	-13%	-1%	-5%	-9%	-12%	

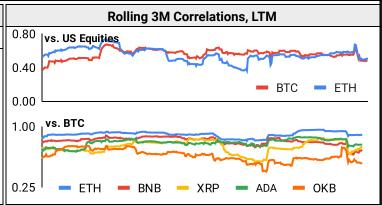
E0.000	
	8,000
	6,000
30,000 20,000	4,000
	2,000
	0

10-Year Treasury Yields							
	US Brazil UK Germany Japan HK						
Last	3.94%	13.26%	3.71%	2.56%	0.50%	3.75%	
1d Chg	0.06	-0.05	0.12	0.09	0.00	-0.07	

Commodities & FX							
WTI Gas Gold USD/EUR USD/JPY							
Last	74.2	2.47	1,816	0.95	136.3		
1d % Chg	-1.6%	1.4%	-0.6%	0.5%	1.2%		

#### **Correlations**

	Intra-Crypto Correlations, LTM									
	втс	ETH	BNB	XRP	ADA	OKB				
втс										
ETH	0.89									
BNB	0.82	0.83								
XRP	0.74	0.76	0.75							
ADA	0.80	0.81	0.79	0.76						
ОКВ	0.61	0.61	0.62	0.55	0.59					



#### **Crypto News**

Montana Senate Passes Bill Protecting Crypto Miners - CoinDesk

<u>Dapper Labs said to lay off 20% more of its full-time employees - The Block</u>

OP token pops 7% following Coinbase Layer 2 announcement - The Block

Sam Bankman-Fried faces new criminal charges including conspiracy to commit bank fraud - The Block

Emojis count as financial advice and have legal consequences, judge rules - Cointelegraph

Aussies revealed as prime targets of Israel crypto scam syndicate - Cointelegraph

Coinbase new blockchain seen as 'massive confidence vote' for Ethereum - Cointelegraph

US Federal Reserve denies Custodia Bank's request for Fed supervision - Cointelegraph



### February 24, 2023

#### **About GSR**

GSR is a global leader in digital asset trading, market making, OTC derivatives, and investments. We operate in a culture of excellence and leverage our first-rate reputation, deep relationships and proprietary trading technology to move swiftly and capitalize on market opportunities.

GSR's experienced team brings together decades of institutional trading expertise, while our industry-leading proprietary technology stack anchors everything we do.

Our main service areas are: market making; proprietary and algorithmic trading; client execution; structured products; risk management solutions; and portfolio investments.

For more information or if we can help with anything, please see gsr.io or contact us at gsr@gsr.io.

Follow GSR for more content:	<u>Twitter Telegram LinkedIn</u>
	Authors
Matt Kunke, Junior Strategist Brian Rudick, Senior Strategist	Twitter Telegram Linkedin Twitter Telegram LinkedIn

#### **Required Disclosures**

\*Options volume is based on Deribit's volume in BTC/ETH/SOL and converted to \$ volume based on current prices. Market returns are based on price returns for the following ETFs: VOO, QQQ, EWU, EWG, EWJ, and EWH.

This material is provided by GSR (the "Firm") solely for informational purposes, is intended only for sophisticated, institutional investors and does not constitute an offer or commitment, a solicitation of an offer or commitment, or any advice or recommendation, to enter into or conclude any transaction (whether on the terms shown or otherwise), or to provide investment services in any state or country where such an offer or solicitation or provision would be illegal. The Firm is not and does not act as an advisor or fiduciary in providing this material.

This material is not a research report, and not subject to any of the independence and disclosure standards applicable to research reports prepared pursuant to FINRA or CFTC research rules. This material is not independent of the Firm's proprietary interests, which may conflict with the interests of any counterparty of the Firm. The Firm trades instruments discussed in this material for its own account, may trade contrary to the views expressed in this material, and may have positions in other related instruments.

Information contained herein is based on sources considered to be reliable, but is not guaranteed to be accurate or complete. Any opinions or estimates expressed herein reflect a judgment made by the author(s) as of the date of publication, and are subject to change without notice. Trading and investing in digital assets involves significant risks including price volatility and illiquidity and may not be suitable for all investors. The Firm is not liable whatsoever for any direct or consequential loss arising from the use of this material. Copyright of this material belongs to GSR. Neither this material nor any copy thereof may be taken, reproduced or redistributed, directly or indirectly, without prior written permission of GSR.

		Sources		
CoinGecko	Santiment	DefiPulse	WoldCoinIndex.com	Yahoo
CoinMarketCap	Deribit	TradingView	Investing.com	Google
		DefiLlama		